# NAVIGATOR XE

## 2017 CLASS A DIESEL

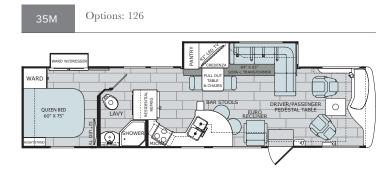
# NAVIGATOR XE'S Available Options TOP FEATURES • Cummins® ISB 6.7L Engine w/Exhaust Brake 300HP (33D) 340HP (35E, 35M, 36U) • OPT. 126 (36U) • 2500 MH Allison® Transmission, 2100MH (33D) OPT. 126 (36U)

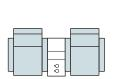
- 90-Gallon Fuel Tank
- Impressive Pass-Through Storage
- 84" Interior Height
- Hardwood Window Valace
- 12" x 24" Composite Plank Style Flooring
- Hardwood Cabinets, Doors, & Drawers
- Drop Down Queen Bed
- Central Vacuum System
- Residential Refrigerator
- Queen Bed Memory Foam Mattress
- Exterior Entertainment Center

## FLOORPLANS

33D Options: 126, 815







OPT. 194 THEATRE SEATING

SOFA W/INCLINERS





OPT. 157

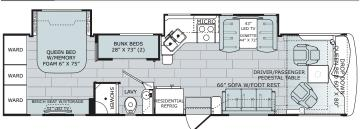
MONITORS

OPT. 815 66" FOLDAWAY SLEEPER

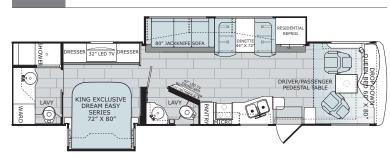
OPT. 830 FACING DINETTE



Options: 126, 157, 815



#### 36U Options: 126, 194, 830







# **NAVIGATOR XE**

### WOOD CHOICES





DÉCOR CHOICES



#### EXTERIOR CHOICES







#### CHASSIS

MODEL	33D	35E	35M	36U
Wheelbase (inches)	208"	242"	242"	252"
GWVR (lbs) <sup>1</sup>	26,000	28,000	28,000	29,500
Front GAWR (lbs) <sup>2</sup>	10,500	10,500	10,500	10,500
Rear GAWR (lbs) <sup>2</sup>	17,500	17,500	17,500	19,000
GCWR (lbs) <sup>3</sup>	30,000	33,000	33,000	33,000
Hitch Rating Weight $(tbs)^{\dagger}$	10,000	10,000	10,000	10,000
Tongue Weight (lbs)*	1,000	1,000	1,000	1,000
Fuel Capacity (gal)	90	90	90	90

Alternator: Delcom Remy 160 AMP

Torque: 660 lb.-ft. @ 1,600 RPM Horsepower: 300HP

ROADMASTER<sup>™</sup> 300HP - 33D Model: Freightliner® XCS Series

Engine: Cummins® ISL 6.7L Transmission: Allison® 2,100MH 6-Speed w/ Electronic Shifter

340HP - 35E, 35M, 36U

Model: Freightliner® XCM Series Alternator: Delcom Remy 160 AMP Torque: 7000 lb.-ft. @ 1,600 RPM Horsepower: 340HP Engine: Cummins<sup>®</sup> ISL 6.7L Transmission: Allison<sup>®</sup> 2,500MH 6-Speed w/ Electronic Shifter

#### DIMENSIONS AND CAPACITIES

MODEL	33D	35E	35M	36U		
Overall Length (inches) <sup>4</sup>	33' 11"	36' 9"	36' 9"	37' 7"		
Overall Height (suspension inflated)	11' 10"	11' 10"	11' 10"	11' 10"		
Overall Width (maximum) <sup>5,6</sup>	102"	102"	102"	102"		
Interior Height (maximum)	84"	84"	84"	84"		
Interior Width (maximum)	96"	96"	96"	96"		
Patio Awning Width	17'	17'	20'	17'		
Interior Storage (cu. ft.)	140	160	170	164		
Exterior Storage (cu. ft.)	133	161	161	140		
Fresh Water Holding Tank (gal)	77	77	77	77		
Grey Water Holding Tank (gal)	60	60	60	60		
Black Water Holding Tank (gal)	32	32	32	32		
Appliance Propane Tank $(gal) (WC)^7$	28.2	28.2	28.2	28.2		
Water Heater Tank (gal)	6	6	6	6		

HOLIDAY RAMBLER

This is living.

- 1. GVWR (Gross Vehicle Weight Rating) is the maximum permissible weight of this fully loaded motorhome. The GVWR is equal to or greater than the sum of the (UVW) unloaded vehicle weight plus the (OCCC) occupant cargo-carrying capacity\*.
- 2. GAWR (Gross Axle Weight Rating) is the maximum permissible loaded weight a specific axle is designed to carry
- GCWR (Gross Combined Weight Rating) is the value specified by the motorhome manufacturer as the maximum allowable loaded weight of this motorhome with its towed vehicle. Towing and braking capacities may be different. Refer to Holiday Rambler and chassis manufacturer's manuals for complete information.
- 4. Length measured from front bumper to rear bumper (excludes accessories).
- 5. Excludes safety equipment and awnings.

Addendums

- 6. Motorhomes feature a body width over 96" which will restrict your access to certain roads. Before purchasing, you should research any state and/or province road laws which may affect your usage.
- 7. Tank manufacturer's listed water capacity (WC). Actual propane capacity is 80% of water listing as required by the safety code.
- † The chassis manufacturer recommends the installation of a supplemental brake The chasis manuacture recommends the instantation of a supporterination control system to activate the brakes on the vehicle or trailer you are towing. Hitch receiver ratings expressed are maximum for the hitch receiver installed and may require the purchase of additional equipment that is dependent on the weight of the towed load. Consult with hitch receiver manufacturer for further information.
- \* UVW and OCCC are found on the label containing the federal certification tag in each RV.
- †† The Minimum Towable Load of this vehicle is the available weight capacity, up to GCWR, when the coach is fully loaded to maximum GVWR. However, if th coach is loaded to something less than maximum GVWR, that extra available if the weight capacity can be added to your Towable Load. For example, if your coach is loaded to 1000lbs less than maximum GVWR, your Towable Load increases accordingly. Do not exceed the hitch rating weight, GVWR or GCWR.

#### IMPORTANT-PLEASE READ

Product information, photography and illustrations included in this publication were as accurate as possible at the time of printing. For further product information and changes, please visit our website atwww.holidayrambler.com or contact your local Holiday Rambler dealer. Prices, materials, design and specifications are subject to change without notice. All weights, fuel, liquid apcontanton and amount of the approximate. Holiday Rambler has designed its capacities and dimensions are approximate. Holiday Rambler has designed its recreational vehicles to provide a variety of uses for customers. Each vehicle features optimal seating, sleeping, storage and fluid capacities. The user is responsible for selecting the proper combination of loads (i.e., occupants, equipment, fluids, cargo, etc.) to ensure that the vehicle's capacities are not exceeded.

#### CONTACT US

To locate a dealer near you, visit our website at www.holidavrambler.com or Call 1-877-252-4666. We can also be contacted at Holiday Rambler Customer Relations, P.O. Box 1007, Decatur, IN 46733.

\*\* All 2017 REV Recreation Group motorhomes include a limited oneyear/15,000-mile coach warranty and three-year/45,000-mile structural warranty, whichever occurs first, and is fully transferable for the first 12 months

©2016 REV Group Inc. Printed in USA. Inventory Control Number NAVXE17F1, 06/16. Model Year 2017, First Edition.