

















Cruise Lite Popular Features

MORE REASONS WHY PEOPLE CHOOSE CRUISE LITE

- 1. Extra Large Cabinet Doors with Glass Inserts
- Full Extension Ball Bearing Drawer Guides Allow You to Access
 The Whole Drawer and Provides Years of Trouble-Free Service.
 (Per Floorolan)
- 3. 5/8" Tongue and Groove Plywood Floor Decking, Much Stronger, More Durable and Longer Lasting than the Competitor's OSB.
- 4. Outside Camp Kitchen (Optional Per Model)
- 5. Colored LED Awning Light with Remote (Limited Time Option*)
- 6. Blue LED Undercarriage Lighting (Limited Time Option*)
- 7. LED Interior Lights (Limited Time Option*)
- 8. Over Slide LED Accent Lighting (Limited Time Option*)
- 9. Exterior Speakers Allow You to Enjoy Your Favorite Music While Relaxing Outside Your Coach.
- * See your dealer for more details about our Limited Time Options









Standard Features

- Center Entertainment Center
- Allows for Larger TV (some floorplans)
- NEW Mortise and Tenon
 Shaker Style Cabinet Doors
- NEW Radius "L" Kitchens (Some floorplans)
- NEW Larger Tables at U-Dinette
- NEW Shoe Nook at the end of the Main Bed IPO radius base
- NEW 2 80# Gas Struts under Main Bed
- NEW "Teddy Bear" Bunk
 Mattresses
- NEW Vanity Countertops same height as Kitchen
- · Aerodynamic Front Profile
- Taller Interior Heights
- · Beauflor® Linoleum Flooring
- Brushed Nickel Cabinet
 Hardware
- Extra Large Cabinets with Glass Inserts
- · Central Switch Center
- · High Definition Counter Tops
- · 13.5K A/C (non-ducted)
- · Diamond Plate Rock Guard
- · Digital TV Antenna w/ Booster
- · 2 Exterior Speakers
- 2-20# LP Bottles w/Hard Cover
- Microwave
- · Water Heater By-Pass
- · New One Piece Kitchen

- Backsplash
- Single Door Refrigerator
- · Ball Bearing Drawer Guides
- · 6 Gal. Gas DSI Water Heater
- Pass Thru Storage
- · Manual Awning
- Designer Bedspread for Main Bed
- · Cable/Satellite Hookups

Popular Options

- **NEW** Blue Ground Effect Lighting (Limited Time Option*)
- NEW Backup Camera Prep (Limited Time Option*)
- NEW Zamp Solar Prep (Limited Time Ontion*)
- Double Door Refer IPO Single Door
- Stabilizer Jacks
- · Range with Oven IPO Cook Ton
- Spare Tire & Carrier
- Ducted A/C
- Colored LED Awning Light with Remote
- (Limited Time Option*)
 Wood Blinds
- (Limited Time Option*)
- Recessed Stove with Glass Cover (Limited Time Option*)
- Outside Camp Kitchen
 (Optional Per Model)

Salem

Cruise Lite

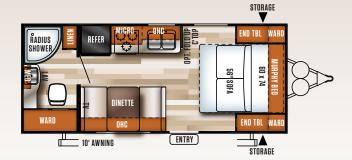
Floorplans, Weights & Measures

171RBXL

UNLOADED VEHICLE WEIGHT:

3798

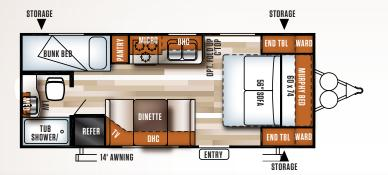




201BHXL

UNLOADED VEHICLE WEIGHT: 4195



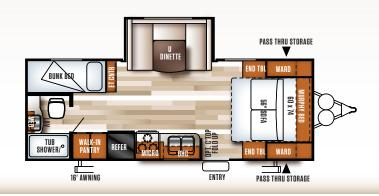


230BHXL

UNLOADED VEHICLE WEIGHT:

4903



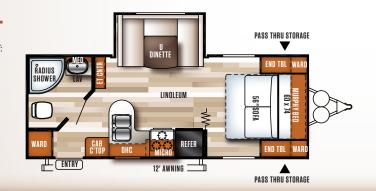


232RBXL

UNLOADED VEHICLE WEIGHT:

4734





241QBXL

UNLOADED VEHICLE WEIGHT:

4135





254RLXL

UNLOADED VEHICLE WEIGHT: **5597**





261BHXL

UNLOADED VEHICLE WEIGHT:

4314





263BHXL

UNLOADED VEHICLE WEIGHT:

5816





272RBXL

UNLOADED VEHICLE WEIGHT: **5863**





273QBXL

UNLOADED VEHICLE WEIGHT:

5937





282QBXL

UNLOADED VEHICLE WEIGHT:

6155





Floorplan Key

	171RB	201BH	230BH	232RB	241QB	254RL	261BH	263BH	272RB	273QB	282QB
HITCH WEIGHT (LBS.)	521	528	694	620	499	668	434	682	617	680	636
UNLOADED VEHICLE WEIGHT (LBS.)	3798	4195	4903	4734	4135	5597	4314	5816	5863	5937	6155
CARGO CARRYING CAPACITY (LBS.)	3685	3295	2753	2848	3326	2033	3082	1828	1716	1724	1443
EXTERIOR LENGTH	22'5"	23'7"	25'10"	24'7"	26'11"	31'3"	29'1"	31'5"	31'0"	33'3"	32'11"
EXTERIOR HEIGHT	10'1"	10'1"	10'4"	10'4"	10'1"	10'4"	10'1"	10'4"	10'4"	10'4"	10'4"
FRESH WATER CAPACITY (GAL.)	40	40	40	40	40	40	40	40	40	40	40
BLACK WATER CAPACITY (GAL.)	30	32	32	32	30	32	30	32	32	34	34
GREY WATER CAPACITY (GAL.)	30	32	40	43	40	32	28	64	32	32	66
AWNING SIZE (FT.)	16'	16'	16'	12'	14'	16'	12'	16'	16'	16'	16'

ОНС	Overhead Cabinet
WARD	Wardrobe
MICRO	Microwave
LAV	Bathroom Sink
MED	Medicine Cabinet

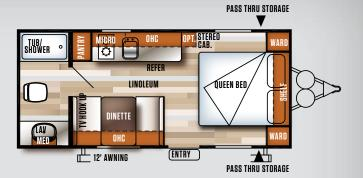




186**RB**

UNLOADED
VEHICLE WEIGHT:
3212



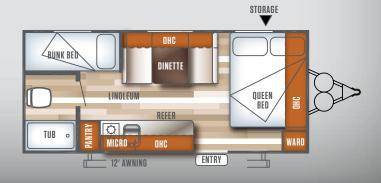


196BH

UNLOADED VEHICLE WEIGHT:

3304





	186RB	196BH
HITCH WEIGHT (LBS.)	546	403
UNLOADED VEHICLE WEIGHT (LBS.)	3212	3304
CARGO CARRYING CAPACITY (LBS.)	1715	1485
EXTERIOR LENGTH	22'	22'
EXTERIOR HEIGHT	10'4"	10'4"
FRESH WATER CAPACITY (GAL.)	28	28
BLACK WATER CAPACITY (GAL.)	25	25
GREY WATER CAPACITY (GAL.)	25	25
AWNING SIZE (FT.)	12'	12'

Floorplan Key

ОНС	Overhead Cabinet
WARD	Wardrobe
MICRO	Microwave





Learn More

Scan this barcode using
a QR Reader on your
smart phone to learn
more about Forest River.



Forest River, Inc. 55470 C.R. 1 Elkhart, IN 46515 | (574) 533-5934 www.forestriverinc.com/Salem | www.forestriveraccessories.com

2017

YOUR SALEM DEALER

Specification Definitions

GVWR (Gross Vehicle Weight Rating) - is the maximum permissible weight of the unit when fully loaded. It includes all weights, inclusive of all fluids, cargo, optional equipment and accessories. For safety and product performance do NOT exceed the GVWR

GAWR (Gross Axle Weight Rating) - is the maximum permissible weight. including cargo, fluids, optional equipment and accessories that can be safely supported by a combination of all axles.

UVW (Unloaded Vehicle Weight)* - is the typical weight of the unit as manufactured at the factory. It includes all weight at the unit's axle(s) and tongue or pin and LP Gas. The UVW does not include cargo. fresh potable water, additional optional equipment or dealer installed accessories.

*Estimated average based on standard build optional equipment.

CCC (Cargo Carrying Capacity)** - is the amount of weight available for fresh potable water, cargo, additional optional equipment and accessories. CCC is equal to GVWR minus UVW. Available CCC should accommodate fresh potable water (8.3 lbs per gallon), Before filling the fresh water tank, empty the black and gray tanks to provide for more cargo capacity.

** Estimated average based on standard build optional equipment

Each Forest River RV is weighed at the manufacturing facility prior to shipping. A label identifying the unloaded vehicle weight of the actual unit and the cargo carrying capacity is applied to every Forest River RV prior to leaving our facilities.

The load capacity of your unit is designated by weight, not by volume, so you cannot necessarily use all available space when loading your unit.

The Salem Line-Up



SALEM



SALEM CRUISE LITE



SALEM VILLA I VILLA ESTATE



SALEM HEMISPHERE



All information contained in this brochure is believed to be accurate at the time of publication. However, during the model year, it may be necessary to make revisions and Forest River, Inc., reserves the right to make all such changes without notice, including prices, colors, materials, equipment and specifications as well as the addition of new models and the discontinuance of models shown in this brochure. Therefore, please consult with your Forest River dealer and confirm the existence of any materials, design or specifications that are material to your purchase decision. Litho. U.S.A. FOR 1337 P/W: 2016.11.10

24/7 EMERGENCY ROADSIDE ASSISTANCE

For a worry-free ownership experience Forest River includes one

Coach-Net®

RV Technical & Roadside Assistance

year of Coach-Net RV Technical & Roadside
Assistance with each RV purchase. Whether
new to the RV lifestyle or an experienced RV enthusiast,
Forest River owners have 24/7 access to technical,
operational and emergency road service
coverage throughout the US & Canada.
Coach-Net's fast, dependable

service is just a phone call away.



Forest River, Inc. encourages our customers to purchase their Forest River products from a local dealership whenever possible for the following reasons:

- Forest River, Inc. dealers are independently owned and operated businesses so priority service and scheduling is at their discretion and is often provided to customers that purchased their unit at that dealership.
- Purchasing locally allows customers to establish meaningful relationships with a dealer, enhancing the RV experience through assistance with product questions, user tips or RV regulations for your state or country, and much more!
- 3) Canadian customers must meet requirements to bring an RV purchased out of the country to their home. These requirements may involve additional inspections and certifications, taxes and fees. Your local Canadian Dealer is a professional at meeting these requirements.
- 4) Scheduling timely warranty repairs and adjustments through a local dealership provides far greater flexibility and convenience to you, the customer!

It is the goal of Forest River, Inc. that all of our RV owners fully enjoy the RV experience and that customer satisfaction meets or exceeds their expectations!



PRE-DELIVERY INSPECTION FACILITY

20,000 square feet of quality assurance. The bare essentials for a premium product. This state-of-the-art facility gives immediate daily feedback to production for quality assurance in every unit built.