



## Viking 7' Wide Travel Trailers



Standard radial tires. (Deluxe Package shown with upgraded aluminum wheels)



Four standard heavy duty stabilizing jacks



Norco NXG chassis featuring E-Coat technology



13,500 BTU air conditioner



Standard power awning





Deluxe Package shown



3 Cu. ft. 2-way refrigerator and microwave



Congoleum residential grade Diamondflor with 100% adhesion combines beauty and durability



Screwed lumbercore cabinetry with hardwood mortise and tenon doors



Monitor panel



USB Charging port



Jensen AM/FM/Bluetooth stereo with app control includes Interior/Exterior speakers



For the budget minded camper, the Viking Saga offers unequalled affordability without compromising traditional Viking quality and looks.



Saga 17SBH bath with roomy tub and foot flush toilet



Saga 17SBH kitchen with 3 cu. ft. 110V refrigerator and loads of storage



Designed for the 5000# tow class the Viking 7'6" wide series is the perfect combination of features, quality and towability.

21FQ Kitchen







# Viking 7'6" Wide Tandem Axle Travel Trailers



Tandem axles enhance stability



Double 20 lb. LP tanks



Deep double bowl Stonecast sink with high neck faucet



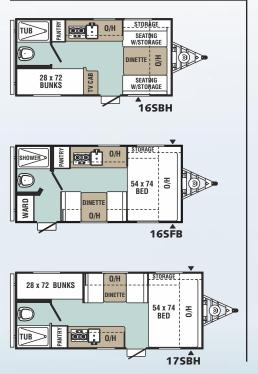
3 Burner range with Piezo ignitor

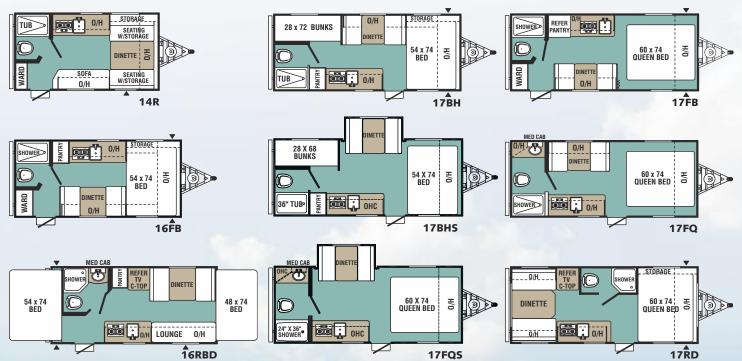


20,000 BTU Ducted furnace

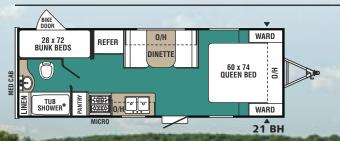
# VIKING 7' WIDE SAGA SERIES

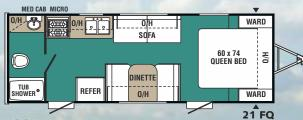
### **VIKING 7' WIDE TRAVEL TRAILERS**

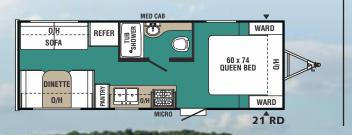




### VIKING 7'6" WIDE TANDEM AXLE TRAVEL TRAILERS







Saga Series

Travel Trailers

Tandem Axle Travel Trailers







## **Standard Features**

	Single Axle	Tandem Axle	Viking
CHASSIS	Viking	Viking	Saga
Norco NXG Chassis			
Single Dexter® E-Z Lube® Axle			
Dual Dexter® E-Z Lube® Axle			
Electric Brakes			
Radial Tires			
Spare Tire and Carrier			
Scissor Style Jacks with Pads (4)			
Scissor Style Jacks with Pads (2)			
Heavy Duty Tongue Jack			
Safety Chains			
Single 20# LP Tank			
Dual 20# LP Tanks			
EXTERIOR			
Diamond Plate Front and Rear Wall Protection			
Heavy Duty .030/.024 Mesa Exterior			
Aerodynamic Front Profile			
Tinted Safety Glass Windows			
Front Rockguard Window			
Radiused Entry and Baggage Doors			
Power Awning			
Exterior Speakers			
Grab Handle			
Alpha Superflex Roofing			
Walk On Roof			
Bathroom Skylight			
Power Bath Vent			
Manual Bath Vent			

	Single Axle Viking	Tandem Axle Viking	Viking Saga
Onmidirectional TV Antenna			
Cable/Satellite Hook-up			
Zamp Solar Port			
120 Volt GFI Exterior Recept			
Amber Patio Light			
Oversized Fresh Water Tank			
Oversized Gray Water Tank			
Oversized Black Water Tank			
INTERIOR			
100% Adhesion Residential Grade Linoleum			
Walnut Cabinetry			
Mortise and Tenon Residential Cabinet Doors			
Screwed Lumbercore Cabinet Fronts			
Residential Laminated Countertops			
Ultra Comfort 4" High Density Cushions			
12 Volt LED Interior Lights			
Stone Cast Sink			
High Neck Kitchen Faucet			
2 Burner High Output Range			
3 Burner High Output Range			
Powered Range Vent			
Microwave			
13,500 BTU Roof Air Conditioner			
5,000 BTU Air Conditioner			
20,000 BTU Furnace			
12 Volt On Demand Water Pump			
6 Gal. Gas Water Heater			

	Single Axle Viking	Tandem Axle Viking	Viking Saga
6 Gal. DSI Gas Water Heater			
3 Cu. Ft. Two Way Dometic Refrigerator			
6 Cu. Ft. Two Way Dometic Refrigerator			
3 Cu. Ft. 110 Volt Refrigerator			
Jensen AM/FM Bluetooth Stereo with App Control			
Monitor Panel			
Mini Blinds			
120 Volt Interior Outlets			
Interior Light Switches			
Popular Options	Single Axle Viking	Tandem Axle Viking	Viking Saga
Deluxe Package:			
– Aluminum Wheels			
– Lend A Hand Assist Handle			
– Exterior Shower			
– Pleated Night Shades			
– Tub Surround			
– Bath Door Mirror			
40 Watt Zamp Portable Solar Panel			
80 Watt Zamp Portable Solar Panel			
Bed End Fan Light (16RBD Only)			
2nd Bed End Fan Light (16RBD Only)			
"Jack It" Bike Rack			
Toylok Cargo Security System			
Spare Tire and Carrier			

## **Viking Specifications**

VIXING SPECIFICATIONS																
Model	el VIKING SAGAS					VIKING TRAVEL TRAILERS							TANDEM AXLE TRAVEL TRAILERS			
	16SBH	16SFB	17SBH	14R	16FB	16RBD	17BH	17BHS	17FQ	17FQS	17RD	17FB	21BH	21FQ	21RD	
Hitch Weight:	319 Lbs.	360 Lbs.	376 Lbs.	347 Lbs.	318 Lbs.	312 Lbs.	365 Lbs.	410 Lbs.	320 Lbs.	370 Lbs.	424 Lbs.	337 Lbs.	479 Lbs.	414 Lbs.	542 Lbs.	
U.V.W.:	2306 Lbs.	2442 Lbs.	2694 Lbs.	2509 Lbs.	2777 Lbs.	2806 Lbs.	2869 Lbs.	3217 Lbs.	2886 Lbs.	3277 Lbs.	2847 Lbs.	2920 Lbs.	4069 Lbs.	4074 Lbs.	3855 Lbs.	
GVWR:	3634 Lbs.	3675 Lbs.	3716 Lbs.	3662 Lbs.	3538 Lbs.	3627 Lbs.	3626 Lbs.	3725 Lbs.	3635 Lbs.	3685 Lbs.	3739 Lbs.	3652 Lbs.	7109 Lbs.	7044 Lbs.	7172 Lbs.	
Cargo Capacity:	1328 Lbs.	1233 Lbs.	1022 Lbs.	1153 Lbs.	1018 Lbs.	821 Lbs.	791 Lbs.	508 Lbs.	749 Lbs.	408 Lbs.	818 Lbs.	732 Lbs.	3057 Lbs.	2970 Lbs.	3317 Lbs.	
Exterior length (add 10 1/4" for Spare):	17'-5"	18'-4"	21'-4"	16'-4"	18'-4"	18'-4"	21'-4"	21'-4"	21'-4"	21'-4"	21'-4"	21'-4"	25'6"	25'6"	25'6"	
Exterior Width:	88"	88"	88"	88"	88"	88"	88"	88"	88"	88"	88"	88"	96"	96"	96"	
Exterior Height w/ A/C:	9'8"	9'8"	9'8"	9'8"	9'8"	9'8"	9'8"	9'8"	9'8"	9'8"	9'8"	9'8"	9'10"	9'10"	9'10"	
Interior Height:	76"	76"	76"	76"	76"	76"	76"	76"	76"	76"	76"	76"	76"	76"	76"	
Fresh Water Capacity: (Incl. W/H)	33 Gal.	33 Gal.	33 Gal.	33 Gal.	33 Gal.	33 Gal.	33 Gal.	33 Gal.	33 Gal.	33 Gal.	33 Gal.	33 Gal.	40 Gal.	40 Gal.	40 Gal.	
Grey Water Capacity:	25 Gal.	25 Gal.	25 Gal.	25 Gal.	25 Gal.	25 Gal.	25 Gal.	25 Gal.	25 Gal.	25 Gal.	25 Gal.	25 Gal.	31 Gal.	31 Gal.	31 Gal.	
Black Water Capacity:	25 Gal.	25 Gal.	25 Gal.	25 Gal.	25 Gal.	25 Gal.	25 Gal.	25 Gal.	25 Gal.	25 Gal.	25 Gal.	25 Gal.	31Gal.	31Gal.	31Gal.	
Tire Size (Radial):	14"	14"	14"	14"	14"	14"	14"	14"	14"	14"	14"	14"	14"	14"	14"	
Coupler Size:	2 5/16"	2 5/16"	2 5/16"	2 5/16"	2 5/16"	2 5/16"	2 5/16"	2 5/16"	2 5/16"	2 5/16"	2 5/16"	2 5/16"	2 5/16"	3 5/16"	4 5/16"	

# The Viking Deluxe Package

## Available on most Viking models (not available on Saga)













Aluminum wheels

Lend-a-hand assist handle

Pleated nightshades

ABS tub surround

Bath door mirror

Exterior shower



### **Interactive Mobile Manuals**

Download our Forest River mobile app or visit our dynamic online manual to enhance your ownership experience. These interactive options provide incredible ease and insight into use, maintenance and enjoyment of your Forest River product. Ranging from "How-To"

videos, pictures and illustrations of various components, systems and features, to fully searchable content and downloadable PDFs for individual component owner's manuals, answers are always just a click away. View the online manual at www.forestriverinc.com/ownersmanuals, or download our FREE app from the App Store or Google Play!

### **CUSTOMER SATISFACTION**



www.Forest River Buy Local.com



### Learn More

Scan this barcode using a QR Reader on your smart phone to learn more about Forest River.





#### PRE-DELIVERY INSPECTION FACILITY

20,000 square feet of quality assurance. The bare essentials for a premium product. This state-of-the-art facility gives immediate daily feedback to production for quality assurance in every unit built.

GVWR (Gross Vehicle Weight Rating) - is the maximum permissible weight of the unit when fully loaded. It includes all weights, inclusive of all fluids, cargo, optional equipment and accessories. For safety and product performance do NOT exceed the GVWR.

GAWR (Gross Axle Weight Rating) - is the maximum permissible weight, including cargo, fluids, optional equipment and accessories that can be safely supported by a combination of all axles.

UVW (Unloaded Vehicle Weight)\* - is the typical weight of the unit as manufactured at the factory. It includes all weight at the unit's ask(s) and tongue or pin and LP Gas. The UVW does not include cargo, fresh potable water, additional optional equipment or dealer installed accessories.

CCC (Cargo Carrying Capacity)\*\* - is the amount of weight available for fresh potable water, cargo, additional optional equipment and accessories. CCC is equal to GVWR minus UVW. Available CCC should accommodate fresh potable water (8.3 lbs. per gallon). Before filling the fresh water tank, empty the black and gray tanks to provide for more cargo capacity.

\*Estimated Average based on standard build optional equipment.

\*\*Estimated average based on standard build optional equipment.

Each Forest River RV is weighed at the manufacturing facility prior to shipping. A label identifying the unloaded vehicle weight of the actual unit and the cargo carrying capacity is applied to every Forest River RV prior to leaving our facilities. The load capacity of your unit is designated by weight, not by volume, so you cannot necessarily use all available space when loading your unit.

All information contained in this brochure is believed to be accurate at the time of publication. However, during the model year, it may be necessary to make revisions and Forest River, Inc., reserves the right to make all such changes without notice, including prices, colors, materials, equipment and specifications as well as the addition of new models and the discontinuance of models shown in this brochure. Therefore, please consult with your Forest River dealer and confirm the existence of any materials, design or specifications that are material to your purchase decision. @2016 Viking, a Division of Forest River, Inc., a Berkshire Hathaway company. All Rights Reserved. 3/17





### Viking RV

580 West Burr Oak Street ■ P.O. Box 549 Centreville, MI 49032 ■ 269-467-6321

To learn more about Viking RV and our products and see how Viking is making camping easier, visit www.vikingrv.com.

Your Viking RV Dealer