



31RLQ5

Wherever you travel, Puma's residential style makes you feel at home! This flush-floor slide out galley is shown with a decorative laminate backsplash, a 6 cu. ft. double door refrigerator/freezer and an extra large walk-in pantry with wire shelving. The island has a gooseneck faucet, an extra large 50/50 undermount sink with cover for extra prep space and bright, contemporary bell-shaped LED lighting. This durable, abrasion resistant surf(x)* 3D, one-piece seamless countertop provides a long-lasting "like new" appearance. Kick back, relax and enjoy the well equipped entertainment center, complete with a Soundbar, with FM/DVD/CD Bluetooth technology. Shown in Mink decor and Beauflor* tile flooring with these options: a 39" LED TV and privacy enhancing night shades.



31RLQ5

This convenient, entertainment friendly floorplan is loaded with "open concept" styling, including large panoramic windows and a booth dinette with contemporary fabric. The rack and pinion flush-floor slide out adds head room. LED lights illuminate plush furnishings throughout. Shown in Mink decor with Beauflor^{*} tile flooring and these options: a tri-fold sofa, plus theater seats with a flip-down drink tray.



This spacious bedroom features a queen bed with a designer bed spread, pillow shams, convenient night stands, large mirrored wardrobes and extra closet space. Washer/dryer prep is available as an option.

The 31RLQS bath features generous linen storage, a residential style vanity with an extra large sink and a medicine cabinet. The large 30" x 48" ABS shower has a seat, a glass door and a skylight.







255RKS

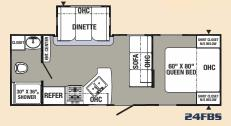
Now you're cooking with plenty of counter space and built-in spice rack. Large picture windows let in plenty of fresh air and natural light. The flush-floor slide has a large radiused booth dinette and 14" deep overhead cabinets with glass doors. Toffee decor with Vagabond cabinetry, and Beauflor plank flooring with a 7-year cold crack warranty shown.

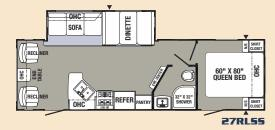
255RKS

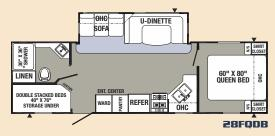
This well-planned living space is loaded with plenty of clever storage features, including handy key hooks and compartments. A centrally located control panel operates the slides, awning, interior lights, porch lights and the water pump/heater. It also monitors the battery and tank capacities. Shoes and pet dishes can be stowed under the residential style entertainment center. The mirrored hallway wardrobe, closet, shelves and drawers provide plenty of storage for an extended stay. Designer valances are shown with optional night shades. The plush sofa has bolsters for added comfort, plus a flip-down drink tray. Under sofa storage comes in handy for large items.

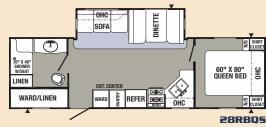


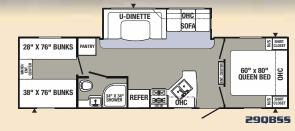


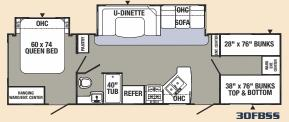


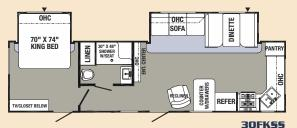


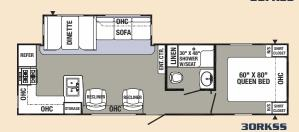


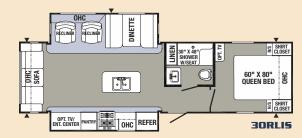


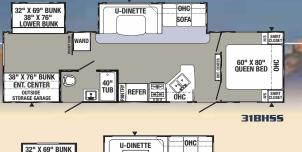


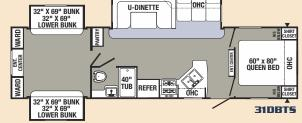


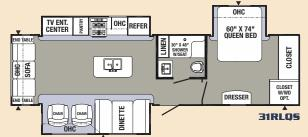


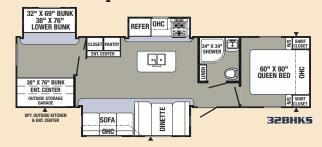




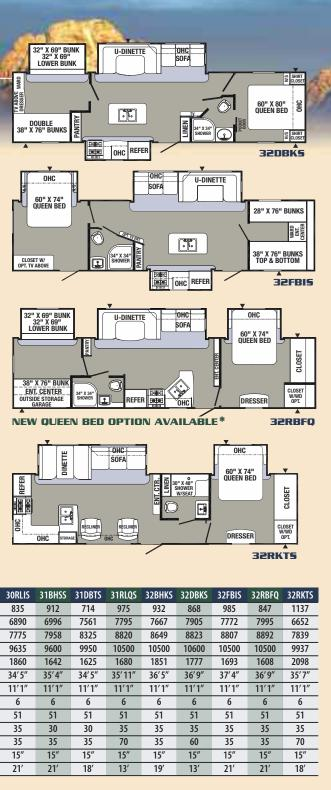








Puma Travel Trailers	24FBS	27RLSS	28FQDB	28RBQS	29QBSS	30FBSS	30FKSS	30RKSS
Hitch Weight	570	756	664	680	740	1209	1228	837
Axle Weight	4780	5409	5668	5982	6116	6896	6714	6167
UVW	5388	6203	6370	6712	6906	8155	7992	7054
GVWR	6800	7756	8000	8400	8500	9950	9950	8800
CCC (Cargo Capacity)	1412	1553	1630	1688	1594	1795	1958	1746
Exterior Length	27′4″	31′5″	33'0"	31'11"	33′11″	34′7″	34′9″	33'10"
Exterior Height w/AC	10′ 5″	11′1″	11′1″	11′1″	11′1″	11′1″	11′1″	11′1″
Water Heater Cap. (gal)	6	6	6	6	6	6	6	6
Fresh Water Cap. (gal)	51	51	51	51	51	51	51	51
Black Water Cap. (gal)	35	35	30	35	35	35	35	35
Grey Water Cap. (gal)	35	35	70	70	35	60	70	70
Tire Size (in)	14″	15″	15″	15″	15″	15″	15″	15″
Awning Size (ft)	16′	21′	21′	18′	19′	19′	20′	16′
Please refer to back cover for chart definitions.								

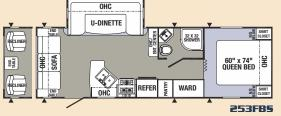


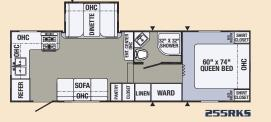
Travel Trailer & Fifth Wheel Options

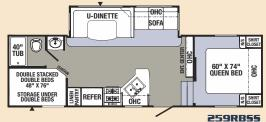


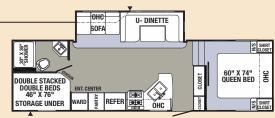
Fifth Wheels



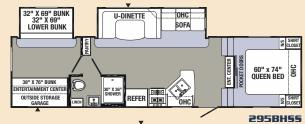


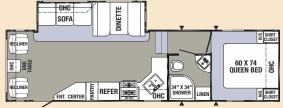






286RB55





297RL55

Puma Fifth Wheels	253FBS	255RKS	259RBSS	286RBSS	295BHSS	297RLSS
Hitch Weight	1128	1102	1322	1452	1358	1398
Axle Weight	5757	5614	5940	5935	7336	6212
UVW	6800	6766	7312	7437	8744	7660
GVWR	8800	8800	9350	9400	10750	9650
CCC (Cargo Capacity)	2000	2034	2038	1963	2006	1990
Exterior Length	27′ 4″	27′9″	29′2″	30′ 0″	33'8"	31'8″
Exterior Height w/AC	12′2″	12′2″	12′4″	12′4″	12′4″	12′4″
Water Heater Cap. (gal)	6	6	6	6	6	6
Fresh Water Cap. (gal)	51	51	51	51	51	51
Black Water Cap. (gal)	35	35	35	30	35	30
Grey Water Cap. (gal)	70	70	65	65	30	70
Tire Size (in)	15″	15″	15″	15″	15″	15″
Awning Size (ft)	17	18′	19′	14′	18′	20′

Fifth wheel weights include standard 13.5 BTU roof air, double door refrigerator, awning and an optional oven. Please refer to back cover

for chart

definitions.



38DBS

Your Destination awaits you! 38DBS is shown in Slate decor with Vagabond cabinetry, Beauflor^{*} tile flooring and these options: a butcher block freestanding table with contemporary chairs, a tri-fold sofa, night shades, and a 39" LED TV.

You're at home wherever you roam!

Experience the perfect vacation home. Puma Destination Trailers offer comfortable living, with eight spacious flush-floor slide out floorplans. These residential style interiors offer large windows for plenty of natural light, in-floor ducted heat, and a choice of two private bedrooms and den or bunkroom options. The large master bedroom has a California king sized bed, wardrobes and plenty of drawer storage. These fully equipped trailers include overhead storage with glass doors. The well equipped galley includes a 24" four burner residential range with a pull-out broiler pan, a 16 cu. ft. refrigerator with an ice maker, exceptional counter space, and a gooseneck faucet with a pull-out sprayer.





This comfortable bedroom has a designer bedspread and pillow shams, mirrored wardrobes, plus a closet and handy electronic hook-ups.

The sturdy friction hinge entry door has a window for natural light. A Serta mattress upgrade and washer/dryer prep are available options.

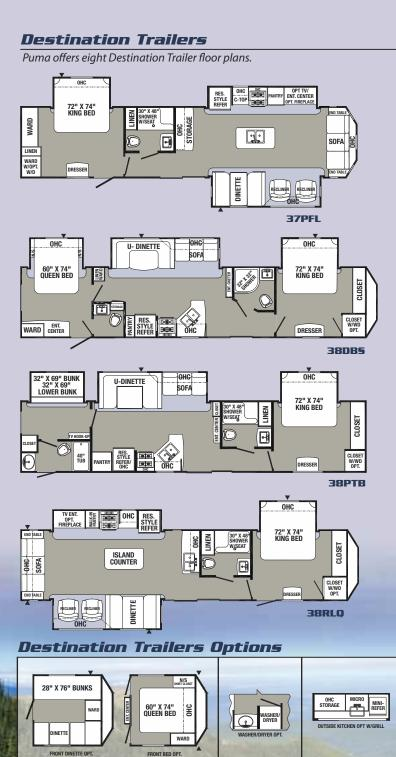
38DBS has a well-planned L-shaped galley with a large pantry with built-in shelves. The patio sliding door has a convenient safety grab handle and vertical blinds.







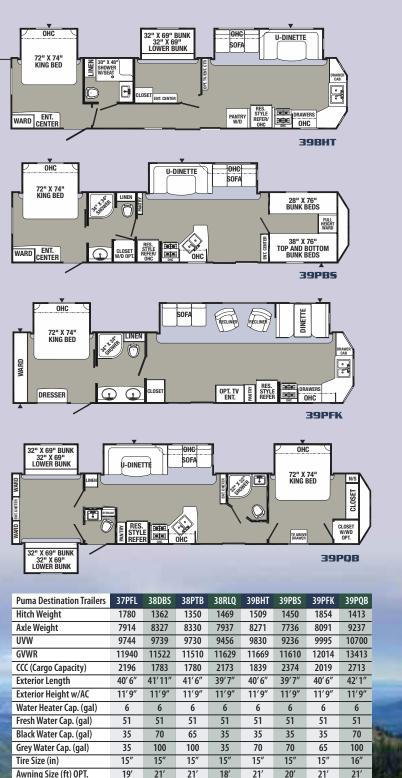




39PFK

39PB5

39PB5, 39PQB



9

Please refer to back cover for chart definitions.







Fifth Wheel Toy Haulers

Experience the ultimate in convenience on your off-road adventures. Take your gear, toys and friends and head out for the time of your life, complete with everything you need to play hard all day, and rest easy all night!

384FQ5

Let the good times roll! All Puma Unleashed Toy Haulers come loaded with amenities designed to maximize the fun! A 3-burner cooktop with a recessed glass stove cover, a decorative backsplash, overhead cabinets with glass doors, ceiling ducted air conditioning for improved air flow and a 32" LED TV are standard features. This upgraded Premier Package model includes Espresso raised panel cabinet and refrigerator doors, a pull-out gooseneck faucet, a Living Stone solid surface countertop and stainless steel appliances. Mink decor shown.



This plush L-trifold sofa with storage underneath, converts to an additional sleeping area, has a removable pedestal table and is standard on 359THKS, (optional on 373QSI and 384FQS). Abundant overhead storage and night shades are included in the Advantage Package.





The 384FQS has a large 12' 6" cargo area with standard flood lighting for enhanced safety and a zip screen for added privacy. Heavy-duty 5000 lb./D-ring tie-downs are anchored into an 8" steel plate and welded to the frame for secure travel. The cargo area has diamond plate on the walls and industrial black TPO flooring, plus dovetail ramps for easy access. Choose the cargo configuration that fits your style. Select from optional double electric trac beds (shown), a single trac bed, or the HappiJac dinette. Extend the fun with an optional cargo patio deck!



GVWR

CCC (Cargo Cap.)

Exterior Length

Exterior Height w/AC

Water Heater Cap. (gal)

Fresh Water Cap. (gal)

Black Water Cap. (gal)

Grey Water Cap. (gal)

Tire Size (in)

Awning Size (ft)

13560

4000

37'0"

12'0"

6

100

30

35

16″

19'

13947

4000

36'8"

13'2"

6

100

30

35

16″

21'

13924

4290

37'11"

13'2"

6

100

35

65

16″

19′

14123

3542

39'2"

13'2"

6

100

35

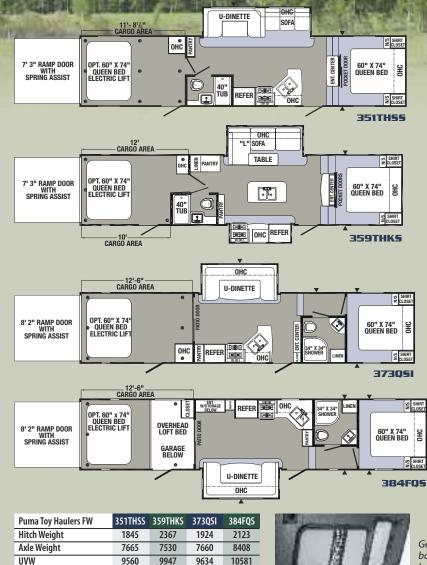
35

16″

21′

Fifth Wheel Toy Haulers

Puma offers four Fifth Wheel Toy Hauler floor plans.



Generator box (Toy haulers)

Toy Hauler Option

	TABLE		
1 "L"	SOFA		
	OHC		
384606 373061			



A

and the second

Construction - Longer Lasting • Better Built

N

Н

Micro Kitchen Option



This convenient micro kitchen option keeps you where the action is. It includes a slide out induction cooktop, 1.6 cu. ft. refrigerator, removable sink with a retractable spray port and hose. It even has a skillet and pan! (Available on select models.)

D

M

С

- A_ Rubber Roof (12 year warranty)
- **B**_ Rugged, Powder Coated Steel I-Beam Frame
- **C**_ Sturdy .024 and .030 Gauge Aluminum Skin
- **D** Exterior Amber Lens Patio Light
- E. Exterior Hitch Light for Night-Time Hook Up
- F. 51 Gallon Fresh Water Tank
- G. Bold Exterior Graphics
 - H. Residential Grade Carpet with Pad on Slide Outs

- Color Band Metal Enhances Exterior Looks
- J Sidewall Studding Spaced 16" Apart
- K. Longitudinal Floor Studding Spaced 12" Apart
- L. 5/8" One Piece Floor Decking

MIMA

- M. Beauflor[®] Linoleum Flooring with a Seven Year Cold Crack Warranty
- N R 7 Fiberglass Insulation Cut and Glued Between Sidewall Studs
- 1/2" Crowned Truss Roof Rafters

P. Steel Crossmembers for Added Support

Е

- **Q** Floor Ducted Heat
- R- Insulated Wrapped Ducted Air Conditioning Runs
- **5.** 3/8" Roof Decking
- T- Puma Next Generation[™] Enclosed and Heated Water Tank
- L. Radius Exterior Doors

Features



Convenient exterior storage keeps favorite gear handy (Available on select models)



tenon cabinet doors

FM/CD/DVD/Bluetooth stereo with sound bar and subwoofer



Reliable rack and pinion flush floor slide system



Smooth, finished edge underbed storage protects delicate items.





King Jack TV antenna for powerful signal strength



Real wood, framed mortise and Seamless countertop with 50/50 undermount sink and cover adds prep space

Back-up camera ready



Recessed glass range cover



Electric awning with LED strip light (Opt. Destination trailers)



Kitchen drawer glides

Shirt wardrobes with night stands, 60" x 80" queen bed and designer bedspread (Available on select models)



All compartment doors are silicone sealed



Prewired for solar charging power supply system for extended stays



Under sofa storage



Bright, energy efficient LED interior lighting



Convenience center panel controls slides, awning, interior and porch lights, water pump/ heater; shows battery/tank capacities



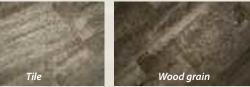
6 Cu. ft. double door refrigerator/freezer





30" x 48" ABS shower with seat and glass shower doors (Available on select models)





Beauflor[®] linoleum flooring has a 7 year cold crack warranty.

Options





Optional wall hugger reclining theater seating

11 Cu. ft. double door

Optional aluminum wheels with Super Lube axles and ABS molded fender skirts



Optional night shades



Optional 30 gallon fuel station refrigerator/freezer with inverter (Toy haulers)



Optional outdoor kitchen includes a 3.2 cu. ft. refrigerator, microwave and a standard grill, (not shown). (Available on select models)









Puma Travel Trailer and Fifth Wheel Standard Features and Options

Value Shopper Package (Required) Electric Awning with LED Strip Light (Opt. Destination)

- Pre-wired for Solar System
- LED Lighting
- 13,500 BTU Ducted Air Conditioner
- 6 Cu. Ft. Dometic[®] Double-door Refrigerator
- 16.2 Cu. Ft. Residential Refrigerator (Destination)
- Beauflor[®] Linoleum with 7 Year Cold Crack Warranty
- Bedspread with Pillow Shams
- Bedroom TV Hook-up
- TV Antenna with Booster and Cable Hook-up Mini Blinds
- ABS Tub Surround
- Bluetooth FM/CD/DVD Sound Bar with Internal Subwoofer
- Glass Range Cover (N/A Destination)
- 50/50 Undermount Acrylic Kitchen Sink
- with Cover(s)
- Patio Door (Destination) ■ 32" LED TV (Toy haulers)
- **Optional Packages**

Advantage Package

- Microwave
- Enclosed Underbelly
- Outside Speakers
- 6 Gal. Gas/Electric Water Heater
- Outside Shower
- Night Shades
- Spare Tire

Electric Power Package - 4 Electric Stabilizer Jacks (TT)

- 2 Electric Stabilizer Jacks (FW)
- 3,500 Lb. Electric Tongue Jack (TT) - 2 Power Front Jacks (FW)

Residential Package

- (30FKSS)
 - Residential Style 16.2 Cu. Ft. Refrigerator - Patio Door (Standard on Destination Trailers)
 - Free-Standing Range

Puma Premier Edition Package

- Grab Bar
- Colored Fiberglass Front Cap - 8 Cu. Ft. Refrigerator
- Night Shades
- Espresso Color Raised Cabinet Doors with Refrigerator Insert
- Pull-down Faucet
- Stainless Steel Appliances: Oven, Range Hood, Microwave
- Upgraded Serta® Mattress
- Solid Surface Countertops
- Aluminum Rims
- Black Tank Flush
- Enclosed Underbelly
- 6 Gal. Gas/Electric Water Heater
- 32" LED TV

PUMA

- Outside Shower

by Palomino

- Outdoor Speakers
- Spare Tire
- 30 lb. Gas Bottles and Cover

*Available on select models

Standard Features Exterior Radius Entry Doors Powder Coated Frames Super Lube Axles Tinted Safety Glass Clamp Ring Windows Double Entry Doors (Where Applicable) Pass-Thru Storage (Where Applicable) Power Awning Colored Front Fiberglass Cap with Diamond Plate (FW)

- Upgraded Colored Metal Rubber Roof - 12 Year Manufacturer's Warranty
- 9" Three-Tier Steps
- Rain Gutters with Large Drop Spouts
- Automotive Style Fender Skirts
- Radius Baggage Doors
- Darco Wrapped Underbelly
- One-piece, 24' Sheet, 5/8" Floor Decking (25 Year Manufacturer's Limited Warranty)
- 2" x 3" Flush Joists on 12" Centers
- Pass-Thru Exterior Baggage Compartments
- (Where Applicable) ■ 2-20 lb. Gas Bottles
- 6 Gal. DSI Hot Water Heater
- Rack and Pinion Electric Slide System with
- Manual Override (Standard on all Slide-Out Models)
- Clamp Ring Luggage Doors
- Large Front Pass Thru Baggage Door (TT Only)

Interior

- 80" Interior Height
- Floor Ducted Heat
- 30,000 BTU Furnace
- 14" Deep Overhead Cabinets in Super-Slide Models
- Decorative Kitchen Splashboard

Additional Options Kitchen Ball Bearing Drawer Guides ■ 11 Cu. ft. Stainless Steel Residential Spice Rack (Kitchen) Refrigerator with Inverter Divided Silverware Drawer Espresso Cabinets New High Rise Tea Pot Handle Kitchen Faucet

Solid Surface Countertops Suburban 3-Burner, High Output Range

■ 17" Oven

Microwave

■ Night Shades

■ 32" LED TV

39" | FD TV

PUMA Den*

Bath Skylights

■ Tri-fold Sofa*

■ Theater Seating*

Stacked Bunk Option

Washer/Drver Prep*

■ Washer/Dryer*

Extra Roof Vent

Second A/C Prep

■ 50 Amp Service

Upgraded Serta[®] Mattress

■ 15,000 BTU Ducted A/C

2 Stabilizer Jacks (FW)

4 Stabilizer Jacks (TT)

Aluminum Wheels

Enclosed Underbelly

Folding Grab Handle Outside Kitchen Outside Grill Outside Shower Spare Tire and Carrier

Bike Rack/Carrier* *Available on select models.

Roof Ladder

Heated Tanks

Power Front Jacks (FW Only)

■ 30 Lb. Gas Bottles and Cover (TT)

■ Create-a-Breeze[™] Fan (Exchange)

■ 6 Gal. Gas/Electric DSI Hot Water Heater

Front Fiberglass Cap with LED Lights (TT)

■ Water Heater By-Pass (Forced Option)

■ Stainless Steel Appliances: Oven,

Range Hood, Microwave

Fireplace with Textured Tile

■ Free Standing Dinette*

- Glass Range Cover
- Built-in Knife Rack
- LED Lights
- Upgrade Window Treatment
- 55 Amp Converter with Battery Charger
- Bluetooth FM/CD/DVD Sound Bar with
- Internal Subwoofer ■ Jack Knife Sofa with Pull-down Center Drink
- Tray Storage Underneath Push-back Recliner(s)*
- Wood Medicine Cabinet with Mirrored Door
- Power Vent in Bath
- Glass Shower Door*
- 12V Shower LED Light
- 60" x 80" Oueen Beds (TT Most models)
- Evergreen High Density Foam Mattress
- Bedroom Carpet (FW)
- Upgraded Soft Teddy Bear Bunk Mats
- Shirt Closet in Front Bedrooms
- Nightstands in Front Bedrooms

Radius Dinette Seat Bases

Safety Features

CO₂ Detector

■ LP Leak Detector

Fire Extinguisher

Smoke Detector

- Four Interior Decors
- Coat Hooks in Entry Way (Most models)
- Satin Nickel Hardware, Light and Bath Fixtures

Designer Window Treatments (Living Room)

New Larger Countertops (Most Models)

Overhead Cabinets in Super Slide Room* ■ Upgraded Carpet (16 oz. with Pad)

Decor Choices



Puma Destination Trailers

Value Shopper Package (Reauired)

- 6 Gal. Gas/Electric DSI Hot Water Heater
- TV Antenna with Booster and Cable Hook-Up
- Designer Window Treatments
- Overhead Cabinets in Super Slide Room
- Push-back Recliner(s)
- Bluetooth FM/CD/DVD Sound Bar with Internal Subwoofer
- Bedroom TV Hook-Up
- Bedroom Roof Vent
- Upgraded Serta[®] Mattress
- King Bedspread
- Tub Surround
- Glass Shower Door*
- 24" Free Standing Range with Broiler
- Tinted Safety Glass
- Upgraded Colored Metal
- Sink Cover
- New Larger Countertops
- 35,000 BTU Furnace

Destination Options

- Espresso Cabinets
 Solid Surface Countertops
 12 Gal. Gas/Electric DSI Water Heater
 Water Heater By-Pass
 Microwave
- 32" LED TV
- 32" LED TV
- Bath Skylight

Night Shades Freestanding Dinette ■ Bar Stools (2 per Floorplan)* Tri-fold Sofa Theater Seating* ■ 50 Amp Service ■ Washer/Drver Prep with 50 Amp Service Stackable Washer/Drver Includes Prep ■ Create-A-Breeze[™] Fan (Exchange) ■ 12 V Ceiling Fan in Living Room ■ 12 V Ceiling Fan in Bedroom ■ 30" Entry Door IPO of Sliding Patio Door ■ 15,000 BTU Ducted Air Conditioning Second A/C Prep Outside Grill Outside Shower 2 Exterior Speakers Electric Awning with LED Strip Light 4 Stabilizer Jacks Roof Ladder 30 Lb. Gas Bottles and Cover Heated Tanks Outside Kitchen Folding Grab Handle Carbon Monoxide Detector ■ Fireplace with Textured Tile* *Available on select models.



Puma UNLEASHED Fifth Wheel Toy Haulers

- Value Shopper Package (Required)
- Heavy Duty I-Beam Frames with Super Lube Axles
- 1/4" x 8" Tie Down Reinforcement Plates for Secure Cargo Tie Downs
- Beaver Tail Rear Floor for Easy Loading
- Diamond Plate
- Flood Lights
- Electric Awning with LED Strip Light
- Upgraded Colored Metal
- Colored Front Fiberglass Cap with Diamond Plate
- 2" x 2" Wood Framed Sidewalls on 16" Centers
- 2" x 3" Floor Joist on 10" Centers
- R-7 Insulation Floor, Walls, and Ceiling for Comfort
- One Piece 5/8" Floor Decking with a 25 Year Limited Warranty
- 3/8" Walkable Roof Decking Over 4-1/2" Crowned Roof Rafters
- One Piece Rubber Roof with 12 Year Warranty
- Insulated Duct For Air Conditioning in Ceiling
- Floor Ducted Heat
- 55 Amp Converter Standard
- 7' 3" Rear Ramp Door, (8' 2" on 373 QSI, 384 FQS)
- Front Baggage Compartment
- Front Exterior Baggage Compartment

Mounting Inside or Outside (Most Models) Overhead Cabinets in Super Slide Room Prewired for Satellite TV Antenna with Booster and Cable Hook-Up Dometic[®] Double Door Refrigerator 13,500 BTU Ducted Air Conditioning Tinted Safety Glass Bedspread Tub Surround ■ Glass Shower Door* Toy Hauler Options Espresso Cabinets Solid Surface Countertops Stainless Steel Appliances ■ 6 Gal. Gas/Elec. DSI Hot Water Heater ■ Water Heater By-Pass Oven Microwave Fireplace with Textured Tile ■ Single Electric Track Queen Bed Double Electric Track Oueen Bed Upgraded Serta® Mattress Happi Jack Electric Sofas Tri-fold Sofa Bath Skylight ■ Night Shades Carbon Monoxide Detector

■ 32" LED TV with Movable Bracket for Easy



■ Create-A-Breeze[™] Fan ■ 39" LED TV (IPO 32") Where Available ■ 11 Cu. Ft. Residential Refrigerator with Inverter ■ Washer/Drver Prep* Washer/Drver ■ 50 Amp Service 2 Exterior Speakers Extra Roof Vent ■ 15,000 BTU Ducted Air Conditioning Second A/C Prep 2 Stabilizer Jacks Power Front Jacks (Fifth Wheels Only) Roof Ladder Outside Shower Outside Grill 5.5 KW Gas Onan Generator 4.0 KW Gas Onan Generator (30 Amp) ■ 30 Gal. Fuel Pump Station ■ 30 Lb. Gas Bottles and Cover Zip Screen ■ Hide-a-Screen Hitch Cover Mission Aluminum Modified Rim Heated Tanks Wash Down Kit Spare Tire and Carrier Folding Grab Handle Enclosed Underbelly Power Package *Available on select models.

Standard Features and Options

Travel Trailers • Fifth Wheels • Destination Trailers • Toy Haulers



1000

Get ready to roam! Puma has a wide variety of models and floorplans to fit your lifestyle.





Puma by Palomino, a Division of Forest River, Inc. 2551 Century Drive Goshen, IN 46528 www.palominorv.com

> Find us on Facebook

right at your fingertips.

Puma Owner "Digital Kit" App Now you can have your Owner's Manual with you wherever you are. Download our FREE App from the App Store or Google Play and you'll have the information

All information contained in this brochure is believed to be accurate at the time of publication. However, during the model year, it may be necessary to make revisions and Forest River, Inc., reserves the right to make all such changes without notice, including prices, colors, materials, equipment and specifications as well as the addition of new models and the discontinuance of models shown in this brochure. Therefore, please consult with your Forest River dealer and confirm the existence of any materials, design or specifications that are material to your purchase decision. ©2016 Puma by Palomino a Division of Forest River, Inc., a Berkshire Hathaway company. All Rights Reserved.1/17



PRE-DELIVERY INSPECTION FACILITY 20,000 square feet of quality assurance. The bare essentials for a premium product. This state-of-the-art facility gives immediate daily feedback to production for quality assurance in every unit built.

CUSTOMER SATISFACTION



www.ForestRiverBuvLocal.com

GVWR (Gross Vehicle Weight Rating) - is the maximum permissible weight of the unit when fully loaded. It includes all weights, inclusive of all fluids, cargo, optional equipment and accessories. For safety and product performance do NOT exceed the GVWR.

GAWR (Gross Axle Weight Rating) - is the maximum permissible weight, including cargo, fluids, optional equipment and accessories that can be safely supported by a combination of all axles.

UVW (Unloaded Vehicle Weight)* - is the typical weight of the unit as manufactured at the factory. It includes all weight at the unit's axle(s) and tongue or pin and LP Gas. The UVW does not include cargo, fresh potable water, additional optional equipment or dealer installed accessories.

CCC (Cargo Carrying Capacity)** - is the amount of weight available for fresh potable water, cargo, additional optional equipment and accessories. CCC is equal to GVWR minus UVW. Available CCC should accommodate fresh potable water (8.3 lbs. per gallon). Before filling the fresh water tank, empty the black and gray tanks to provide for more cargo capacity.

*Estimated average based on standard build optional equipment.

**Estimated average based on standard build optional equipment.

Each Forest River RV is weighed at the manufacturing facility prior to shipping. A label identifying the unloaded vehicle weight of the actual unit and the cargo carrying capacity is applied to every Forest River RV prior to leaving our facilities. The load capacity of your unit is designated by weight, not by volume, so you cannot necessarily use all available space when loading your unit.







Your PL/MA Dealer