



PLAY HARD - REST EASY

After a rugged day out with the toys, Boost is a well appointed retreat. Get cookin' with gas on the recessed three burner cooktop complete with a glass cover, plus a convection microwave. There's plenty of cabinet storage and an 8 cu. ft. gas/electric refrigerator.



Great looking LED accent lights



This three recliner sofa is optional in place of the U-dinette, available on 29QBS, 31QB and 36DSX13.



Boost has the capacity to carry a muscular four-seat ATV, with mega garage lengths from 12'6" to 16'. Choose the standard tri-color metal exterior with upgraded wheels or, step up to the high-gloss fiberglass exterior, available on all floorplans!



Play hard. Get dirty. Boost's neo-angle shower is big on capacity.



Boost fifth wheels come with spacious king beds.

STANDARDS & OPTIONS

INTERIOR STANDARDS

- 6 Gallon Gas/Electric DSI Water Heater
- USB Charging Station
- Bluetooth Dual Zone AM/FM/CD/DVD Player
- 8 Cu. Ft. Gas/Electric Refrigerator
- 35,000 BTU Forced Air Ducted Furnace
- Ducted Air Conditioning
- Wardrobe Cabinets in Bedroom
- Porcelain Foot Flush Toilet
- Plywood Decking
- Full Height Ceiling
- Real Wood Doors and Drawers
- Free Standing Dinette Table
- Full Extension Kitchen Drawers (2)
- Deep Single Bowl Kitchen Sink
- Brushed Nickel Hardware
- Skylight Over Bath

EXTERIOR STANDARDS

- 13,500 BTU Air Conditioner
- 102" Wide Body Construction
- Radius Main Entry Door
- Enclosed Tanks
- Seamless EPDM Rubber Roof
- Powder Coated I-Beam Chassis
- Marine Grade External Speakers
- Self Adjusting Brakes
- Radial Tires

REV PACKAGE

- Decorative Vinyl Flooring
- LED Low Profile Lighting Throughout
- LED Lighted Accents
- Convection Microwave
- Drop-In 3 Burner Cook Top with Glass Cover
- Wood Blinds (Living area)
- 12V Battery Disconnect
- 2500# Tie Down Straps
- High Rise Pull-out Kitchen Faucet
- Bathroom Fantastic Vent Fan
- 30 Amp Service (TT)
- 50 Amp Service (FW)

TRAVEL TRAILERS

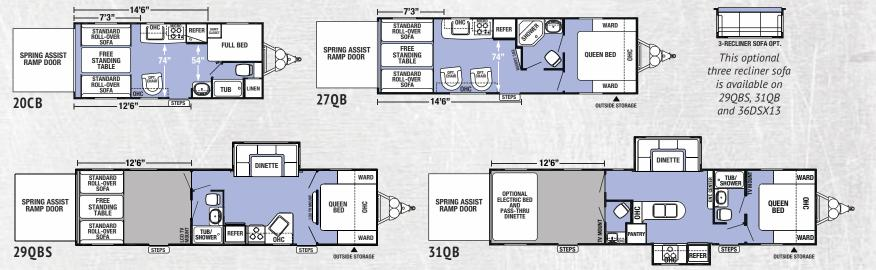


- Oversized Swing Arm Grab
- Handle On Entry Door
- LED Lighting
- LED Ramp Light
- 30 Gallon Fuel Station
- External Fuel Cell with 12V Pump
- Adjustable Powered Awning with LED Lighting
- Generator Prep
- External Shower with Hot & Cold Water
- Solar Prep & Wiring
- Satellite Prep & Wiring
- Rear Back Up Camera Prep
- Outdoor Grill Quick Connect
- Outdoor TV Bracket & Hook Ups
- Power Tongue Jack (TT)
- Spare Tire

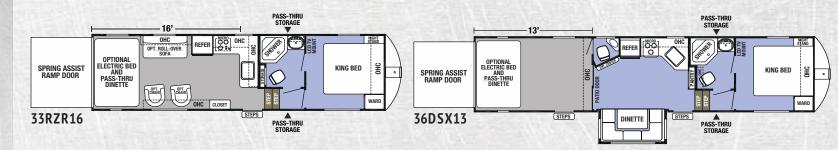
POPULAR OPTIONS



- 4.0 Onan Generator (TT)
- 4.0 Onan Generator (TT) ■ 5.5 Onan Generator (FW)
- Gas/Oil Resistant Industrial TPO
- Flooring In Cargo Area
- Large LED TV
- Euro Chair
- Happi-jac Bed Lift System
- Ramp Door Patio System
 Removable Rear Room
- Edge Carpet
 Screen Wall/Tent Wall
- Screen wall/ lent wall
 12V Heated Holding Tanks
- Glass Neo Angle Shower
- Enclosure (27QB only) High Gloss Fiberglass Sidewalls
- 15K Air Conditioner
- Screen Wall/Tent Wall
- Electric Bed with Max Clearance Pass-thru Dinette
- 100 Gal. Fresh Water
- Sofa Slide IPO Dinette
- (29QBS, 31QB, 36DSX13)



FIFTH WHEELS



BOOST	TRAVEL TRAILERS				FIFTH WHEELS	
Model	20CB	27QB	29 <u>0</u> BS	31QB	33RZR16	36DSX13
Dry Hitch Weight	853-lbs.	1082-lbs.	1257-lbs.	1465-lbs.	1951-lbs.	2333-lbs.
Unloaded Vehicle Weight	4955-lbs.	6385-lbs.	8100-lbs.	9320-lbs.	8558-lbs.	10046-lbs.
Cargo Carrying Capacity	2898-lbs.	3600-lbs.	3317-lbs.	4145-lbs.	4999-lbs.	4287-lbs.
Exterior Length	25'-0"	31'-0"	36'-10"	39'-3"	33'-2"	38'-8"
Exterior Height w/ AC	12'-5"	12'-5"	12'-5"	12'-5"	13'-5"	13'-5"
Exterior Width	102"	102"	102"	102"	102"	102"
Garage Length	14'-6"	14'-6"	12'-6"	12'-6"	16'	13'
Grey Capacity	38-Gal.	38-Gal.	38-Gal.	38-Gal.	38-Gal.	38-Gal.
Black Capacity	38-Gal.	38-Gal.	38-Gal.	76-Gal.	38-Gal.	76-Gal.
Fresh Capacity	50-Gal.	50-Gal.	50-Gal.	50-Gal.	100-Gal.	100-Gal.
Awning	15'	15'	15'	15'	15'	21'

GVWR (Gross Vehicle Weight Rating) - is the maximum permissible weight of the unit when fully loaded. It includes all weights, inclusive of all fluids, cargo, optional equipment and accessories. For safety and product performance do NOT exceed the GVWR. GAWR (Gross Axle Weight Rating) - is the maximum permissible weight, including cargo, fluids, optional equipment and accessories that can be safely supported by a combination of all axles. UWW (Unloaded Vehicle Weight)* - is the typical weight of the unit as manufactured at the factory, It includes all weight at the unit's axle(s) and tongue or pin and LP Gas. The UVW does not include cargo, fresh potable water, additional optional equipment or dealer installed acressories.


CEC (Cargo Carrying Capacity)** - is the amount of weight available for fresh potable water, cargo, additional optional equipment and accessories. CCC is equal to GWR minus UWL Available CCC should accommodate fresh potable water (8.3 lbs.per gallon). Before filling the fresh water tank, empty the black and gray tanks to provide for more cargo capacity. *Estimated Average based on standard build optional equipment.

Estimated average based on standard bolic optional equipment. Each Forest River RV is weighed at the manufacturing facility prior to shipping. A label identifying the unloaded vehicle weight of the actual unit and the cargo carrying capacity is applied to every Forest River RV prior to leaving our facilities.

The load capacity of your unit is designated by weight, not by volume, so you cannot necessarily use all available space when loading your unit.



PRE-DELIVERY INSPECTION FACILITY 20,000 square feet of quality assurance. The bare essentials for a premium product. This state-of-the-art facility gives immediate daily feedback to production for quality assurance in every unit built.







A Berkshire Hathaway company.

CUSTOMER SATISFACTION



www.ForestRiverBuyLocal.com

YOUR XLR BOOST DEALER

102" WIDE BODY EVERY BOOST FITS A 4 SEAT SIDE-BY-SIDE

BOOST HAS YOU COVERED

Pack up and take your show on the road! With Boost's mega garage capacity, you have a secure place to wrench on your quad, catch some Z's or, kick back and hang with friends.

XLR BOOST BY FOREST RIVER

2421 Century Drive Goshen, IN 46528 E-mail: XLRinfo@forestriverinc.com Phone: 574-642-0438 www.forestriverinc.com/XLR www.forestriveraccessories.com #XLRtoyhaulers



All information contained in this brochure is believed to be accurate at the time of publication. However, during the model year, it may be necessary to make revisions and Forest River, Inc., reserves the right to make all such changes without notice, including prices, colors, materials, equipment and specifications as well as the addition of new models and the discontinuance of models shown in this brochure. Therefore, please consult with your Forest River dealer and confirm the existence of any materials, design or specifications that are material to your purchase decision. ©2016 Boost by XLR, a Division of Forest River, Inc., a Berkshire Hathaway company. All Rights Reserved. 1/17

