

### THE INTELLIGENT FIFTH WHEEL . . . . . . THE INTELLIGENT CHOICE

# SANIBELL by PRIME TIME Mfg.











# INTELLIGENT.

**» in-tel-li-gent**, adj. smart; clever; sensible or rational; showing or resulting from an ability to think and understand things clearly and logically.

Prime Time Manufacturing is proud to offer Sanibel — a luxury fifth wheel built to stand unequivocally on its own with a level of intelligence that far exceeds the status quo. From its well-designed, spacious interior, to its modern amenities and extra creature comforts, the Sanibel is your home away from home. The interior is crafted around comfort, sight, and convenience.

Modern cabinetry, residential appointments, and rich textures create a sophisticated space of warmth and elegance. Fabrics are specially treated to provide the softest touch and breathability for comfort in heat or cold. Every element of Sanibel will create a personal connection with the user that focuses on enjoyment and satisfaction.











The Intelligent Kitchen is symbolic of the genius behind Sanibel's inspiration. Work spaces and storage areas have been carefully designed and positioned for instinctive reach and use. Premium components have been selected for long term durability. An advanced appliance package will indulge your residential desires while brilliant cabinet doors and drawers made from Artisan Cherry Wood will welcome you with handsome looks. The Intelligent Kitchen, like each and every detail of the Sanibel, has been examined and questioned to ultimately provide a single result — the highest level of owner satisfaction.




### The Intelligent Bedroom!

The expansive interior of the Sanibel was astutely designed to adapt its volume to your needs. A quick examination under the king size bed will expose a massive storage area that is up to 300% larger. Shoe storage in the wardrobe, six large vanity drawers, and multiple overhead cabinets are additional examples of intelligent space utilization. However, the creation of space was also a priority with Sanibel. That's why you will find extra "convenience inches" in the bed slide and large "hidden" drawers recessed into the front wall. Our designers even added radius corners to the I-Rest Mattress® to assist in traffic flow.

# CONSTRUCTION. Intelligent Construction

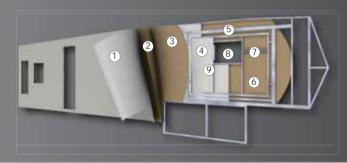
**Roof Construction (R-52)\*** 

- 1. Dual Attic Vents
- 2. Heavy Duty TPO Roof with 12 Year Warranty
- 3. Walk-on Roof with 3/8" Decking
- 4. Radiant Shield Technology (R-38)
- 5. Two Layers of Fiberglass Insulation (R-14)
- 6. 5" Snow Load Approved Rafters on 16" Centers
- 7. 1/8" Plywood
- 8. Stain Resistant Vinyl Ceiling





Intelligently designed and placed, two Attic Vents are installed on your roof helping to eliminate condensation and moisture.



### **Sidewall Construction (R-14)**

- » 1. "Dura Gloss" Gel Coated Fiberglass
- » 2. First Layer of 1/8" Plywood
- » 3. Second Layer of 1/8" Plywood
- » 4. Hi Density EPS Foam
- » 5. Heavy Gauge Aluminum Framing
- » 6. Interior Layer of 1/8" Plywood Decor Board
- » 7. Strategically Placed Sheet Metal Backing Strips
- » 8. Aluminum Framed Window, Door, and Baggage Cut-Outs
- » 9. Radius Corner Blocks

### Floor Construction (R-52)\*

- 1.12" I Beam Powder Coated Frame
- 2. Enclosed Underbelly
- 3. Floor Vapor and Moisture Barrier Wrap
- 4. Radiant Shield Technology (R-38)
- **5.** 1/8" Plywood
- 6. 3" Heavy Gauge Aluminum Floor Joists
- 7. 3" Hi-Density EPS Foam (R-14)
- 8. 1/8" Plywood
- 9. 5/8" One-Piece Floor Decking
- 10. Residential Grade Carpet Pad
- **11.** Deep Pile Residential Grade Carpeting
- **12.** Enclosed and Heated Galley Water Lines
- 13. In-Floor Straight Line Heat Ducting
- \* R-Values calculated at 80° Ambient Temperature

### **ETERNABOND®** Construction

Sanibel is built with Prime Time's ETERNABOND® Construction Technology. Every wall, floor and slide-out roof is made up of welded aluminum framework that is then laminated together in order to build a stronger, longer lasting Recreational Vehicle!



# HEATING & COOLING.

### Intelligent Thermal Package

- Tested at -13 Degrees
- Heated, Enclosed Water Lines
- Enclosed Underbelly
- · Heated Holding Tanks
- 12 Volt Holding Tank Heat Pads
- Radiant Shield Technology Wrapped Holding Tanks (R-38)
- Double Layer of Fiberglass Insulation In Roof (R-14)
- Radiant Shield Technology In Roof (R-38)
- 3" Hi-Density EPS Foam in Main Floor (R-14)

- Radiant Shield Technology Under Main Floor (R-38)
- Insulated Slide Room Floors (R-38)
- Insulated Bath and Bed Deck Floors (R-38)
- Directly Heated Pass Thru Storage
- · Directly Heated Universal Docking Center
- Dual Zone "Quiet Cool" Air Conditioners
- Dual Attic Vents
- 40,000 BTU Furnace






Sanibel extends intelligent design to all parts of the fifth wheel including how the holding tanks are heated. Each tank is equipped with oversized 1 12 Volt heating pads for direct heat application. Every tank is then wrapped with 2 Radiant Shield Technology (R-38) to help spread the heat over the tank surface while protecting it from cold exterior temperatures. This intelligent design ensures that ALL of your holding tanks are adequately protected while also ensuring that ALL of the heat from your furnace stays INSIDE your Sanibel to maximize your comfort. Unlike forced air applications, customers also appreciate that you can activate the heat pads during transit for additional protection.



# SUSPENSION. Intelligent Suspension



- 1. 16" Aluminum Wheels
- 2. Upgraded Radial Tires
- 3. "E-Z LUBE" Axle Hubs
- 4. Heavy Duty 8-Lug Hub Face
- 5. "E-Z FLEX" Rubberized Suspension
- 6. 12 Point "Wet" Bolt Assembly
- 7. Heavy Duty Brass Bushing Assembly
- 8. Heavy Duty 1/2" Shackle Plates
- 9. Heavy Duty Gas Shocks (4)
- 10. Heavy Duty 7,000 lb. Axles





## NEW.

Sanibel's design team is constantly looking for ways to improve upon the success of North America's favorite luxury fifth wheel. The all-new Sanibel 3790 and 3791 with residential refrigerator are perfect examples of these efforts. This innovative floorplan utilizes every available inch of the interior to maximize comfort, livability, and storage. You might find yourself thinking, "this is the best floorplan I've ever seen!"





SPECIFICATIONS	3290	3291	3590	3591	3650	3651	3750	3751	3790	3791	3800	3801	3850	3851	3900	3901
LENGTH	38′ 4″	38′ 4″	42′ 2″	42′ 2″	41′ 6″	41′ 6″	43′ 5″	43′ 5″	42′ 2″	42′ 2″	42′ 2″	42′ 2″	42′ 0″	42′ 0″	41′ 10″	41′ 10″
HEIGHT	13′ 4″	13′ 4″	13′ 4″	13′ 4″	13′ 4″	13′ 4″	13′ 4″	13′ 4″	13′ 4″	13′ 4″	13′ 4″	13′ 4″	13′ 4″	13′ 4″	13′ 4″	13′ 4″
HITCH WEIGHT	2,362 lb.	2,362 lb.	2,673 lb.	2,673 lb.	2,708 lb.	2,708 lb.	2,365 lb.	2,365 lb.	2,681 lb.	2,681 lb.	2,570 lb.	2,570 lb.	TBD	TBD	2,694 lb.	2,694 lb.
UNLOADED VEHICLE WEIGHT (UVW)	12,640 lb.	12,640 lb.	13,259 lb.	13,259 lb.	13,662 lb.	13,662 lb.	13,626 lb.	13,626 lb.	13,347 lb.	13,347 lb.	13,924 lb.	13,924 lb.	TBD	TBD	13,776 lb.	13,776 lb.
CARGO CARRYING CAPACITY (CCC)	3,142 lb.	3,142 lb.	3,194 lb.	3,194 lb.	2,826 lb.	2,826 lb.	2,419 lb.	2,419 lb.	2,729 lb.	2,729 lb.	2,466 lb.	2,466 lb.	TBD	TBD	2,598 lb.	2,598 lb.

UVW (Unloaded Vehicle Weight)\* is the typical weight of the unit as manufactured at the factory. It includes all weight at the unit's axle(s) and tongue or pin and LP Gas. The UVW does not include cargo, fresh potable water, additional optional equipment or dealer installed accessories. \*Estimated Average based on standard build optional equipment.

CCC (Cargo Carrying Capacity)\*\* is the amount of weight available for fresh potable water, cargo, additional optional equipment and accessories. CCC is equal to GVWR minus UVW. Available CCC should accommodate fresh potable water (8.3 lbs per gallon). Before filling the fresh water tank, empty the black and gray tanks to provide for more cargo capacity. \*\* Estimated average based on standard build optional equipment.

See back page for additional specification definitions.



#### **SANIBEL - FEATURES**



Forest River's Optional 2 Year Warranty Included At No Charge!



Stylish Brushed Steel Pendant Kitchen Lights



Exterior Entertainment Center (TV not included).



The Pass-Thru Storage Is Extra Large and Heated.



Stainless Steel Sink Sprayer and Faucet.



Dual "Quiet Cool" Air Conditioners.



Hydraulic Front Landing Gear Are Fast And Powerful



Customers love the Level Up Auto Leveling System.



30" Residential OTR Microwave Expands Your Cooking Options.



Back-Lit Electric Fireplace



Tall windows in dinette area.



Universal Docking Center Offers Amazing Convenience.



Cooler, energy efficient LED interior & exterior lights throughout.



Always feel comfortable with the R-52 Extreme Thermal Package.\*



High quality, heavy duty Dexter Axles with five-year warranty.



Extended Season Comfort Starts With A 40,000 BTU Furnace.

#### **ADVANTAGE PACKAGE\*\***

- ETERNABOND Construction:
- 2" Laminated Aluminum Framed Sidewalls
- 3" Laminated Aluminum Framed Main Floor
- 5/8" One-Piece Floor Decking
- Laminated Aluminum Framed Slide Room Walls and Roofs
- Welded Construction
- 100% Glue Coverage on All Laminated Parts
- EGS Backers in Walls and Floors
- · The Intelligent Thermal Package:\*
- Tested at -13 Degrees
- Heated, Enclosed Water Lines in Sub-Floor
- Enclosed Underbelly
- Heated Holding Tanks
- 12 Volt Holding Tank Heat Pads
- Radiant Shield Technology Wrapped Holding Tanks (R-38)\*
- Double Layer of Fiberglass Insulation in Roof (R-14)
- Radiant Shield Technology In Roof (R-38)\*
- 3" Hi-Density EPS Foam In Main Floor (R-14)
- Radiant Shield Technology Under Main Floor (R-38)\*
- Insulated Slide Room Floors (R-38)\*
- Insulated Bath and Bed Deck Floors (R-38)\*
- Heated Pass Thru Storage
- Heated Universal Docking Center
- "DURA GLOSS" Fiberglass Sidewalls
- 15,000 BTU Premium Air Conditioner
- "Quiet Cool" Vented Return Air Ducting System
- 2nd A/C In Bedroom "Quiet Cool" with Dual Zone Temperature Sensors
- 50 AMP (110) Power
- Frameless Windows
- Solar Prep
- The Intelligent Suspension:
- "E-Z FLEX" Rubberized Suspension
- Heavy Duty Shock Absorbers
- 16" Aluminum Wheels
- 8 Lug Wheels
- Upgraded Radial Tires
- 12 Point Greasable "Wet" Bolts
- Long Lasting Brass Bushings
- Long Lasting 1/2" Shackle Plates
- 7,000 Pound Axles
- "E-Z LUBE" Greasable Axle Hubs

#### **Exterior Entertainment Center That Includes:**

- Swing Arm TV Bracket
- Exterior AM/FM/CD Stereo With Speakers
- Coax TV Connection
- 110 V Electrical Outlet

- Universal Docking Center That Includes:
- Outside Shower Flex Hose
- Black Tank Flush
- EZ Winterization Valve And Connection
- Easy Access Low Point Drains
- Low Point Drain Shut-Offs
- City Water Connection
- Battery Disconnect
- Separate Cable And Satellite Connection
- Holding Tank Gate Valve Pull Handles
- Light
- Ducted Heat
- No Mess Drain Tube
- Electric Awning with LED Lights
- Slam Latch Baggage Doors with "Dura Gloss" Finish
- Rear Back-Up Lights
- Artisan Cherry Hardwood Cabinet Doors
- Artisan Cherry Hardwood Drawers
- 12' SBS Refrigerator
- 20' CU. FT. Residential Refrigerator (Residential Models Only)
- 30" OTR Microwave
- Flush Mount Glass Stove Top
- Solid Surface Kitchen Countertop
- Solid Surface Flush Mount Sink Covers
- 50" | FD TV
- Residential Hide-A-Bed Sofa
- Residential Recliners (Where Applicable)
- · Residential Sound Bar
- LED Bedroom TV
- King Size Luxury I-Rest Mattress (Most Models)

#### CONSTRUCTION

- 5" Truss Rafters, 16" On Center
- 3/8" Walk-On Roof Decking
- One-Piece TPO Roof with 12 Year Warranty
- Powder Coated I-Beam Frames
- Oversized Pass Thru Storage with Drop Frame Design
- Pass Thru Luggage Tie Downs
- "SUPER TURN" Aerodynamic Fiberglass Front Cap
- Upgraded Oetiker Clamp Ring Water Line Fittings

#### UTILITIES

- 6-Point Hydraulic Leveling System
- "SOLID STANCE" Front Jack Legs
- "SOLID STANCE" Oversized Landing Pads
- Convenient Hydraulic Selector Valves
- 40.000 BTU Furnace
- Digital Thermostat
- 10 Gallon Quick Recovery Water Heater
- Direct Spark Ignition On Water Heater
- Water Heater By-Pass
- · Hi-Capacity Water Pump
- Detachable Power Cord

- Large 12 Volt Converter
- Washer/Dryer Prep
- Dual 30# LP Bottles
- CO Detector
- LP Detector
- Smoke Detector
- Fire Extinguisher
- Magnetic Baggage Door Catches
- 30" Wide Radius Entrance Door
- Folding Entry Door Grab Handle
- Hitch Cover
- Digital Ready TV Antenna with Booster
- Dual Vented Attic
- Rear Back-Up Lights
- DOT Approved Deep Tint Safety Glass
- Easy Access Fresh Water Drain Valve
- Extra Large PVC Sewer Hose Storage
- Extended Drip Spouts

#### INTERIOR STANDARDS

- Baltic Birch Residential Drawer Boxes
- The Intelligent Kitchen:
- High Arch Kitchen Faucet with Sprayer
- Stainless Steel Kitchen Sink
- 13 Gallon Trash Can (Most Models)
- Pots-N-Pans Drawer
- Full Extension Drawer Guides
- Large Easy-To-Pull Cabinet Pull Handles
- Roller Shades In Living Area
- Dinette With Leaf And Storage Drawer
- (4) Dinette Chairs With Hidden Storage
- "Atrium" Dinette Windows
- Decorative "Space Saving" Atrium Window
- Laptop/Cell Phone Charging Station at Dinette
- "Shaker Style" Passage Doors
- Hidden Hinges

#### INTELLIGENT LIGHTING

- "Stay Cool" Adjustable LED Reading Lights
   Above Sofa
- "Stay Cool" Adjustable LED Reading Lights
   Above Recliners
- "Stay Cool" Adjustable LED Reading Lights
   Above Red
- "Stay Cool" LED Vanity Light In Bath
- Flush Mount LED Ceiling Lights
- Easy-To-Reach Welcome Home Lighting
- Safety Step Lights With Illuminated Switch

#### **BATHROOM STANDARDS**

- King Size Showers
- Deluxe "Skyview" Skylight with 6'8" of Headroom
- "STOR MOR" Shower Caddy
- Dual Lever Bath Faucet
- Linen Cabinet
- 12V Power Vent Fan In Bath
- Hi-Rise Porcelain Toilet
- Heated Bathroom

#### INTELLIGENT BEDROOM

- 30" Deep Bedroom Slide Room (Most Models)
- Massive Under-Bed Storage
- Walk In Closet with Easy Access Light Switch
- Shoe Storage in Closet
- Extra Wide Vanity with Six Large Storage Drawers
- Four Hidden Drawers in Front Cap
- Decorative Bedroom Pillows
- Stackable Washer/Dryer Prep
- Solid Cherry Sliding Wardrobe Doors
- Easy-To-Use Wardrobe Door Travel Locks
- Glass Bedroom Entrance DoorCell Phone Charging Station

#### TANK CAPACITY

- ANK CAPACITI
- FRESH WATER: 64 Gallons • GREY WATER: 90 Gallons
- BLACK WATER: 50 Gallons

#### OPTIONS

- OF HONS
- Roto-Flex Pin BoxDual Pane Windows
- Slide Out Awnings
- Generator Prep
- Generator Install Onan 5.5KW
  G-Rated Tires

\*R-Values Calculated at 80° Ambient Temperature
\*\*Mandatory 1/1/2016



### **DSI QUALITY CIRCLE AWARD**

Prime Time Manufacturing is proud to be recognized as an industry leader in value, reliability, and overall quality by the Recreational Vehicle Dealers Association. This was accomplished by committing ourselves to "A Higher Standard" in design, construction, testing, and customer service. Check us out — we know you'll be impressed!



















**Executive Quality Audits** 




Rain Bay









www.primetimerv.com

PO Box 330 • 55470 CR 1 • Elkhart, IN 46515

#### **FROG™** the Forest **River Owners' Group!**



#### **CUSTOMER SATISFACTION**



24/7 EMERGENCY ROADSIDE ASSISTANCE nership experience Forest River includes one year of Coach-Net RV Technical & Roadside . Assistance with each RV purchase. Whether new to the RV lifestyle or an experienced RV enthusiast, Forest River owners have 24/7 access to technical operational and emergency road service coverage throughout the US & Canada. Coach-Net's fast, dependable service is just a phone

www.ForestRiverBuyLocal.com

#### ADDITIONAL SPECIFICATIONS:

GVWR (Gross Vehicle Weight Rating) - is the maximum permissible weight of the unit when fully loaded. It includes all weights, inclusive of all fluids, cargo, optional equipment and accessories. For safety and product performance do NOT exceed the GVWR.

GAWR (Gross Axle Weight Rating) is the maximum permissible weight, including cargo, fluids, optional equipment and accessories that can be safely supported by a combination of all axles.

Each Forest River RV is weighed at the manufacturing facility prior to shipping. A label identifying the unloaded vehicle weight of the actual unit and the cargo carrying capacity is applied to every Forest River RV prior to leaving our facilities. The load capacity of your unit is designated by weight, not by volume, so you cannot necessarily use all available space when loading your unit.



#### PRE-DELIVERY INSPECTION FACILITY

20,000 square feet of quality assurance. The bare essentials for a premium product. This state-of-the-art facility gives immediate daily feedback to production for quality assurance in every unit built.

All information contained in this brochure is believed to be accurate at the time of publication. However, during the model year, it may be necessary to make revisions and Forest River, Inc., reserves the right to make all such changes without notice, including prices, colors, materials, equipment and specifications as well as the addition of new models and the discontinuance of models shown in this brochure. Therefore, please consult with your Forest River, Inc., dealer and confirm the existence of any materials, design or specifications that are material to your purchase decision.

©2016 Prime Time Manufacturing, a Division Of Forest River, Inc., a Berkshire Hathaway Company. All Rights Reserved.



