








Capture the Memories.









Wildwood doesn't skimp on windows, drawers, solid interior doors, cabinets or other features. We are committed to manufacturing quality built products.

- 1 One or two recliners are standard equipment on all one bedroom (non-bunk) units.
- 2 This attractive shower is included on all one bedroom (non-bunk) units.
- 3 "Double Deep" kitchen overhead cabinets provide a kitchen with the best storage space in the business.
- 4 Extra storage in loft units keeps things organized and roomy.


- 5 LED lighting is a popular standard feature that reduces energy usage and heat output.
- 6 Recent redesigns have brought more space into the bedroom at the foot of the full walkaround bed. Our customers love it!





































### POPULAR FEATURES



- A. Beauflor® Plank Wood Linoleum
- B. New Accent Glass on Cabinets
- C. Weather-Proof Exterior Speakers
- D. Whirlpool 1.6 cuft oversized microwave
- E. Lazy-Boy® Hide-A-Bed Sofa
- F. Patio Door

- G. 5/8" Tongue and Groove Floor Decking
- H. New Single Piece Seamless Backsplash in Kitchen
- I. New Stainless Steel High Rise Faucet with Sprayer (Limited Program Option)
- J. Living Room Ceiling Fan

- K. Recessed Stove With Glass Stove Cover (Optional in DLX only)
- L. Porcelain Foot Flush Toilet

























- M. Free Standing Dinette
- Serta® Dreamscape Mattress
- 8' Flat Ceilings
- Comfort FlexBed Frame

- Q. Single basin stainless steel farmers style sink
- R. 4-Burner Free-standing Range with 20' x 20" Oven Door
- S. Fantastic™ Fan

- 20 Gallon Electric Water Heater
- Shaw Stain Resistant Carpet Electric Fireplace (Most Lodge Models)



1 Radius triple entry steps

WILDWOOD

- 2 102" exterior width for increased living space (96" on DLX Models)
- 3 Tinted safety glass windows
- 4 Standard patio door (3 window door on some models)

- 5 15" radial tires (16" with opt. fiberglass exterior)
- **6** 12" powder coated I-beam
- **7** 5/8" tongue and groove plywood flooring
- 8 Shaw® stain resistant Carpet with padding

- 9 Radius fender skirt
- 10 2" wall studs 16" on center
- 11 15K BTU A/C (13.5K on DLX)
- 12 Seamless one-piece roof (12 yr. warranty)
- **13** 3/8" roof decking (full walk-on roof)

- **14** R-7 fiberglass insulation throughout
- 15 Dual 30# bottle cover w/ easy access
- **16** 5" truss roof rafters 16" on center

- 17 0.24 aluminum siding (fiberglass opt.)
- **18** 84" interior height DLX (96" interior height Lodge)









- A LED interior lighting (Opt.)
- **B** 2" Wood blinds (Opt. on Lodge only)
- © Colored LED awning light with Remote (Opt.)
- **D** Ceiling fan in bedroom (NA 4092BFL & 4102BFK)



### Standards & Options



#### **COMFORT & CONVENIENCE**

84" interior height with cathedral ceilings

Black framed tinted safety glass windows

Powered self supporting slide rooms

Pleated night shades

Triple sealed slide outs

Water heater by-pass

16-gallon per hour quick recovery DSI gas/electric

water heater

Ducted Dometic® 13,500 BTU central air

conditioner w/ quick cool feature

In-floor ducted heat w/ 35K BTU furnace

Stain resistant carpet with padding

Flush-floor hydraulic slide rooms with manual override (most

models)

Systems monitor panel

6' 2" tall slide rooms

Ultra lube axles

Solid wood drawer fronts with ball bearing

drawer guides

2 outside speakers

Beauflor® flooring

#### KITCHEN

Extra large overhead cabinets

Raised panel overhead cabinet doors

16 cu. ft. residential refrigerator

12-volt power range hood w/ light

Whirlpool 1.6 cu ft oversized microwave

New, one piece designer backsplash

Stainless single basin residential style kitchen sink

Built in knife holder behind stove

(some models)

Thermoform countertops throughout

3 burner Piezo ignition range oven

High rise spring faucet at kitchen sink

Kitchen waste basket

Pantry with shelves

#### LIVING ROOM

**NEW** Bluetooth radio with DVD and Remote

Lazy-Boy® recliners (per floorplan)

Lazy-Boy® Hide-a-bed sofa

Cathedral ceiling w/ ceiling fan

Surround sound w/ TV hook-up

Digital TV antenna w/ booster

Cable and satellite ready

Extra large picture window at dinette

Extra large dinette for more comfortable dining and sleeping

Decorative lights in slide-out

#### BEDROOM

**NEW** Seatech® Teddy Bear Bunk Mattresses

Serta® Bradley mattress

Designer residential bedspread with 5 pillows

Lift up beds w/ gas struts (Most models)

Cable TV hook-up

Stain resistant carpet w/ padding

Solid privacy doors

#### BATHROOM

Built-in wood medicine cabinet and mirror

Ceiling light w/ convenient wall switch

Porcelain foot flush toilet

ABS tub or shower w/ one-piece surround

#### **EXTERIOR**

Cold crack and mildew resistant

vinyl patio awning

Patio door w/ screen

Radius entry door

15" radial tires

(16" with optional fiberglass exterior)

Entry assist handle

2-30 lb. LP tanks w/ automatic

change over & EZ access LP cover

City water fill

#### CONSTRUCTION

10" Extruded I-beam frame (Per model)

Cambered chassis

40 Gallon Fresh water tank

2" x 3" floor joists 12" on center

5/8" 5-ply tongue and groove plywood floor decking

2" wall studs maximum 16" on center

5" bowed truss roof rafters

3/8" walk-on roof decking

R-7 insulation

Seamless one piece roof w/ 12 year warranty

#### **SECURITY & SAFETY**

Smoke detector

Fire extinguisher

Carbon monoxide detector

LP gas leak detector

Amber porch light w/ interior switch

Screen door w/ safety latch

GFI receptacles and covered patio outlet

Welded heavy duty safety chains

Certified to meet all national highway traffic safety administration specs.

#### WILDWOOD DLX OPTIONS

**NEW** LED Warm white strip light above the slide

(Limited program option)

**NEW** Designer spring kitchen faucet (Limited Program Option)

LED Toe kick lighting (Limited Program Option)

Gel coat fiberglass exterior

10-gallon gas/electric DSI water heater

Skylight over tub

Outside kitchen (402QBQ only)

Free standing dinette w/ 4 chairs

Outside shower

Detachable Hitch

Solid surface kitchen countertop (Limited Program Options)

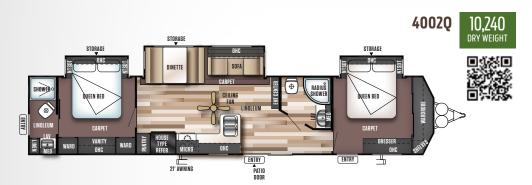
LED colored awning light with remote

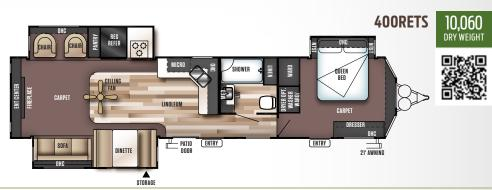
(Limited Program Options)

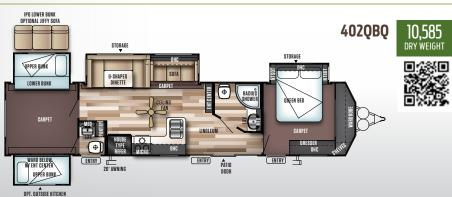
LED interior lighting (Limited Program Option)

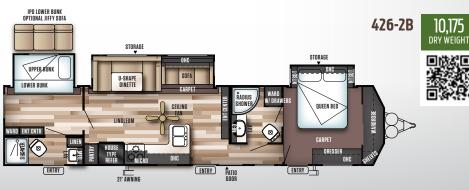














	353FLFB	39FDEN	400RETS	4002Q	402QBQ	426-2B
_HITCH WEIGHT (LBS.)	1290	1362	1375	1260	1075	1365
DRY SHIP WEIGHT (LBS.)	8620	9725	10060	10240	10585	10175
CARGO CARRYING CAPACITY (LBS.)	2770	1737	1415	1120	2431	1290
EXTERIOR LENGTH	38'6"	40'10"	40'9"	43'7"	40'8"	40'5"
EXTERIOR HEIGHT	11'11"	11'11"	11'10"	12'3"	12'3"	12'3"
FRESH WATER CAPACITY (GAL.)	40	40	40	40	40	40
BLACK WATER CAPACITY (GAL.)	40	40	40	70	70	62
GREY WATER CAPACITY (GAL.)	40	40	43	80	80	80
AWNING SI7F (FT )	21'	21'	21'	21'	20'	21'



Pillows and blankets shown on beds and bunks are for demonstration purposes only and do not come with your new coach.

OHC
OVERHEAD CABINET
WARD
WARDROBE
MICRO
MICROWAVE
LAV
BATHROOM SINK

# Line Standards & Options

#### **COMFORT AND CONVENIENCE**

8 foot tall ceiling heights

7 foot tall slide heights

Ceiling fan in living room and bedroom

(NA in 4092 and 4102 bedroom)

Deluxe window package with tinted glass windows

Beauflor® plank wood linoleum

102" exterior width for increased living space

Water heater by-pass

Wired and braced for second A/C

Pleated night shades

20-gallon electric water heater

Ducted Dometic® 15,000 BTU central air conditioner w/ quick

cool feature

In-floor ducted heat w/ 35K BTU furnace

Flush-floor hydraulic slide rooms w/ manual override

Systems monitor panel

Shaw Stain resistant carpet with padding

50 amp electrical service and

65 amp 12 volt converter

Solid hardwood drawer fronts

#### KITCHEN

2 outlets in every kitchen

Skylight in every kitchen

Brushed nickle hardware

Free standing dinette with 4 chairs

Extra large raised panel overhead cabinets

Full extension ball bearing drawer guides

20" free standing 4 burner gas range w/ oven

16 cu. ft. residential electric refrigerator

**NEW** Whirlpool 1.6 cuft oversized microwave

**NEW** One piece designer backsplash

Pantry with shelves

Thermoform one piece countertop

#### LIVING ROOM

**NEW** Bluetooth radio with DVD and Remote

Lazy boy sofa hide-a-bed

Lazy boy rocker recliners (Per floorplan)

Surround sound TV hook-up

DVD/CD/AM/FM stereo w/ MP3 hook-up

4 cube speakers

Digital TV antenna w/ booster

Cable and satellite door side hookup

Glass sliding patio door w/ vertical blinds and screen door

Ceiling fan with wall switch

#### REDROOM

New Upgraded Seatech "Teddy Bear" Bunk Mattresses

Extra large dresser drawers

Shoe nook at foot of master bed

Outlets at back-side of master-bed

Serta® mattress

Bedspread and decorative pillows

Ceiling fan w/ wall switch (NA 4092BFL and 4102BFK)

Comfort Flex (box spring) bed frame and base with storage

(Most models)

Under bed storage (Most models)

Cable TV hook-up

Solid privacy doors

#### BATHROOM

50" walk-in shower with seat (Most models)

Built-in wood medicine cabinet and mirror

Full extension ball bearing drawer guides

Foot flush toilet(s)

12" 10-blade Fantastic Bath Fan™

Toothbrush holder and towel ring

#### EXTERIOR

Black exterior moldings

(2) 110v lights on front (Some models)

Cold crack and mildew resistant vinyl awning

15" radial tires (per floorplan)

30 lb. double LP tanks w/ automatic change over

EZ access LP tank cover

City water fill w/ brass valve

Swing out entry assist handle

Two exterior speakers

CONSTRUCTION

12" forged I-beam frame

Cambered chassis

Seamless holding tanks

Color coded water lines

2" x 3" floor joists 12" on center

5/8" 5-ply tongue and groove plywood floor decking

2" wall studs maximum 16" on center

5" bowed truss roof rafters

3/8" walk-on roof decking

One-piece, seamless roof w/ 12 year warranty

Triple sealed slide outs

R-7 insulation throughout

(floors, walls, ceilings, and slide-outs)

#### **SECURITY AND SAFETY**

Smoke detector

Fire extinguisher

Carbon monoxide detector

LP gas leak detector

Door latch w/ integrated dead bolt lock

Amber porch light w/ interior switch

GFI receptacles and covered patio outlet

Welded heavy duty safety chains

Lockable fiberglass radius baggage doors

ANSI 119.5

Certified to meet all National Highway Traffic Safety

**Administration Specifications** 

#### **POPULAR OPTIONS**

**NEW** LED "Warm White" strip light above the Slide

(Limited Program Option)

**NEW** Designer Spring Kitchen Faucet (Limited Program Option)

**NEW** Upgraded Kitchen Sink

LED toe kick accent lighting (Limited Program Option)

2" wood blinds in living room and kitchen

(Limited Program Option)

True high gloss Gelcoat fiberglass exterior

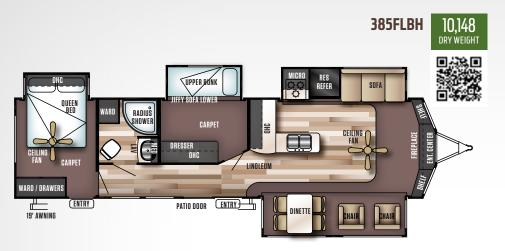
Detachable hitch

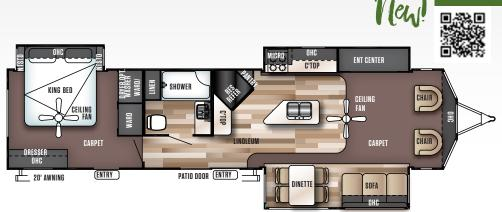
Outside shower

Solid surface countertops (Limited Program Option)

LED interior lighting (Limited Program Option)

Colored LED Awning light w/ remote (Limited Program Option)





**393FLT** 

**394FKDS** 

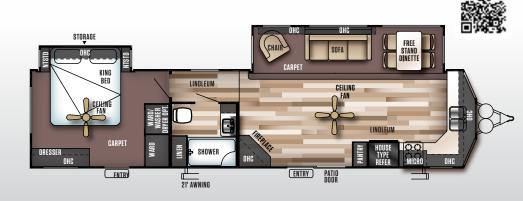
10,075 DRY WEIGHT

**393RLT** 

10,660 DRY WEIGHT



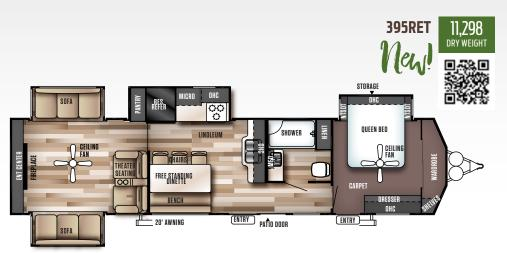




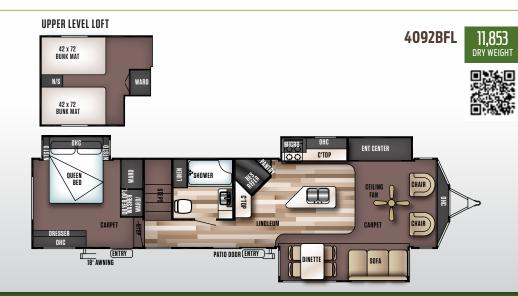
WILDWOOD

Destination Trailers

	385FLBH	393FLT	393RLT	394FKDS	395RET	404X4	4092BFL	4102BFK
HITCH WEIGHT (LBS.)	2148	1535	1492	1555	1468	1120	1605	1241
DRY SHIP WEIGHT (LBS.)	10148	10970	10660	10075	11298	11280	11853	11848
CARGO CARRYING CAPACITY (LBS.)	3791	906	2773	1580	2110	1780	1692	1333
EXTERIOR LENGTH	38' 6"	40'6"	40'5"	40'10"	41'0"	41'0"	41' 9"	41'6"
EXTERIOR HEIGHT	12' 8"	12' 8"	12' 8"	12' 8"	12'8"	12' 8"	13'4"	13'4"
FRESH WATER CAPACITY (GAL.)	40	40	40	40	40	40	40	40
BLACK WATER CAPACITY (GAL.)	43	40	40	30	43	70	43	43
GREY WATER CAPACITY (GAL.)	86	80	80	80	80	80	86	86
AWNING SIZE (FT.)	21'	21'	21'	21'	21'	21'	18'	21'









**UPPER LEVEL LOFT** 



Pillows and blankets shown on beds and bunks are for demonstration purposes only and do not come with your new coach.

OHC
OVERHEAD CABINE
WARD
WARDROBE
MICRO
MICROWAVE
LAV
BATHROOM SINK

404X4

11,280

## The Wildwood product lineup









X-LITE LODGE WILDWOOD HERITAGE GLEN DLX



Forest River, Inc. encourages our customers to purchase their Forest River products from a local dealership whenever possible for the following reasons:

1) Forest River, Inc. dealers are independently owned and operated businesses so priority service and scheduling is at their discretion and is often provided to customers that purchased their unit at that dealership.

- Purchasing locally allows customers to establish meaningful relationships with a dealer, enhancing the RV experience through assistance with product questions, user tips or RV regulations for your state or country, and much more!
- 3) Canadian customers must meet requirements to bring an RV purchased out of the country to their home. These requirements may involve additional inspections and certifications, taxes and fees. Your local Canadian Dealer is a professional at meeting these requirements.
- 4) Scheduling timely warranty repairs and adjustments through a local dealership provides far greater flexibility and convenience to you, the customer!

It is the goal of Forest River, Inc. that all of our RV owners fully enjoy the RV experience and that customer satisfaction meets or exceeds their expectations!





#### Learn More

Scan this barcode using a QR Reader on your smart phone to learn more about Forest River.



A Berkshire Hathaway company.

FOREST RIVER, INC. 55470 C.R. 1 ELKHART, IN 46515 | (574) 533-5934 WWW.FORESTRIVERINC.COM/WILDWOOD | WWW.FORESTRIVERACCESSORIES.COM





#### PRE-DELIVERY INSPECTION FACILITY

20,000 square feet of quality assurance. The bare essentials for a premium product. This state-of-the-art facility gives immediate daily feedback to production for quality assurance in every unit built.

### Specification Definitions

GVWR (Gross Vehicle Weight Rating) - is the maximum permissible weight of the unit when fully loaded. It includes all weights, inclusive of all fluids, cargo, optional equipment and accessories. For safety and product performance do NOT exceed the GVWR

GAWR (Gross Axle Weight Rating) - is the maximum permissible weight, including cargo, fluids, optional equipment and accessories that can be safely supported by a combination of all axles

**UVW** (**Unloaded Vehicle Weight**)\* - is the typical weight of the unit as manufactured at the factory. It includes all weight at the unit's axle(s) and tongue or pin and LP Gas. The UVW does not include cargo, fresh potable water, additional optional equipment or dealer installed accessories.

\*Estimated average based on standard build optional eauioment.

CCC (Cargo Carrying Capacity)\*\* - is the amount of weight available for fresh potable water, cargo, additional optional equipment and accessories. CCC is equal to GVWR minus UVW. Available CCC should accommodate fresh potable water (8.3 lbs per gallon). Before filling the fresh water tank, empty the black and gray tanks to provide for more cargo capacity.

\*\* Estimated average based on standard build optional equipment

Each Forest River RV is weighed at the manufacturing facility prior to shipping. A label identifying the unloaded vehicle weight of the actual unit and the cargo carrying capacity is applied to every Forest River RV prior to leaving our facilities.

The load capacity of your unit is designated by weight, not by volume, so you cannot necessarily use all available space when loading your unit.

All information contained in this brochure is believed to be accurate at the time of publication. However, during the model year, it may be necessary to make revisions and Forest River, Inc., reserves the right to make all such changes without notice, including prices, colors, materials, equipment and specifications as well as the addition of new models and the discontinuance of models shown in this brochure. Therefore, please consult with your Forest River dealer and confirm the existence of any materials, design or specifications that are material to your purchase decision. Litho. U.S.A FOR 1335 P/W: 2016.11.14

YOUR WILDWOOD DEALER