

SIEULA.









KEEP CLOSE TO NATURE'S HEART...AND BREAK CLEAR AWAY, ONCE IN AWHILE, AND CLIMB A MOUNTAIN OR SPEND A WEEK IN THE WOODS. WASH YOUR SPIRIT CLEAN.





36ROK



ENTERTAINING.



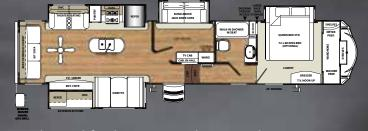
The 36ROK is the ultimate couples coach. The oversized solid surface island kitchen is perfect for food preparation and offers a stylish kitchen faucet with an undermount sink. It is rare to find an RV with full pantry and coat closet for storage needs. The entertainment center offers a 40" flatscreen TV with fireplace below which sits directly across from either plush swivel rockers or an optional theater seat. The hidden gem on this spacious floorplan is the standard outside kitchen with drop down 32" flatscreen TV.





372LOK

PEBBLE INTERIOR



MULTI-FUNCTIONAL.

The 372LOK is the ultimate combination of functionality and design. This floorplan was designed for that customer that wants sleeping space without giving up true living area. With a large island kitchen, dinette, hide a bed sofa and entertainment center the 372LOK still provides a large entertaining area with a mid bunk and overhead loft. The perfect complement to this floorplan is the standard outside kitchen for all your grilling needs.







379FLOK



INNOVATIVE.



The 379FLOK isn't you're ordinary front living floorplan. This unit offers a 50" flatscreen TV in the upper deck and industry first standard outside kitchen. With six slides we were able to add more storage and more space in the master bedroom. Plumbed for a washer and dryer in the oversized bathroom with walk in shower this floorplan has all the amenities built in.





387MKOK





SPACIOUS.

The 387MKOK offers about as much as we could fit into this beautifully laid out floorplan. The rear den offers a half bath, theater seats, hide a bed sleeper sofa with a 50" flatscreen TV and fireplace below. The main living area offers theater seats, a free standing dinette, full floor to ceiling pantry and a customized entertainment area with fireplace. Don't forget the standard outside kitchen that is a must for any outdoor enthusiasts needs.







SIERRA INTERIOR AND EXTERIOR FEATURES



HIGH RISE FAUCET WITH UNDERMOUNT SINK AND PULL OUT SPRAYER.



THE UPGRADED AND INTRICATELY DETAILED SLIDE-OUT FASCIA.



THEATER SEATS WITH LED LIGHTING, HEAT AND MASSAGE AND CONSOLE



FULL EXTENSION, SOFT CLOSE BALL BEARING DRAWER GUIDES.



THE ELECTRICFIREPLACE WARMS AND IS A GREAT FOCAL POINT FOR THE LIVING



SIERRA'S CONTROL CENTER ALLOWS YOU TO MONITOR TANKS AND OTHER SYSTEMS QUICKLY AND EASILY.



RESIDENTIAL MEMORY FOAM MATTRESS



FLATSCREEN LED HDTV WITH PREMIUM SOUNDBAR AND DVD PLAYER.













ULTIMATE PACKAGE (LIMITED TIME OFFER)

- 20 CU. FT. STAINLESS STEEL FRENCH DOOR RESIDENTIAL REFER WITH 1,000 WATT INVERTER & BATTERY DISCONNECT
 PREMIUM SOLID SURFACE KITCHEN COUNTERTOPS
 WIDE STANCE HYDRAULIC LANDING GEAR
 ROLLER SHADES THROUGHOUT
 32" BEDROOM TV WITH SWING ARM
 QUADRUPLE ENTRY STEP

SIERRA



THE COLOR MATCHED FIBERGLASS FRONT CAP FEATURES HIGH DEFINITION GRAPHICS AND LED SAFETY LIGHTS.



GEL COATED FIBERGLASS PROTECTS FROM UV RAYS AND PREVENTS YELLOWING AND CRACKING.



LARGE PASS-THRU STORAGE AREA WITH SLAM LOCK BAGGAGE DOORS ALLOWS FOR EXTRA STORAGE UNDERNEATH.



SIERRA'S CONVENIENT OUTSIDE LIGHTED DOCKING STATION.



2 QUICK CONNECT SPRAY PORTS (ONE ON EACH SIDE) ARE GREAT FOR EASY CLEAN UP.



WIDE STANCE HYDRAULIC LANDING GEAR.



CONTEMPORARY ALUMINUM RIMS WITH E-RATED RADIAL TIRES. MOST SIERRA'S FEATURE 7000 LB. AXLES.



HEATED AND ENCLOSED UNDERBELLY PROTECTS YOUR COACH AND IMPROVED AIRFLOW ALLOWS FOR A STURDIER RIDE.



GOURMET KITCHEN

THE SIERRA GOURMET KITCHEN INCLUDES A 20 CU. FT. STAINLESS STEEL FRENCH DOOR REFRIGERATOR WITH BOTTOM FREEZER, MICROWAVE AND RANGE.



EXTERIOR KITCHEN

THE SIERRA EXTERIOR KITCHEN INCLUDES HOT AND COLD RUNNING WATER AND REFER. SOME MODELS ALSO INCLUDE A DROP DOWN LED HD TV. (36ROK EXTERIOR KITCHEN SHOWN)

SIERRA CONSTRUCTION

- ROLLED ALUMINUM SIDED SKIRTING SAFETY GLASS TINTED WINDOWS (80%) DUAL ZONE DUCTED 15K BTU AIR CONDITIONING DEXTER AXLES WITH AUTO ADJUST BRAKES LAMINATED VACUUM BONDED ALUMINUM SIDEWALLS
- E RATED RADIAL TIRES
- HICKORY SPRINGST RADIUS ENTRY STEPS COLOR MATCHED SEAMLESS RUBBER ROOF (12 YR. WARRANTY)
- 2" BLOCK FOAM INSULATION

- STAIN RESISTANT CARPET W/ PADDING 3/8" ROOF DECKING (FULL WALK-ON ROOF) 5/8" TONGUE AND GROOVE PLYWOOD **FLOORING**
- ENCLOSED HEATED UNDERBELLY
 I-BEAM POWDER-COATED FRAME W/ RUST INHIBITOR
- ALUMINUM LAMINATED INSULATED BATH DECK POWER FRONT JACKS WITH QUICK RELEASE SNAP PINS (HYDRAULIC JACKS OPTIONAL)
- SLEEK RADIUS ROOF
- COLOR MATCH HIGH GLOSS GEL-COATED COLORED FIBERGLASS EXTERIOR
- PAINTED GEL-COAT FIBERGLASS TWO TONE FRONT CAP (STANDARD)
- IMPROVED FRONT CAP FOR SHARPER TURNING
- INSULATED SLAM LOCK BAGGAGE DOORS



SIERRA DECORS, STANDARDS AND OPTIONS



MINK INTERIOR



MERLOT INTERIOR



BEACHWOOD INTERIOR



PEBBLE INTERIOR

EXTERIOR FEATURES

- Color match high gloss gel coated colored exterior fiberglass
- Painted two tone aerodynamic fiberglass front cap with improved turning radius
- Entrance door(s) with integrated night shade
- Docking station: easy winterization, hot and cold spray port, black tank flush, pull valves for tanks Enclosed and heated dump valves
- Large tinted windows with 80/20
- UV prohibitor Hickory Springs® radius triple
- "One Touch" Dometic electric awning with LED light strip
 Power front jacks with spring
- loaded snap pins 16" Radial tires-E Rated
- Automotive-style fender skirts
- Exterior kitchen (per floorplan) Porch light with interior switch 30 lb. double LP tanks with auto

- 2 LED lighted exterior speakers Rain gutters with extra long drip spouts (prevents black streaking)
- Insulated heavy duty slam lock baggage doors Exterior foldable grab handle
- Unobstructed pass-through storage area with cable jacks and 110V outlet
- 2 spray ports with 25' hose (one on each side)
- Upgraded aluminum rims 7,000 Lb. axles
- Friction hinge entry door

INTERIOR FEATURES

- 84" interior height with
- 6'4" slide heights Stainless steel appliances
- Beauflor® rustic wood plank linoleum
- Decorative backsplash
 Four color coordinated interiors
 (Mink, Merlot, Beachwood, Pebble) Soft close full extension drawer glides
- Stone cast under mounted kitchen sink
- Washer/Dryer prep Delight Maple handmade cabinetry with screwed lumber core stile
- construction LED lighting throughout

- Residential countertops Recessed residential lighting Colored shower surround with etched
- tile pattern Upgraded adjustable shower head with shelf
- Theater seating with heat/massage (per floorplan)
- Accent paneling in slideouts Accent lighting over dinette
- LED lighting at islands Nightlights on fifth wheel steps
- Walk-in shower with seat (most
- Mocha accent crown molding over kitchen cabinets
- Extra large picture windows throughout Vented side windows in slideouts
- TV antenna with booster
- Solid wood drawer fronts with
- Upgraded raised panel cabinet doors with designer rails Bedroom slideout fascia
- LED lighted headboard Teddy Bear® bunk mats
- 40" flat screen LED HD TV Premium soundbar with Sonv®
- DVD player Designer window treatment accented per decor
- 9 cu. ft. stainless refrigerator
- Ceiling fan Tri-fold hide-a-bed sofa
- Residential stain resistant carpet
- Quilted bedspread
- Trash receptacle in kitchen

APPLIANCES/SYSTEMS

- 15K A/C with Quick Cool Second 15K A/C in bedroom
- 9 cu. ft. refrigerator
- Dual zone thermostat for living room and bedroom A/C Floor ducted 35,000 BTU furnace
- OTR stainless steel microwave
- Three burner high output range with 22" oven
- Interior monitor panel for
- holding tanks Flush floor hydraulic slideouts (per floorplan)
- (per Hootpian)
 Dual battery prep
 Satellite and cable hookup with
 RG-6 cable for high quality picture
 Porcelain foot flush toilets
- 10 Gal. DSI water heater
- 65 Amp converter
- EZ Breeze® power fan in bathroom

CONSTRUCTION

- Welded aluminum-framed, vacuum bonded laminated
- superstructure Laminated and fully insulated bathroom floor deck
- 2" x 3" floor joists 12" on center
- 2 x 5 holor joists 12 on center 5/8" tongue & groove plywood floor decking 3/8" roof decking (full walk-on roof)
- Cambered powder coated frame
- with rust prohibitor Fully enclosed heated underbelly
- 5" truss roof rafters R-10E sidewall construction
- Laminated sidewalls

Laminated slide-out walls

- Hydraulic front jacks
- Roto Flex hitch pin
- Electric rear jacks
 Tri-fold hide-a-bed with hinged bunk overhead (bunk slides) Recliners IPO theater seating (where

POPULAR OPTIONS

- 6 point hydraulic leveling system
- Solid surface countertops in kitchen Free-standing dinette with 4 chairs (365SAQB, 371REBH, 372LOK,
- 384QBOK) Party Lounge with footrest and hide-a-bed sofa (365SAQB, 371REBH)

- Washer and dryer (per floorplan)
 Sofa IPO bottom bunk (per floorplan)
 Second air conditioner-bedroom
- Fantastic fan with rain sensor (bunk room, kitchen, living room, bathroom
- 12 Volt heated holding tanks Equaflex® equalizer system
- Party couch dinette
- Beauflor® tile look linoleum
- R-38E insulation
- Quad entry steps

- Quad entry steps Slide room awnings (all slides) Rear manual awning (360PDEK only) Screen room (360PDEK only) King Bed (N/A 381RBOK, 343RSOK, 387MKOK, 384QBOK, 354RETS)

FOR YOUR SAFETY

- Smoke alarm
- Fire extinguisher
- Breakaway switch (battery hook-up required) Dead-bolt lock on entry door
- LP/CO2 gas detector
- Fire escape windows

POLAR TECH PACKAGE

- Thermal pane windows Heated holding tanks
- R-38E roof & all floors insulation
- Double fiberglass insulation in roof & floor

ULTIMATE PACKAGE

(limited time offer)

- Premium solid surface kitchen
- Quad entry step (main door) Wide stance hydraulic landing gear
- 20 cu. ft. stainless French door residential refer with 1,000 watt
- inverter and battery disconnect Roller shades throughout
- 32" bedroom TV on swing arm

SIERRA SIGNATURE PACKAGE

- 9 Cu ft stainless refer
- Residential stain resistant carpet
- Stainless appliance package Slam lock baggage doors Serta memory foam mattress
- 15K air conditioner w/prep for 2nd A/C
- 30" OTR microwave Residential pullout kitchen faucet
- Backsplash 10 Gal. G/E water heater w/DSI
- Soft close residential drawers 16" Spare tire kit Docking station
- Aluminum wheels w/7K axles High gloss color matched gelcoated
- Fiberglass exterior Washer/dryer prep 40" Flat screen television
- Water filter system Premium sound bar with Sony
- DVD Player
- Rustic wood Beauflor™ flooring EZ breeze power fan in bathroom(s) Aerodynamic two tone painted front
- Cap Tri fold hide-a-bed sofa
- One touch" dometic electric awning with LED light strip"
 LED interior lighting throughout



343RSOK



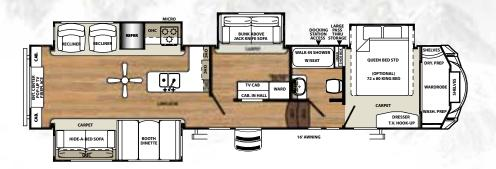
354RET



36ROK



371REBH



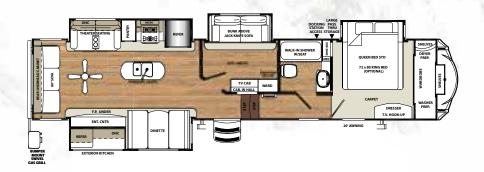
360PDEK



365SAQB



372LOK



SPECIFICATIONS

MODEL	343RSOK	354RET	360PDEK	365SAQB	36ROK	371REBH	372LOK
нітсн	2,167	2,080	2,292	2,197	2,595	1,996	2,474
uvw	10,803	11,172	12,799	13,103	12,457	12,624	12,962
GVWR	15,500	15,500	15,500	15,500	15,500	15,500	15,500
CARGO	4,697	4,328	2,701	2,397	3,043	2,876	2,538
LENGTH	34'8"	36'0"	41'11"	41'7"	42'4"	42'11"	42'9"
HEIGHT	13'2"	13'2"	13'2"	13'2"	13'2"	13'2"	13'2"
AWNING	14'	16'	19'	20'	19'	21'	20'
GRAY	97	104	97	134	97	104	134
BLACK	52	52	52	104	52	52	52
FRESH	60	60	60	60	60	60	60

PLEASE SEE BACK COVER FOR MORE INFORMATION REGARDING WEIGHTS.

376BHOK



377FLIK



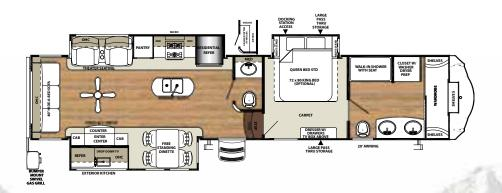
381RBOK



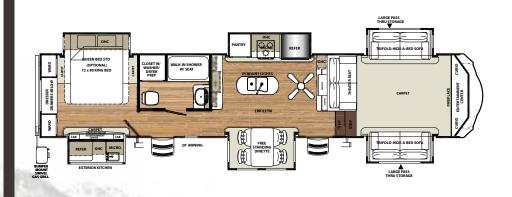
384QBOK



378FB



379FLOK



387MKOK



SPECIFICATIONS

MODEL	376BHOK	377FLIK	378FB	379FLOK	381RBOK	384QBOK	387MKOK
нітсн	2,180	2,235	2,096	2,495	2,519	2,261	2,537
uvw	12,669	11,880	12,455	12,819	13,131	13,132	13,535
GVWR	15,500	15,500	15,500	15,500	15,500	15,500	15,500
CARGO	2,831	3,620	3,045	2,681	2,369	2,368	1,965
LENGTH	43'0"	41'8"	42'7"	42'9"	42'6"	41'8"	41'11"
HEIGHT	13'2"	13'2"	13'2"	13'2"	13'2"	13'2"	13'2"
AWNING	16'	21'	20'	20'	16'	15'	15'
GRAY	149	134	134	134	134	134	130
BLACK	104	52	52	52	82	104	80
FRESH	60	60	60	60	60	60	60

PLEASE SEE BACK COVER FOR MORE INFORMATION REGARDING WEIGHTS.







PRE-DELIVERY INSPECTION FACILITY

20,000 square feet of quality assurance. The bare essentials for a premium product. This state-of-the-art facility gives immediate daily feedback to production for quality assurance in every unit built.



Forest River, Inc. encourages our customers to purchase their Forest River products from a local dealership whenever possible for the following reasons:

- 1) Forest River, Inc. dealers are independently owned and operated businesses so priority service and scheduling is at their discretion and is often provided to customers that purchased their unit at that dealership.
- 2) Purchasing locally allows customers to establish meaningful relationships with a dealer, enhancing the RV experience through assistance with product questions, user tips or RV regulations for your state or country, and much more!
- 3) Canadian customers must meet requirements to bring an RV purchased out of the country to their home. These requirements may involve additional inspections and certifications, taxes and fees. Your local Canadian Dealer is a professional at meeting these requirements.
- 4) Scheduling timely warranty repairs and adjustments through a local dealership provides far greater flexibility and convenience to you, the customer!

It is the goal of Forest River, Inc. that all of our RV owners fully enjoy the RV experience and that customer satisfaction meets or exceeds their expectations

GVWR (GROSS VEHICLE WEIGHT RATING) - IS THE MAXIMUM PERMISSIBLE WEIGHT OF THE UNIT WHEN FULLY LOADED. IT INCLUDES ALL WEIGHTS, INCLUSIVE OF ALL FLUIDS, CARGO, OPTIONAL EQUIPMENT AND ACCESSORIES. FOR SAFETY AND PRODUCT PERFORMANCE DO NOT EXCEED THE GVWR.

GAWR (GROSS AXLE WEIGHT RATING) - IS THE MAXIMUM PERMISSIBLE WEIGHT, INCLUDING CARGO, FLUIDS, OPTIONAL EQUIPMENT AND ACCESSORIES THAT CAN BE SAFELY SUPPORTED BY A COMBINATION OF ALL AXLES.

UVW (UNLOADED VEHICLE WEIGHT)* - IS THE TYPICAL WEIGHT OF THE UNIT AS MANUFACTURED AT THE FACTORY, IT INCLUDES ALL WEIGHT AT THE UNIT'S AXLE(S) AND TONGUE OR PIN AND LP GAS. THE UVW DOES NOT INCLUDE CARGO, FRESH POTABLE WATER, ADDITIONAL OPTIONAL EQUIPMENT OR DEALER INSTALLED ACCESSORIES.

*ESTIMATED AVERAGE BASED ON STANDARD BUILD OPTIONAL EQUIPMENT.

CCC (CARGO CARRYING CAPACITY)** - IS THE AMOUNT OF WEIGHT AVAILABLE FOR FRESH POTABLE WATER, CARGO, ADDITIONAL OPTIONAL EQUIPMENT AND ACCESSORIES, CCC IS EQUAL TO GVWR MINUS UVW. AVAILABLE CCC SHOULD ACCOMMODATE FRESH POTABLE WATER (8.3 LBS PER GALLON). BEFORE FILLING THE FRESH WATER TANK, EMPTY THE BLACK AND GRAY TANKS TO PROVIDE FOR MORE CARGO CAPACITY.

** ESTIMATED AVERAGE BASED ON STANDARD BUILD OPTIONAL EQUIPMENT

EACH FOREST RIVER RV IS WEIGHED AT THE MANUFACTURING FACILITY PRIOR TO SHIPPING. A LABEL IDENTIFYING THE UNLOADED VEHICLE WEIGHT OF THE ACTUAL UNIT AND THE CARGO CARRYING CAPACITY IS APPLIED TO EVERY FOREST RIVER RV PRIOR TO LEAVING OUR FACILITIES.

THE LOAD CAPACITY OF YOUR UNIT IS DESIGNATED BY WEIGHT, NOT BY VOLUME, SO YOU CANNOT NECESSARILY USE ALL AVAILABLE SPACE WHEN LOADING YOUR UNIT.

SIERRA

ALL INFORMATION CONTAINED IN THIS BROCHURE IS BELIEVED TO BE ACCURATE AT THE TIME OF PUBLICATION. HOWEVER, DURING THE MODEL YEAR, IT MAY BE NECESSARY TO MAKE REVISIONS AND FOREST RIVER, INC., RESERVES THE RIGHT TO MAKE ALL SUCH CHANGES WITHOUT NOTICE, INCLUDING PRICES, COLORS, MATERIALS, EQUIPMENT AND SPECIFICATIONS AS WELL AS THE ADDITION OF NEW MODELS AND THE DISCONTINUANCE OF MODELS SHOWN IN THIS BROCHURE. THEREFORE, PLEASE CONSULT WITH YOUR FOREST RIVER DEALER AND CONFIRM THE EXISTENCE OF ANY MATERIALS, DESIGN OR SPECIFICATIONS THAT ARE MATERIAL TO YOUR PURCHASE DECISION.



Scan this barcode using a QR Reader on your smart phone to learn

Learn More more about Forest River. A Berkshire Hathaway company, Forest River, Inc. 2012 Century Dr. Goshen, IN 46528 (574) 389-4600 www.forestriverinc.com/Sierra www.forestriveraccessories.com YOUR LOCAL SIERRA DEALER