







100% 🔤

Salem Cruise Lite Popular Features

MORE REASONS WHY PEOPLE CHOOSE SALEM

- 1. Extra Large Cabinet Doors with Glass Inserts
- Full Extension Ball Bearing Drawer Guides Allow You to Access
 The Whole Drawer and Provides Years of Trouble-Free Service.
 (Per Floorplan)
- 3. Exterior Speakers Allow You to Enjoy Your Favorite Music While Relaxing Outside Your Coach.
- 4. One-piece 5/8"DynaSpan® flooring with a minimum 25 year warranty
- 5. The Cruise Lite has Spacious Pass-Through Storage Allowing You to Pack Oversized or Bulky Items.
- 6. LED Awning Light
- 7. 6 Gal. Gas DSI Water Heater.
- 8. LED Interior Lights
- * See your dealer for more details about our Limited Time Options







Standard Features

- · Aerodynamic Front Profile
- · Taller Interior Heights
- · NEW: Beauflor® Linoleum Flooring
- · Brushed Nickel Cabinet Hardware
- · Extra Large Cabinets with Glass Inserts
- · Central Switch Center
- · 13.5K A/C (non-ducted)
- · Diamond Plate Rock Guard
- · Digital TV Antenna w/ Booster
- · 2 Exterior Speakers

- · 2-20# LP Bottles w/Hard Cover
- · Microwave
- · Water Heater By-Pass
- · Kitchen Backsplash
- · Single Door Refrigerator
- · Ball Bearing Drawer Guides
- 6 Gal. Gas DSI Water Heater
- · Pass Thru Storage
- · Designer Bedspread for Main Bed
- · Cable/Satellite Hookups

Popular Options

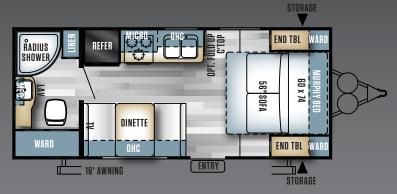
- Double Door Refer IPO Single Door
- Stabilizer Jacks
- · Range with Oven IPO Cook Top
- · Spare Tire & Carrier
- · Ducted A/C
- · LED Awning Light
- · Wood Blinds
- Recessed Stove with Glass Cover

Salem Oruise Lite

Floorplans, Weights & Measures

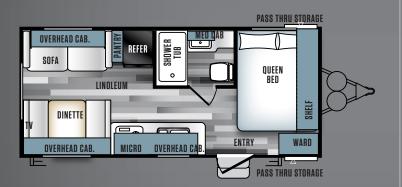
171RBXL

UNLOADED VEHICLE WEIGHT: 4092



191RDXL

UNLOADED VEHICLE WEIGHT: **4249**



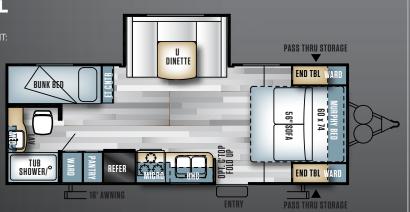
201BHXL

UNLOADED
VEHICLE WEIGHT:
4314



230BHXL

UNLOADED
VEHICLE WEIGHT:
4985



231RKXL

UNLOADED
VEHICLE WEIGHT:
4928

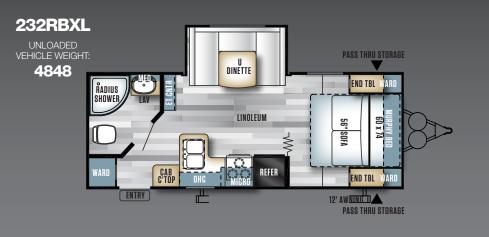
SOFA

WARD

PASS THROUGH STORAGE

WARD

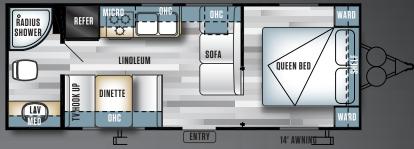
W

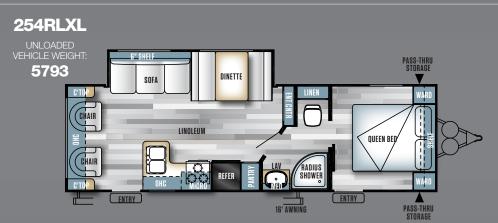


241QBXL

UNLOADED VEHICLE WEIGHT:

4701

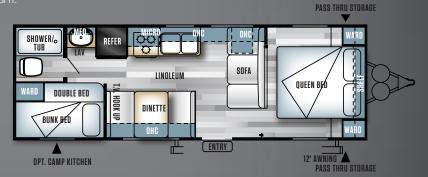




261BHXL

UNLOADED VEHICLE WEIGHT:

4448



Weights & Measures

	171RBXL	191RDXL	201BHXL	230BHXL	231RKXL	232RBXL	241QBXL	254RLXL	261BHXL
HITCH WEIGHT (LBS.)	521	465	544	655	535	648	499	630	500
UNLOADED VEHICLE WEIGHT (LBS.)	4092	4249	4314	4985	4928	4848	4701	5793	4448
CARGO CARRYING CAPACITY (LBS.)	3430	3216	3230	2670	2607	2800	2752	1837	3052
EXTERIOR LENGTH	23'	23'10"	24'2"	26'3"	28'6"	25'5"	26'10"	31'1"	28'11"
EXTERIOR HEIGHT	10'1"	10'3"	10'1"	10'3"	10'4"	10'3"	10'1"	10'3"	10'1"
FRESH WATER CAPACITY (GAL.)	42	29	42	42	29	42	29	61	29
BLACK WATER CAPACITY (GAL.)	32	42	32	32	42	32	32	42	42
GREY WATER CAPACITY (GAL.)	32	42	32	32	60	60	28	32	28
AWNING SIZE (FT.)	10'	15'	14'	16'	14'	14'	16'	16'	16'

Floorplan Key

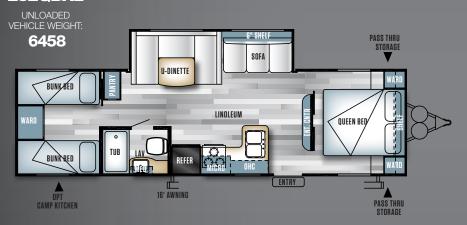
ОНС	Overhead Cabinet
WARD	Wardrobe
MICRO	Microwave
LAV	Bathroom Sink
MED	Medicine Cabinet

263BHXL



273QBXL UNLOADED VEHICLE WEIGHT: 6162 BUNK BED TUB LINOLEUM LINOLEUM BUNK BED TUB LINOLEUM BUNK BED TUB BUNK BED BUNK BED BUNK BED BUNK BED FASS THRU STURAGE WARD WARD PASS THRU FASS THRU

282QBXL



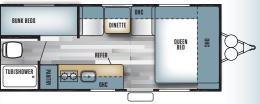
Weights & Measures

	263BHXL	273QBXL	282QBXL
HITCH WEIGHT (LBS.)	722	702	688
UNLOADED VEHICLE WEIGHT (LBS.)	6192	6162	6458
CARGO CARRYING CAPACITY (LBS.)	1530	1540	1230
EXTERIOR LENGTH	31'9"	33'7"	33'4"
EXTERIOR HEIGHT	10'3"	10'3"	10'3"
FRESH WATER CAPACITY (GAL.)	61	61	61
BLACK WATER CAPACITY (GAL.)	32	42	42
GREY WATER CAPACITY (GAL.)	74	32	32
AWNING SIZE (FT.)	16'	16'	16'

Floorplan Key

OHC	Overhead Cabinet
WARD	Wardrobe
MICRO	Microwave
LAV	Bathroom Sink
MED	Medicine Cabinet





Your Search is Over.

If you are looking for that ultra-lightweight, affordable, family coach, your search is over. Get rid of that idea of "tent camping" and step into your new Factory Select Edition today.

Special Note: These are built in limited supplies. They are only built a couple times a year, so don't miss your opportunity!

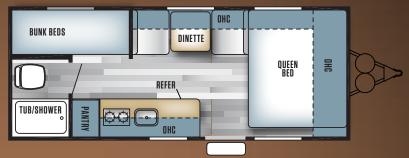


100% 🔤

Floorplans, Weights & Measures

175BH

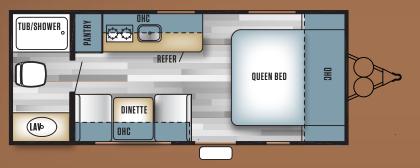
UNLOADED VEHICLE WEIGHT: **3144**



175FB

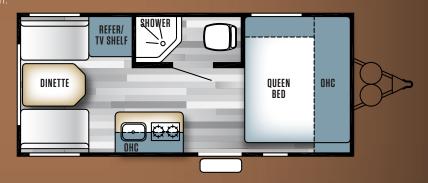
UNLOADED VEHICLE WEIGHT:


3144



175RD

UNLOADED VEHICLE WEIGHT: **2787**





175BH 175FB 175RD 415 438 387 UNLOADED VEHICLE WEIGHT (LBS.) 3144 3144 2787 1100 21'5" 21'6" 20' 9']]" 9']]" 9"]]" FRESH WATER CAPACITY (GAL.) 28 28 BLACK WATER CAPACITY (GAL.) 25 25 28 GREY WATER CAPACITY (GAL.) 25 25 25 AWNING SIZE (FT.) 10' 10' 10'

Floorplan Key

ОНС	Overhead Cabinet
WARD	Wardrobe
MICRO	Microwave





earn More

Scan this barcode using a QR Reader on your smart phone to learn more about Forest River.



Forest River, Inc. 55470 C.R. 1 Elkhart, IN 46515 | (503) 831-1200 www.forestriverinc.com/Salem | www.forestriveraccessories.com

YOUR SALEM DEALER

Specification Definitions

GVWR (Gross Vehicle Weight Rating) - is the maximum permissible weight of the unit when fully loaded. It includes all weights, inclusive of all fluids, cargo, optional equipment and accessories. For safety and product performance do NOT exceed the GVWR.

GAWR (Gross Axle Weight Rating) - is the maximum permissible weight, including cargo, fluids, optional equipment and accessories that can be safely supported by a combination of all axles.

UVW (Unloaded Vehicle Weight)* - is the typical weight of the unit as manufactured at the factory. It includes all weight at the unit's axle(s) and tongue or pin and LP Gas. The UVW does not include cargo, fresh potable water, additional optional equipment or dealer installed arressories.

*Estimated average based on standard build optional equipment.

CCC (Cargo Carrying Capacity)** - is the amount of weight available for fresh potable water, cargo, additional optional equipment and accessories. CCC is equal to GVWR minus UVW. Available CCC should accommodate fresh potable water (8.3 lbs per gallon). Before filling the fresh water tank, empty the black and gray tanks to provide for more cargo capacity.

** Estimated average based on standard build optional

Each Forest River RV is weighed at the manufacturing facility prior to shipping. A label identifying the unloaded vehicle weight of the actual unit and the cargo carrying capacity is applied to every Forest River RV prior to leaving our facilities.

The load capacity of your unit is designated by weight, not by volume, so you cannot necessarily use all available space when loading vour unit

The Salem Line-Up



SALEM



SALEM CRUISE LITE



SALEM VILLA I VILLA ESTATE



SALEM HEMISPHERE



All information contained in this brochure is believed to be accurate at the time of publication. However, during the model year, it may be necessary to make revisions and Forest River, Inc., reserves the right to make all such changes without notice, including prices, colors, materials, equipment and specifications as well as the addition of new models and the discontinuance of models shown in this brochure. Therefore, please consult with your Forest River dealer and confirm the existence of any materials, design or specifications that are material to your purchase decision. Litho. U.S.A. FOR 1314 P/W: 2016.02.11

24/7 EMERGENCY ROADSIDE ASSISTANCE

For a worry-free ownership experience Forest River includes one

service is just a phone

call away.

Coach-Net®

RV Technical & Roadside Assistance

year of Coach-Net RV Technical & Roadside
Assistance with each RV purchase. Whether
new to the RV lifestyle or an experienced RV enthusiast,
Forest River owners have 24/7 access to technical,
operational and emergency road service
coverage throughout the US & Canada.
Coach-Net's fast, dependable



Forest River, Inc. encourages our customers to purchase their Forest River products from a local dealership whenever possible for the following reasons:

- Forest River, Inc. dealers are independently owned and operated businesses so priority service and scheduling is at their discretion and is often provided to customers that purchased their unit at that dealership.
- Purchasing locally allows customers to establish meaningful relationships with a dealer, enhancing the RV experience through assistance with product questions, user tips or RV regulations for your state or country, and much more!
- 3) Canadian customers must meet requirements to bring an RV purchased out of the country to their home. These requirements may involve additional inspections and certifications, taxes and fees. Your local Canadian Dealer is a professional at meeting these requirements.
- 4) Scheduling timely warranty repairs and adjustments through a local dealership provides far greater flexibility and convenience to you, the customer!

It is the goal of Forest River, Inc. that all of our RV owners fully enjoy the RV experience and that customer satisfaction meets or exceeds their expectations!



PRE-DELIVERY INSPECTION FACILITY

20,000 square feet of quality assurance. The bare essentials for a premium product. This state-of-the-art facility gives immediate daily feedback to production for quality assurance in every unit built.