## PIONEER



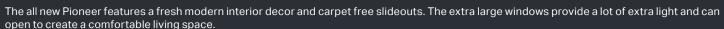
BROUGHT TO YOU BY
HEARTLAND®

## **TOP 5 EXTERIOR FEATURES**

- Flip-Down Storage Rack Store items like bikes, wood, coolers and more
- 2. King Kong Pass-Thru Storage 52 cubic feet of storage and LED lights
- 3. Hybrid Aluminum Front Profile Aerodynamic radius front cage structure for better wind and water deflection, adding strength and reduces tongue weight
- **4. Pioneer Power Pack** Power stabilizer jacks, power tongue jack and power awning
- 5. EZ Camp Package Black tank flush, outside shower with hot and cold water, LP Quick connect, outside TV hookup and a flip down secure step with XL handle

\* N/A - BH170, SS171







Our flip-down storage rack is perfect for the famliy to store bikes, wood, coolers and more. Also, our Pioneers come standard with large pass through storage featuring 52 cubic feet of space.

## **TOP 5 INTERIOR FEATURES**

- 1. **Ultimate Kitchen** Solid surface counter tops and large stainless steel sink with high rise faucets
- 2. Carpet Free RV Full linoleum on the main floor and no carpet in slide outs
- **3. Crossflow Windows** Extra large windows that open allowing for cool fresh air
- **4. Pioneer Master Suite** Full size residential queen bed (60"x 80"), full length dual wardrobes with integrated lighting and USB charging, CPAP ready storage with full power access
- 5. "Expect More" Standards 8 cubic feet gas/electric refrigerator with chalk board, front fireplaces (select floorplans), and 50 amp service & second ac prep (select floorplans)

\* N/A - BH170, SS171



This ultimate kitchen comes with solid surface counter tops, large stainless steel sink, plenty of storage, glass cabinet inserts and 8 cubic foot refrigerator with a chalk board front.



Pioneer master suite features a 60"x 80" residential queen bed, full length dual wardrobes with integrated lighting and USB charging and CPAP ready storage with full power access.





## PIONEER

Pioneer is leading the way by offering a variety of floorplan options to fit your family's needs.



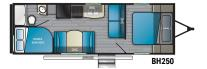
Length: 22´6″ Dry: 3,690 lbs. Hitch: 502 lbs. Height: 9´10″ GVWR: 4,500 lbs.



Length: 22´9″ Dry: 4,008 lbs. Hitch: 470 lbs. Height: 9´10″ GVWR: 4,400 lbs.



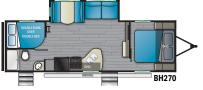
Length: 26´10″ Dry: 4,728 lbs. Hitch: 636 lbs. Height: 11´0″ GVWR: 6,900 lbs.



Length: 29´10″ Dry:5,175 lbs. Hitch: 735 lbs. Height: 11´0″ GVWR: 6,900 lbs.



Length: 30´6″ Dry: 6,134 lbs. Hitch: 620 lbs. Height: 11´2″ GVWR: 7,600 lbs.



Length: 32´7″ Dry: 6,354 lbs. Hitch: 680 lbs. Height: 11´2″ GVWR: 7,700 lbs.



Length: 32´6″ Dry: 6,416 lbs. Hitch: 670 lbs. Height: 11´2″ GVWR: 7,700 lbs.



Length: 34´6″ Dry: 6,810 lbs. Hitch: 654 lbs. Height: 11´2″ GVWR: 9,000 lbs.



Length: 34´5" Dry: 6,912 lbs. Hitch: 728 lbs. Height: 11´2" GVWR: 9,000 lbs.



Length: 35´0″ Dry: 6,896 lbs. Hitch: 806 lbs. Height: 11´2″ GVWR: 9,000 lbs.



Length: 37′5″ Dry: 7,696 lbs. Hitch: 870 lbs. Height: 11′4″ GVWR: 9,000 lbs.



Length: 36´11″ Dry: 7,436 lbs. Hitch: 788 lbs. Height: 11´4″ GVWR: 9,000 lbs.



Length: 37´7" Dry: 8,926 lbs. Hitch: 794 lbs. Height: 11´4" GVWR: 10,400 lbs.



Length: TBD Dry: TBD Hitch: TBD Height: TBD GVWR: TBD



Length: 30´8" Dry: 5,254 lbs. Hitch: 788 lbs Height: 11´2" GVWR: 7,500 lbs.



Length: 32´3″ Dry: 6,368 lbs. Hitch: 970 lbs. Height: 11´2″ GVWR: 9,000 lbs.



Length: 33´8″ Dry: 6,558 lbs. Hitch: 1,142 lbs. Height: 11´4″ GVWR: 9,000 lbs.

Colton RV North Tonawanda, NY 14120 (716) 694-0188 (800) 628-4889 www.ColtonRV.com Colton RV Orchard Park, NY 1412 (716) 957-3250 (800) 628-4889 www.Coltonry.com











Product information is as accurate as possible as of the date of publication of this brochure. Due to Heartland's commitment to continuous product improvement, floorplans, materials, components, features, measurements, specifications, options, etc. are subject to change at any time without notice or obligation. In certain conditions some additional equipment may be needed. Photos may show optional equipment or props used for photography purposes only. Heartland has listed the approximate base weight of the trailer without the optional equipment included. Optional equipment will impact the weight of the trailer. Please locate the weight sticker attached to the trailer you are considering for the most accurate trailer weight. Tow Vehicle Caution: Owners of Heartland recreational vehicles are solely responsible for the selection and proper use of tow vehicles. All customers should consult with the motor vehicle manufacturer or their dealer concerning the purchase and use of suitable tow vehicles for Heartland products. Heartland disclaims any liability or damages suffered as a result of the selection, operation, use or misuse of a tow vehicle. Heartland's limited warranty does not cover damage to the recreational vehicle or the tow vehicle as a result of the selection of the tow vehicle. Overall length for a Travel Trailer is defined as the body length of the trailer including hitch, meaning bumper to hitch/pin) it does not include rear ladder of spare tire. Optional pin boxes will affect overall length.