

AIRSTREAM[®] Flying Cloud

2025 TRAVEL TRAILERS


About Flying Cloud

Family friendly and ready to start making your travel dreams come true, Flying Cloud is our most popular travel trailer line for a reason. More floorplans than any other Airstream model line mean more options to tailor it to your specific needs. From the Work from Anywhere setup in the 30FB Office and optional Standing Desk, Bunk, and Rear Hatch upgrades in the 25FB and 27FB models, Flying Cloud is packed with features that let you bring along the comforts of home and focus on making the most of your travel. Work, play, learn, and explore on the adventure of a lifetime in the Airstream Flying Cloud Travel Trailer.

- Seven floor plan options, from **23 feet to 30 feet** the most of any Airstream model.
- Ultraleather[®] seating is **comfortable**, durable, and easy to clean.
- Dinettes and sofas convert easily into **expansive, additional sleeping areas**.
- Handcrafted cabinetry is built in-house with high-quality materials that stand the test of time.









Sunlit Maple with Seattle Mist Ultraleather®





Cool gray upholstery and warm wood tones combine for an airy, open interior that lets in the light.

I love how the décor lets me decorate and add my own personality to the interior." JAMEELA FLYING CLOUD 25FB Owner







Sunlit Maple with Carolina Clay Ultraleather®




Earth tones in the upholstery balance the warm wood grain throughout, for a neutral color scheme you can put your own spin on.





So many windows! The natural light just pours in." **THOMAS** FLYING CLOUD 28RB Owner





















Floor Plan Options

Queen or twin beds are optional on all floor plans.



23FB

23' 11" LENGTH

2 AXLES

4 SLEEPS



25FB

26' 2" LENGTH

2

AXLES 6

SLEEPS



27FB

28' 2" LENGTH

2 AXLES

6 SLEEPS

With 30 feet of space and a bunk in the back, our family of six has plenty of room to spread out comfortably. There's nothing like taking the whole family on an adventure." MOLLIE AND JIM Flying Cloud 30FB Bunk Owner





28RB

28' 2" LENGTH

2 AXLES

6 SLEEPS



30FB Bunk

31' 2" LENGTH

2 AXLES

8 SLEEPS



30FB Office

31' 2" LENGTH

2 AXLES

6 SLEEPS



Compare Floor Plans

Floor Plan Option	Exterior Width	Exterior Length	Sleeps	Hitch Weight	Base Weight (Ibs.)	GVWR (lbs.)	Net Carrying Capacity (Ibs.)	Fresh Water Tank (gal.)	Gray Water Tank (gal.)	Waste Water Tank (gal.)	Refrigerator (12v Electric)	Bed Configurations (in.)
Flying Cloud 23FB	8'	23' 11"	4	500	5,000	6,000	1,000	37	37	17	6.8 cu. ft.	Queen (60" x 75") Twin* (34" x 80")
Flying Cloud 25FB	8' 5.5"	26' 2"	6	860	5,650	7,300	1,650	39	39	39	8 cu. ft.	Queen (60" x 75") Twin* (34" x 80") OPT Bunk (31" x 86")
Flying Cloud 27FB	8' 5.5"	28' 2"	6	850	5,950	7,600	1,650	39	39	39	8 cu. ft.	Queen (60" x 75") Twin* (34" x 80") OPT Bunk (31" x 86")
Flying Cloud 28RB	8' 5.5"	28' 2"	6	860	5,900	7,600	1,700	39	37	35	8 cu. ft.	Queen (60" x 75") Twin* (34" x 80")
Flying Cloud 30FB Bunk	8' 5.5"	31' 2	8	900	6,700	8,800	2,100	53	40	35	9.7 cu. ft.	Queen (60" x 75") Twin* (34" x 80") Btm Bunk (54" x 76") Top Bunk (53" x 78")
Flying Cloud 30FB Office	8' 5.5"	31' 2	6	900	6,700	8,800	2,100	53	40	35	9.7 cu. ft.	Queen (60" x 75") Twin* (34" x 80") Desk (25" x 60") Conv. Bed (31" x 77")

A perennial favorite of Airstreamers everywhere, Flying Cloud offers something for every travel style. From solo travelers and couples looking to hit the road, to families ready to make memories that will last a lifetime, Flying Cloud is a travel dream come true. Explore this versatile lineup and learn why it's Airstream's most popular travel trailer line.



Exterior Features

Timeless style, premium components, and hand-made craftsmanship combine to create the world's most iconic travel trailer. Named in honor of Airstream founder Wally Byam's love of the sea and inspired by an 19th century clipper ship, Flying Cloud is built for hitting the road in search of epic travel experiences. The curved shape of the riveted aluminum shell slips efficiently through the wind while expertly designed storage areas let you bring along all the gear your adventure requires.

Explore more features the Flying Cloud has to offer



Shade yourself from the sun and expand your living space



Exterior storage for cables, cords, hoses, and camping essentials



Easily navigate into campsites





Efficiently cool the cabin and provide comfort



Harvest the energy of the sun for off-grid adventures



Stainless steel rock guards and solar window protectors deflect road debris



Specifications	23FB	25FB	27FB	28RB	30FB Bunk	30FB Office
Exterior Length	23 ft. 11 in.	26 ft. 2 in.	28 ft. 2 in.	28 ft. 2 in.	31 ft. 2 in.	31 ft. 2 in.
Exterior Width	8 ft.	8 ft. 5.5 in.	8 ft. 5.5 in.	8 ft. 5.5 in.	8 ft. 5.5 in.	8 ft. 5.5 in.
Interior Width	7 ft. 7 in.	8 ft. 1 in.	8 ft. 1 in.	8 ft. 1 in.	8 ft. 1 in.	8 ft. 1 in.
Exterior Height with A/C	9 ft. 6.5 in.	9 ft. 7 in.	9 ft. 7 in.	9 ft. 7 in.	9 ft. 7 in.	9 ft. 7 in.
Interior Height with A/C	6 ft. 6.5 in.	6 ft. 7 in.	6 ft. 7 in.	6 ft. 7 in.	6 ft. 7 in.	6 ft. 7 in.
Hitch Weight with LP & Batteries (lbs.)	500	860	850	860	900	900
Unit Base Weight with LP & Batteries (lbs.)	5,000	5,650	5,950	5,900	6,700	6,700
Maximum Trailer Capacity GVWR (lbs.)	6,000	7,300	7,600	7,600	8,800	8,800
Net Carrying Capacity (lbs.)	1,000	1,650	1,650	1,700	2,100	2,100
Fresh Water Tank (gal.)	37	39	39	39	53	53
Gray Water Tank (gal.)	37	39	39	37	40	40
Waste Water Tank (gal.)	17	39	39	35	35	35
Inverter; 12V-110V	2000W	2000W	2000W	2000W	2000W	2000W
30 AMP Service Single Ducted A/C with Heat Pump (BTU)	13,500	15,000	15,000	15,000	15,000	15,000
50 AMP Service Dual Ducted A/C with Heat Pump (BTU)	—	OPT 13,500	OPT 13,500	OPT 13,500	STD 13,500	STD 13,500
Ducted Furnace (BTU)	18,000	30,000	30,000	30,000	30,000	30,000
Solar Charging System with Interior Monitor	OPT 300W	OPT 300W	OPT 300W	OPT 300W	OPT 300W	OPT 300W
Heated Lithium Batteries with Remote Monitoring (only available w/ solar options)	OPT 200Ah	OPT 200Ah	OPT 200Ah	OPT 200Ah	OPT 200Ah	OPT 200Ah
Refrigerator w/ Freezer (12V Electric)	6.8 cu. ft	8 cu. ft	8 cu. ft	8 cu. ft	9.7 cu. ft.	9.7 cu. ft.
_P Gas Stove and Oven (Burners)	3	3	3	3	3	3
Convection Microwave (*Replaces LP Oven)	OPT*	OPT*	OPT*	OPT*	OPT*	OPT*
Microwave (*N/A with Convection Option Selected)	_	_			STD*	STD*
Interior Windows & Skylights	12	17	18	19	19	20
BedroomConfigurations (*Replaces Queen)	Queen 60" x 75" Twin* 34" x 80"	Queen 60" x 75" Twin* 34" x 80" OPT Bunk 31" x 86"	Queen 60" x 75" Twin* 34" x 80" OPT Bunk 31" x 86"	Queen 60" x 75" Twin* 34" x 80"	Queen 60" x 75" Twin* 34" x 80" Lower Bunk 54" x 76" Upper Bunk 53" x 78"	Queen 60" x 75' Twin* 34" x 80" Desk 25" x 60" Conv. Bed 31" x 7
Convertible Dinette, Lounge and Bed	39" x 76"	40"x 96"	40"x 96"	41" x 76"	43" x 76"	43" x 76"
Sleeping Capacity	Up to 4	Up to 6	Up to 6	Up to 6	Up to 8	Up to 6
Midnight Flamingo Package		OPT	OPT	_		





Exterior Features

Semi-Monocoque Aluminum Superstructure	STD
Fluorocarbon Treated UV Protected Aluminum Exterior	STD
Temperature Reducing One Piece White Aluminum Roof	STD
Thermal Barrier Protection Between Interior and Exterior	STD
Seamless Composite Flooring	STD
Handcrafted Welded Extruded Aluminum Window Frames	STD
Tempered Tinted Windows with Double Cam Latching System	STD
Manual ZipDee [®] Patio Awning with Sunbrella [®] Fabric	STD
ZipDee [®] Rear & Roadside Window Awning with Sunbrella [®] Fabric	OPT
LED Dimmable Patio Awning Light	STD
Polished Bumper with Storage	STD
LP (2 – 30 lb. Steel Tanks) with auto 2-stage regulator	STD
Aluminum Removable LP Cover	STD
Multi-Stage Converter with Auto Detect Features	STD
Exterior LP Gas Low Pressure Grill Connection	STD
Solar Front Window Protection	STD
Stainless Steel Front Stone Guard Protection	STD
Exterior Shower with Hot & Cold Water	STD
Lockable Fresh Water Tank Inlet	STD
City Water Inlet with Water Pressure Regulator	STD
Waste Tank Flush Inlet	STD
Hand Painted Chassis	STD
Torsion Axle with Shock Absorbers	STD
Powered Hitch Jack with Light	STD
4 Manual Heavy Duty Stabilizer Jacks	STD
Goodyear [®] Endurance [®] ST225/75R15 Tires, Balanced	STD
Stylized Aluminum Wheels	STD
Nev-R-Lube [®] Sealed Bearings	STD
Nev-R-Adjust [®] Brakes	STD
Spare Tire – Full Size	STD
Solar Pre-wire (Rooftop & Front Access Points)	STD
300W Solar Charging System with Interior Monitor	OPT

Lithium Batteries (2) 100Ah (only available with solar options)	0
SmartPlug [®] 30 Amp Shore Power Inlet w/ Cord (50 Amp w/ Dual AC)	S
SmartPlug [®] TV & Internet Inlets (Coax and Ethernet)	S
Rear View Monitoring System	S
Dedicated Waste Hose Storage	S
Custom Aluminum Handcrafted 26 in. Wide Entry Door with Window	S
Aluminum Entry Door Handle	S
Unique Front Door Key with Heavy Duty Deadbolt	S
Cast Aluminum Door Hinges	S
Airstream Custom Aluminum Entry Step	S
Aluminum Rear Hatch with Screen (25FB and 27FB only)	0
LED Entrance Light	S
LED Tank Service Light	S
LED Storage Compartment Light	S
Cast Aluminum LED Tail Lights	S
License Plate Bracket with LED Light	S
Enclosed Aluminum Insulated Heated Underbelly	S
Internally Routed A/C Condensation Drain Line to Wheel Well	S

Interior Features

Complete Aluminum Interior Walls and Ceiling	S
Quietstream™ A/C with Heat Pump & Electronic Thermostat	S
Exhaust Fan with Thermostat & Automatic Rain Sensor	S
Probeless Tank Monitoring System	S
Premium Environmental Friendly Insulation	S
Handcrafted Aluminum Screen Door with Guards	S
Panoramic Front Windows with Blackout Shades	S
Handcrafted Marine-Grade Lite-Ply Laminated Cabinetry	S
Seamless Vinyl Flooring	S
LED Interior Lighting with Dimmer	S
Overhead Storage with Soft Close Hinges	S
Tankless On Demand LP Water Heater	S
Inverter; 2000W 12V-110V	S
Coat & Key Hooks	S

Airstream Connected Pre-wire	STD
Bring Your Own Device HDMI Connectivity	STD
12v USB-A and USB-C Ports	STD
Pop Up 110v USB and Standard Outlets (Office Only)	STD

Galley, Dinette, and Lounge Features

3 Burner Stove and Oven (LP Gas)	STD
Baraldi [®] Cooking Vent with Light	STD
Adjustable Powered Desk/Work Area with Chair	OPT
Laminate Galley Top	STD
Stainless Steel Sink	STD
Laminate Dinette Top	STD
Ultraleather [®] Lounge and Dinette Seating	STD
Dinette Converts to a Lounge & Sleeping Ac- commodations	STD
Pull out Lounge for Sleeping Accommodations (Models with Lounge)	STD
Flatware Organizer	STD
JL Audio [®] Stereo with Bluetooth [®] Connectivity and 4 Speakers	STD
Surround Sound and Subwoofer	STD
27" 12V DC Smart TV with Bluetooth [®] (N/A 23FB)	STD*
Aluminum Roller Blinds	STD
Delta [®] Faucet	STD

Bedroom Features

Choice of Either Queen or Twin Beds	STD
Front Cross Bunk Bed; Ladder only available w/ Twin (25FB 27FB only)	OPT
Pillow Top Memory Foam Mattress	STD
Quilted Bedspread	STD
Decorative Throw Pillows	STD
Sleeping Pillows	STD
Reading LED Lights	STD
Under Bed Storage	STD
Overhead Storage with Heavy Duty Hinges	STD
Wardrobe with Hanging Bar	STD
24" 12V DC Smart TV with Bluetooth®	STD
Blackout Curtain(s)	STD

Bathroom Features

Rem Off	ovable Hand Held Shower Head with Shut
Porc	elain Toilet
Lavy	Sink
Roof	Vent/Fan
Towe	el Bar/Ring
Retra	actable Clothes Line in Shower
Delta	a® Faucet

Additional Features

Airstream Logo Entrance Mat
Fire Extinguisher
Emergency Manual Crank for Powered Hitch Jack
LP, Smoke & Carbon Monoxide Detectors
Built In Winterization Kit
TRA Certified Green: Emerald Status (Highest Rating)
3 Year Airstream Limited Warranty (Transferable)
3 Year 24/7 Coach-Net [®] Roadside Assistance
1 Year Airstream Club Explorer Membership

* N/A in 23FB

STD
STD

S	ST.	D
S	;Т	D
S	зT	D
S	ST.	D
S	ST.	D
S	Γ	D
S	ST.	D
S	ЗT	D
S	ST	D



The Midnight Flamingo Package

Now in 2025, Flying Cloud gets another incredible optional upgrade that lets you tailor the Airstream experience to your particular travel style. Available in Flying Cloud

Exterior Height with A/C and Lift Kit	10'
Unit Base Weight with LP & Batteries (lbs.)	6150 6450
Hitch Weight with LP & Batteries (lbs.)	910 900
Maximum Trailer Capacity GVWR (lbs.)	7300 7600
Net Carrying Capacity (lbs.)	1150 1150
50 AMP Service Dual Ducted A/C with Heat Pump	STD
300W Solar Charging System with Interior Monitor	STD
200Ah Heated Lithium Batteries with Remote Monitoring	STD
Aluminum Rear Hatch with Screen	STD
3" Lift kit for added ground clearance	STD
Blackout Stylized Aluminum Wheels	STD
3" Lift kit for added ground clearance	STD
Durable Black Protective Coated Bumper with Storage	STD
Durable Black Protective Coated Bumper with Storage	STD
Removeable Durable Black Protective Coated LP Cover	STD
Black Accented Beltline and Rubrail	STD
Manual ZipDee® Patio Awning with Flamingo Embroidery	STD
ZipDee® Rear & Roadside Window Awning with Sunbrella® Fabric	STD
Unique Commemorative Badging	STD



Klipsch® Stereo with Bluetooth® Connectivity and Four Speakers	10'
Black Accent Hardware and Fixtures	STD
Midnight Blackout Curtains	STD
Woven Charcoal Lounge and Dinette Seating	STD
Charcoal Bedspread	STD



More Information

With more floor plans than any other Airstream, Flying Cloud is already one of the most versatile model lines we offer. Expanded optional features allow owners to tailor their Flying Cloud to their particular needs with extra sleeping space, rooftop solar panels, additional window awnings, and the popular rear hatch option.

- Optional front bunk adds extra sleeping space for little ones and convenient, accessible storage when not in use.
- Optional rear hatch opens to allow for easy gear loading and unloading. Bring along bikes, kayaks, and everything else your travel requires.









How It's Made

Informed by more than 90 years of quality craftsmanship and expert design, Airstream travel trailers are hand-made in Jackson Center, Ohio. Only the best materials are used – from seamless, waterproof composite flooring, to the hardware and finishes we use to build our cabinetry, to the rivets and aluminum that form the shell. In building our world-famous travel trailers, we rarely do things the easy way. That's why an Airstream travel trailer can last a lifetime – or more – and be passed down from generation to generation for years of enjoyment.

Schedule a factory tour.


Find your local dealer.











5 Multi-point quality inspection before heading to customers





AIRSTREAM[®]

1001 West Pike Street, P.O. Box 629 Jackson Center, OH 45334 USA 937-596-6111



Product information, specifications, and photography in this brochure were as accurate as possible at time of printing. Photographs may contain some features that are optional on your vehicle. Since we continually strive to improve our products, actual products may differ. Prices and specifications are subject to change without notice. All capacities are approximate and dimensions are nominal. Some features or options may be different or unavailable in other countries. WARNING – The recreational vehicle weight must remain within the manufacturer's specified chassis weight limit. Do not overload the recreational vehicle through the addition of water, options, cargo or otherwise. Your safety depends on not overloading the trailer, axles, and tires. AIRSTREAM[®], the Airstream travel trailer trade dress, and all related model names, slogans, logos, trade dress, and trademarks are owned or used under license by Airstream, Inc. All other trademarks are owned by their respective owners.

Colton RV & M 3122 Niagara Falls Blvd North Tonawanda, NY 14 (716) 694-0188 www.ColtonRV.com

Colton RV & Marine 3443 Southwestern Blvd Orchard Park, NY 14127 (716) 957-3250 www.Coltonrv.com





