











# HUNTINGTON



Wood










Floor

MODERN FARMHOUSE









Main Fabric

Furniture

Furniture

# Jayco GREYHAWK

27U OPTIONS: A, B, C



ONC

MICHO OHC

DINTE

TO X 76

NING BED

COUNTERIND

EXTENSION

SWIFE LIGHTING

BOWER

MED

WARD

WARD

SS ANNING

30X OPTIONS: A, B, C

30Z OPTIONS: B, D

OPTIONS: A, B, C



ORESSER

30 x 8
SHOWER

OUEN RED

OUT TALAMARIN SOUT FERIOD

WARD

MO

LINE CHERWY 50 T FRIDE

MCRO

OHC

S.F. AWNING

31F OPTIONS: A, B, C

OPTIONS





# **EXTERIOR SELECTIONS**



Aurora Full-Body Paint



Galactic Full-Body Paint



Cameo Full-Body Paint



Standard Graphics Package

# **STANDARDS & OPTIONS**

## **CUSTOMER VALUE PACKAGE**

JRIDE® PLUS: Computer-balanced driveshaft, Koni® FSD shocks, heavy-duty rear stabilizer bar, standard front stabilizer bar, Hellwig® helper springs, rubber isolation mounts

Automatic hydraulic leveling jacks

Frameless windows

Electric patio awning with LED lights

15,000 BTU A/C with heat pump

1,000-watt inverter

Sony® infotainment center with Apple® CarPlay  $^{\text{TM}}$  and

Android Auto™

Backup and side-view cameras

LED HD Smart Fire TV in living area

LED TV in bedroom

### DRIVING

Ford® E-450 chassis

GVWR- 14,500 lb.

GCWR-22,000 lb.

7.3L V-8 350 HP engine with 468 ft.-lb. torque

6-speed TorqShift® series transmission with overdrive

210-amp alternator

E-rated highway tires- LT225/75R16

Tire pressure monitoring system (TPMS)

Power anti-lock brakes with power steering

7,500 lb. hitch with 750 lb. tongue capacity and 7-pin plug

12V chassis battery

55 gal. fuel tank

Chrome, heated, remote-controlled, side-view mirrors

Swivel driver and passenger seats (N/A 30X)

Driver and passenger airbags

Power windows and door locks

Tilt steering wheel

A/C and cruise control

Auxiliary start switch

Privacy curtains for cab area

# **EXTERIOR**

StrongholdVBL™ roof, floor and sidewalls

Bead-foam insulation (R-24 max roof, R-9 max floor,

R-5 max walls)

One-piece, seamless, fiberglass front cap

One-piece fiberglass roof

Fiberglass running boards and transition wings

Fiberglass exterior walls with vinyl graphics

Remote keyless cab entry

Entrance door with industry's largest travel-view window

Electric-powered entrance step with integrated house

battery compartment

12V house battery

190W solar panel with dual controller with second

house battery

(2) high-output, marine-grade exterior speakers

Slideout cover awnings

Lockable storage compartments with metal slam latches

Heated holding tanks (12V pads)

16.5 gal. propane tank (56 lb.)

LP quick-connect hookup

Exterior utility center

Winterization drain system

Black tank flush

Outside shower

12V demand water pump

Onan® 4,000-watt MicroQuiet™ gas generator with

auto-changeover

Transfer switch with reverse polarity protection

30-amp electrical service

Flush-mount LED marker lights

Third brake light

Porch light

Roof ladder (N/A 30Z)

4 in. bumper-tube with sewer hose storage

### INTERIOR

84 in. interior ceiling height with padded vinyl ceiling

High-intensity, recessed LED ceiling lights

LED-lit, hardwood fascia

Hardwood cabinet doors and drawers

Ball-bearing drawer guides

Jayco-exclusive, easy-operation legless dinette table

2-point lap safety belts in all designated seating locations

Interior command center

Blackout night roller shades

31,000 BTU auto-ignition furnace

6 gal. gas/electric DSI auto-ignition water heater

Prep for satellite dish

Cable TV hookup with RG-6 coax

Winegard 2.0 Wi-Fi/4G antenna

8 cu. ft., flush-mount, double-door refrigerator

Furrion® all-in-one cooktop and oven

Residential-size microwave

Integrated stainless steel kitchen sink with cutting board

and grate sink cover

LED-lit, pressed countertops

Flip-up countertop extension (select models)

Decorative kitchen backsplash

Pop-up charging station with 110V outlet and USB plugs

Water filtration system

Shower with decorative surround, glass door, skylight and light

Stainless steel bathroom sink

Toilet with foot flush

Powered roof vent in bathroom with wall switch

Walk-around queen-size bed with bedspread and nightstands

Under-bed storage (select models)

Large wardrobes

Overhead bunk with 750 lb. capacity and safety net with

300 lb. capacity

Bunks with industry-exclusive 300 lb. capacity each (31F)

Smoke alarm

Carbon monoxide detector

# OPTIONS

Dual A/C units with power management system

12 cu. ft. refrigerator (27U, 29MV, 30X, 31F)

Theater seating (27U, 29MV, 30X, 30Z, 31F)

Front entertainment center with 39 in. LED HDTV (N/A 30Z)

Front overhead storage ILO overhead bunk (30Z)

(2) 24 in. LED TV's in bunk area (31F)

Aluminum rims

Folding windshield sun shade





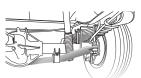
# **COMPUTER-BALANCED DRIVESHAFT**

Ensures smooth and efficient power transfer to the wheels



# **KONI® SHOCK ABSORBERS**

Controls bounce and sway when driving over expansion joints and rough roads



# **HEAVY-DUTY REAR STABILIZER BAR**

A larger bar and polyurethane bushings, instead of rubber, transfer power faster for extra support, more stability and easier handling



# STANDARD FRONT STABILIZER BAR

Reduces the body roll of a vehicle during cornering or over road irregularities



# HELLWIG® HELPER SPRINGS

Work with the chassis' existing springs to give the RV more support, improving stability under heavy loads



# RUBBER ISOLATION MOUNTS

Positioned near the tires to absorb road shock, dampen noise and minimize vibrations

FLOORPLAN	GVWR (Ibs.)	GCWR (lbs.)	WHEEL BASE	OVERALL LENGTH	EXTERIOR HEIGHT WITH SATELLITE AND A/C	EXTERIOR WIDTH	INTERIOR HEIGHT	FRESH WATER CAPACITY (gal.)	GRAY WASTE WATER CAPACITY (gal.)	BLACK WASTE WATER CAPACITY (gal.)
27U	14,500	22,000	195"	29′ 11″	11′ 8″	100"	84"	43	41	31
29MV	14,500	22,000	223"	32′6″	11′ 8″	100"	84"	47	41	32
30X	14,500	22,000	223"	32'6"	11′ 8″	100"	84"	47	41	31
30Z	14,500	22,000	223"	32′6″	11′ 8″	100"	84"	44	41	31
31F	14,500	22,000	223"	32'6"	11′ 8″	100"	84"	47	41	31



OPTIONS

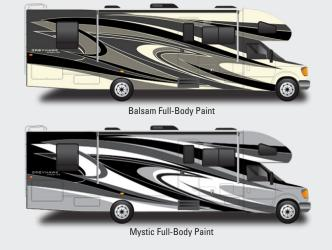




31FP OPTIONS: A



# **EXTERIOR SELECTIONS**





# **STANDARDS & OPTIONS**

# **CUSTOMER VALUE PACKAGE**

JRIDE® PLUS: Computer-balanced drive shaft, Koni® FSD shocks, heavy-duty rear stabilizer bar, standard front stabilizer bar, Hellwig® helper springs, rubber isolation mounts

One-piece, seamless, fiberglass front cap

Automotive-bonded, panoramic window in front cap with power shade

Automatic hydraulic leveling jacks

Frameless windows

Exterior LED TV with high-output, marine-grade

exterior speakers

Electric patio awning with LED lights

1,000-watt inverter

Sony® infotainment center with Apple® CarPlay™ and Android Auto™

Backup and side-view cameras

LED HD Smart Fire TV in living area

LED-lit, solid-surface kitchen countertops

LED TV in bedroom

## **DRIVING**

Ford® E-450 chassis

GVWR-14,500 lb.

GCWR- 22,000 lb.

7.3L V-8 350 HP engine with 468 ft.-lb. torque

6-speed TorqShift® series transmission with overdrive

210-amp alternator

E-rated highway tires- LT225/75R16

Tire pressure monitoring system (TPMS)

Power anti-lock brakes with power steering

7,500 lb. hitch with 750 lb. tongue capacity and 7-pin plug

12V chassis battery

 $55\,gal.\,fuel\,tank$ 

Chrome, heated, remote-controlled, side-view mirrors

Swivel driver and passenger seats (N/A 30X)

Driver and passenger airbags

Power windows and door locks

Tilt steering wheel

A/C and cruise control

Auxiliary start switch

Privacy curtains for cab area

# **EXTERIOR**

StrongholdVBL™ roof, floor and sidewalls

Bead-foam insulation (R-24 max roof, R-9 max floor,

R-5 max walls)

One-piece, crowned fiberglass roof

Fiberglass running boards and transition wings

 $Fiber glass\ exterior\ walls\ with\ partial\ paint$ 

Remote keyless cab entry

Entrance door with industry's largest travel-view window

Electric-powered entrance step with integrated house

battery compartment

12V house battery

190W solar panel with dual controller and second

house battery

Slideout awning covers

Lockable storage compartments with metal slam latches

Heated holding tanks (12V pads)

16.5 gal. propane tank (56 lb.)

LP quick-connect hookup

Exterior utility center

Winterization drain system

Black tank flush

Outside shower

12V demand water pump

Onan® 4,000-watt MicroQuiet™ gas generator with

auto-changeover

Transfer switch with reverse polarity protection

30-amp electrical service

Flush-mount LED marker lights

Third brake light

Porch light

4 in. bumper-tube with sewer hose storage

# **INTERIOR**

Custom-molded ABS surround in cab-over area

Overhead bunk with 750 lb. capacity and safety net with 300 lb. capacity

84 in. interior ceiling height with padded vinyl ceiling

High-intensity, recessed LED ceiling lights

LED-lit hardwood fascia

Hardwood cabinet doors and drawers

Ball-bearing drawer guides

Jayco-exclusive, easy-operation legless dinette table

2-point lap safety belts in all designated seating locations

Interior command center

Blackout night roller shades

15,000 BTU A/C with heat pump

31,000 BTU auto-ignition furnace

Girard® tankless LP water heater

Prep for satellite dish

Cable TV hookup with RG-6 coax

Winegard 2.0 Wi-Fi/4G antenna

8 cu. ft., flush-mount, double door refrigerator

Furrion® all-in-one cooktop and oven

Residential-size microwave

Integrated stainless-steel kitchen sink with solid-surface covers

Flip-up countertop extension (select models)

Decorative kitchen backsplash

Pop-up charging station in kitchen with 110V outlets and

USB ports

 $Water\,filt ration\,system$ 

Shower with decorative surround, glass door, skylight and light

Stainless steel bathroom sink

Porcelain toilet with foot flush

Powered roof vent in bathroom with wall switch

Walk-around queen-size bed with bedspread and nightstands

Powered roof vent in bedroom with wall switch

Under-bed storage (select models)

Large wardrobes

Bunks with industry-exclusive 300 lb. capacity each (31FP)

Smoke alarm

Carbon monoxide detector

# **OPTIONS**

Dual A/C units with power management system

12 cu.ft. refrigerator

Theater seating (29MVP only)

(2) 24 in. LED TV's in bunk area (31FP)

Aluminum rims

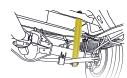
Folding windshield sun shade





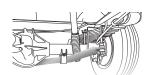
# **COMPUTER-BALANCED DRIVESHAFT**

Ensures smooth and efficient power transfer to the wheels

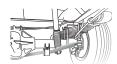


# **KONI® SHOCK ABSORBERS**

Controls bounce and sway when driving over expansion joints and rough roads



HEAVY-DUTY REAR STABILIZER BAR A larger bar and polyurethane bushings, instead of rubber, transfer power faster for extra support, more stability and easier handling



## STANDARD FRONT STABILIZER BAR Reduces the body roll of a vehicle

Reduces the body roll of a vehicle during cornering or over road irregularities



HELLWIG® HELPER SPRINGS
Work with the chassis' existing springs
to give the RV more support, improving
stability under heavy loads



# RUBBER ISOLATION MOUNTS

Positioned near the tires to absorb road shock, dampen noise and minimize vibrations

FLOORPLAN	GVWR (Ibs.)	GCWR (lbs.)	WHEEL BASE	OVERALL LENGTH	EXTERIOR HEIGHT WITH SATELLITE AND A/C	EXTERIOR WIDTH	INTERIOR HEIGHT	FRESH WATER CAPACITY (gal.)	GRAY WASTE WATER CAPACITY (gal.)	BLACK WASTE WATER CAPACITY (gal.)
29MVP	14,500	22,000	223"	32′6″	11′ 8″	100"	84"	47	41	32
30XP	14,500	22,000	223"	32'6"	11′ 8″	100"	84"	47	41	31
31FP	14,500	22,000	223"	32'6"	11′ 8″	100"	84"	47	41	31









# BIRCH









NORWAY





Main Fabric



Furniture



Main Fabric

Furniture

# THE JAYCO DIFFERENCE



- 1. One-piece seamless fiberglass front cap for increased durability and protection
- 2. 82" x 30" automotive-bonded panoramic windshield in front cap (Prestige models only)
- 3. 750 lb. overhead bunk capacity offers nearly 250 lbs. more than the industry average for greater safety and peace of mind
- 4. Integrated electric step maximizes ground clearance and floor space
- 5. Integrated third brake light improves safety on the road
- 6. Seatbelts in every designated seating position
- 7. Frameless windows make exterior maintenance easier than ever and give the unit a sleek, modern look
- 8. Stronghold VBL™ vacuum-bonded, laminated floor, sidewalls and roof



# TRAVEL WITH CONFIDENCE • NO ONE OFFERS A BETTER WARRANTY

At Jayco, we build our RVs to handle every adventure, then back them with our industry-leading 2+3 limited warranty. Our 2-year limited warranty has you covered for 2 camping seasons. That's 730 days. In addition, our 3-year structural limited warranty has you covered for 3 camping seasons or 1,095 days. You won't find a better limited warranty in the business, because the only strings that we attach are those that deliver the ultimate in reliability. That's the Jayco difference. So go explore. For a copy of our 2-year limited + 3-year structural limited warranty with complete terms and conditions, please contact your local Jayco dealer.

# Meet your Jayco Dealer

Colton RV & Marine 3122 Niagara Falls Blvd North Tonawanda, NY 14120 (716) 694-0188 www.ColtonRV.com Colton RV & Marine 3443 Southwestern Blvd Orchard Park, NY 14127 (716) 957-3250 www.Coltonry.com





Some specs at the time of print may include estimates.
For the most updated information, please visit
Jayco.com/greyhawk or jayco.com/greyhawk-prestige

# Jayco, Inc. | P.O. Box 460 | Middlebury, IN 46540

See dealer for further information and prices. All information in this brochure and on www.jayco.com is the latest available at the time of publication approval. Jayco reserves the right to make changes and to discontinue models without notice or obligation. Photography may show optional equipment or props used for decoration purposes only. RVs built for sale in Canada may differ to conform to Canadian codes. JAYCO and the JAYCO BIRD IN FLIGHT are registered trademarks of Jayco, Inc. Printed in USA 10/21 @2021 Jayco, Inc. 257067

Jayco - Part of the Jayco Family of Companies