

TRANSCEND XPLOR

TRANSCEND

Choosing a Transcend travel trailer means embracing a journey with a brand committed to quality, innovation, and value. Our lineup features three distinct series, each designed to cater to your unique travel needs. The Transcend One is our single-axle, entry-level base model, perfect for those new to RVing who seek simplicity and reliability. Stepping up, the Transcend Xplor offers an evolution of the original Xplor, providing enhanced features and rugged capabilities for the adventurous spirit. At the pinnacle, the Transcend series represents our premium segment, delivering luxurious amenities and spacious interiors. By choosing Transcend, you're investing in a travel trailer that guarantees dependability, cutting-edge design, and exceptional value, ensuring every trip is packed with unforgettable experiences and lasting memories.

TOP FEATURES



Entertain both indoors or outdoors



Exterior Quad Seal Technology

Reliable, convenient power



Interior & Exterior Magnetic Door Catches

Ensure doors stay securely closed



Built-In Paper Towel Holder

Make clean-up a breeze



Heated & Enclosed Underbelly w/ Direct Ducting

Stay warm and protected in any weather



Enjoyable travel for both you and your furry

companions

Pet Friendly



Industry Leading Solar Connectivity w/ Inverter Prep

Enjoy off-grid adventures with sustainable energy



Minimum 60x80 Residential Oueen Bed

(King Available on Transcend floorplans)

Sleep like royalty

PROUD PARTNERS







FURRION

TIRE AND WHEEL BALANCING

Improve fuel efficiency and reduce tire wear

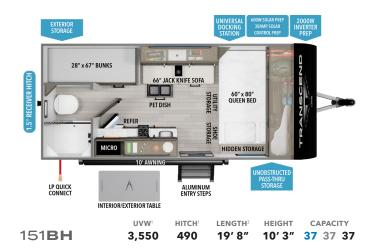
JBL SPEAKER SYSTEM

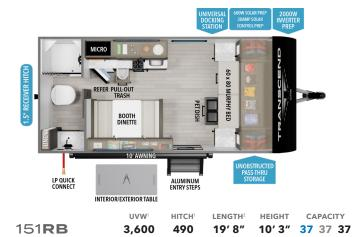
Crystal-clear audio and powerful bass

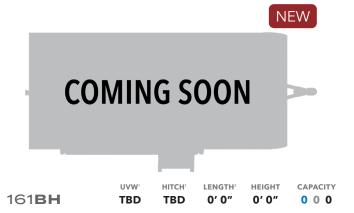
GOPOWER!® SOLAR PACKAGE

Enjoy off-grid adventures with sustainable energy FURRION APPLIANCE PACKAGE

Sleek design meets topnotch performance













UVW' HITCH' LENGTH' HEIGHT CAPACITY


20MKX 5,397 517 24'11" 11' 56 39 39



22**RBX**UVW' HITCH' LENGTH' HEIGHT CAPACITY
5,749 537 26'10" 11' 56 78 39

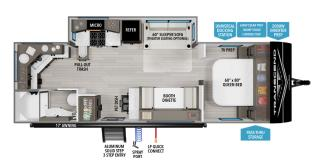


23BHX TBD TBD 0'0" 0' 0 0 0




UVW' HITCH' LENGTH: HEIGHT CAPACITY

24BHX 5,756 583 29'11" 11' 56 78 39



UVW' HITCH' LENGTH' HEIGHT CAPACITY

25MLX 6,335 630 29'9" 11' 56 57 39



UVW' HITCH' LENGTH' HEIGHT CAPACITY
26BHX 6,505 635 30'11" 11' 56 78 39



UVW' HITCH' LENGTH: HEIGHT CAPACITY

26RBX TBD TBD 31'6" 11' 56 78 39



FOR MORE INFORMATION SCAN THE QR CODE USING YOUR MOBILE PHONE CAMERA APP





HITCH1

668

6,456

245**RLT**

LENGTH²

30'8"

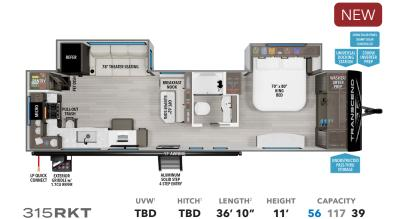
11'


CAPACITY

56 78 39











HITCH1

 \textbf{LENGTH}^2 295**QBT** 7,383 803 35' 11" 11' 56 78 39

335**BHT**

9,400 1,046

UVW

LENGTH² 37' 3"

HEIGHT 11'

CAPACITY 56 117 39









You'll find that your experience with GDRV is different.

With quality at the foundation of everything we do, we do more. We pay attention to detail, we focus more on our customers, we perform more rigorous inspections, we have better coverage with our warranties and we hire more experienced craftsmen.

When it comes down to it, we do more of what matters so that you can have the experience of a lifetime, every time.

Go beyond just camping. Have an adventure. Take that trip of a lifetime. We'll be there with you every step of the way.

MORE OF WHAT MATTERS

QUALITY

Quality checkpoints during manufacturing

Final finish inspection

Pre-Delivery Inspection (PDI) area where all coaches are put through a rigorous 300+ point inspection checklist before shipping to a dealer

SERVICE

State of the art service center

A Service Response Team (SRT) in the field

Expansive dealer network

The best warranty coverage in the industry



COMMUNITY

38 Rallies a year across the US and Canada. Each rally has opportunities to volunteer in the community, learn at seminars, have work done on your coach and have fun with the GDRV family!

TO SCHEDULE A FACTORY TOUR VISIT OUR WEBSITE!

REV 8.8.2