REFLECTION

FIFTH WHEELS & TRAVEL TRAILERS

ION









EFLECTO

ARCTIC 4-SEASONS PROTECTION PACKAGE



Note: Testing was performed in a temperature controlled chamber, with temperatures ranging from 0° fo + 100°F, and does not account for variables such as wind, humidity, and altitude. Due to the number of potential variables, temperatures reported during testing may differ from temperatures achieved during actual use of the unit in nature.



Reflection's design has been put to the test in extreme temperatures ranging from ZERO to 100+ degrees. Third party extreme cold testing showed that the Reflection remained functional and achieved very comfortable temperatures.

CONTROL IN THE PALM

MONITORING SYSTEM

Tire-Linc now comes standard on

REAL-TIME DIAGNOSTICS

you of system status, low battery

Compass Connect can notify

voltage, and leveling issues

all Reflections and connects to

Compass Connect App

TIRE PRESSURE & TEMPERATURE

OF YOUR HAND.

MAXIMUM HEATING POWER

A high performance furnace and fireplace combine to deliver 35,000 BTU's or more of heating power.[†] †(Model Specific)

MAXIMUM FUNCTION

Heated Holding Tanks and Enclosed Low Point Drains Heated Utility Center & Storage Bay Dual Attic Vents Enclosed Gate Valves

Thermostatically Controlled 12V Tank Heaters



CONTROL YOUR RV

Control lighting, slide-outs, leveling and awnings from the palm of your hand



Receive custom notifications such as maintenance reminders and tips on your RV



INSIGHT CAMERA

128° wide-angle rear view camera with adjustable angle, pan and zoom options. Connects via Wi-Fi and can stream on your mobile device or LCD Display (sold separately).

RAISING THE BAR IN CUSTOMER SERVICE 3 YEAR STRUCTURAL WARRANTY

LIMITED STRUCTURAL WARRANTY

Every Grand Design RV is backed with a class leading 3-year limited structural warranty.

COMPONENT SUPPLIER WARRANTIES

By selecting suppliers with similar philosophies, many components used on our coaches also carry an extended warranty through the component manufacturer. **TIRE WARRANTY**

(5 Years w/12 Month no questions asked replacement for manufacturer defects)

CHASSIS (3 Years) (Main Steel Frame, Steel Frame Outriggers and Cross Members)

AXLES (5 Years)

EXTERIOR GRAPHICS (5 Years) ROOF COVERING (18 Years)



HOMPASS



UVW HITCH LENGTH² HEIGHT CAPACITY 297**RSTS** 8,238 882 33' 11" 11' 6" 54 86 43



UVW HEIGHT HITCH LENGTH² CAPACITY 312BHTS 9,432 1,044 37' 4" 11' 8" 54 86 43



315**RLTS**

9,443 1.099

LENGTH² HEIGHT HITCH 37' 11" 11' 8"







FLOORPLANS





CONSTRUCTION

FOR MORE INFORMATION SCAN THE OR CODE USING YOUR MOBILE PHONE CAMERA APP



BUILD & PRICE

TRAVEL TRAILERS



GOODYEAR **ENDURANCE TIRES**



UNIVERSAL **DOCKING STATION**



30" STAINLESS STEEL MICROWAVE



UNOBSTRUCTED PASS-THRU STORAGE



TOP FEATURES

50AMP CHARGE CONTROLLER & INVERTER PREP



MAXIMUM HEADROOM



165W SOLAR PANEL



WASHER/DRYER PREP



10 OR 16 CU FT **12V FRIDGE** (FLOORPLAN SPECIFIC)



DUCTLESS "EVENFLOW" **HEATING SYSTEM** (NO VENTS IN FLOOR)







Reflection 150 Series 295RL w/Turning Point Pin Box engaged

HIGHLIGHTED FEATURES



MORRYDE CRE3000 SUSPENSION SYSTEM

Smoother towing, improved towability and better protection from damaging road shock



TURNING POINT SWIVEL PIN BOX

90° turning radius without a slider hitch in a 5.5 ft truck bed.



WINEGARD 360+ ANTENNA W/WIFI PREP

All-in-one solution for your Internet, TV, and FM signal needs!



UNIVERSAL DOCKING STATION



ONE-TOUCH AUTO LEVELING



78" THEATER SEATING IPO BOOTH OPTION (278BH ONLY)



DUCTLESS "EVENFLOW" HEATING SYSTEM (NO VENTS IN FLOOR)



UNOBSTRUCTED PASS-THRU STORAGE



2" RECEIVER

HITCH UPGRADE



USB CHARGING STATION

GOODYEAR ENDURANCE TIRES



50AMP CHARGE CONTROLLER & INVERTER PREP



165W SOLAR PANEL

10 cu.fr. | 16 cu.fr.

10 OR 16 CU FT 12V FRIDGE (FLOORPLAN SPECIFIC)

TOP FEATURES









226RK 7,204 1,190 26' 11" 12' 0" 56 71 39







280RS 8,566 1,384 30'11" 12' 56 78 39



278BH 8,345 1,321 32' 11" 12' 56 78 39





TOP FEATURES





MOTION SENSOR LED LIGHTING

GOODYEAR **E-RATED TIRES**



000

00

MAX TURN RADIUS **DOCKING STATION** FRONT CAP



UNOBSTRUCTED PASS-THRU STORAGE



DUCTLESS "EVENFLOW"

HEATING SYSTEM

(NO VENTS IN FLOOR)



11

50 AMP ELECT. SERVICE



CHEF'S KITCHEN 30" STAINLESS MICRO AND



12V FRIDGE (FLOORPLAN SPECIFIC)



MORRYDE CRE3000 SUSPENSION SYSTEM

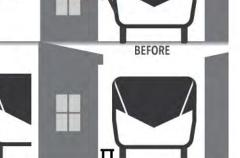
Smoother towing, improved towability and better protection from damaging road shock

Rotating stairs helps keep out **AXISTEP** Rotating stairs helps keep out pesky leaves and other debris from dirtying your RV.

Most competing brands with "flip-up steps" do not have a solution for being able to access the inside of your RV when parked in tight spaces.

HIGHLIGHTED FEATURES

AXISTEP doesn't have this problem. The stairs can easily be detached to allow inside access while stored in compact



AFTER



WINEGARD 360+ **ANTENNA W/WIFI PREP**

All-in-one solution for your Internet, TV, and FM signal needs!



300lb/3000lb

2" RECEIVER

HITCH UPGRADE

CONTROLLER & INVERTER PREP





78" THEATER SEATING IPO BOOTH OPTION (28BH ONLY)

35K 35,000 BTU FURNACE



RESIDENTIAL COOKTOP







LENGTH² HEIGHT³ UVW HITCH CAPACITY 311BHS 11,377 2,316 36' 10" 12' 3" 74 87 87



HITCH LENGTH² HEIGHT³ CAPACITY UVW 303RLS 9,854 1,865 32' 9" 12' 3" 74 87 47





HITCH!

UVW



LENGTH²

HEIGHT³

CAPACITY

UVW HITCH LENGTH² HEIGHT³ CAPACITY 28**BH** 9,198 34' 8" 12' 3" 74 86 43 1,696



 \odot \odot



FLOORPLANS



CONSTRUCTION

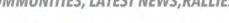
FOR MORE INFORMATION SCAN THE OR CODE USING YOUR MOBILE PHONE CAMERA APP

BUILD & PRICE

 \odot

0

₩O

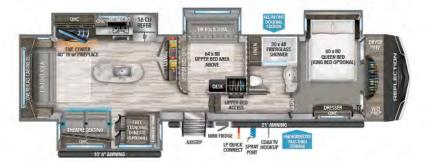


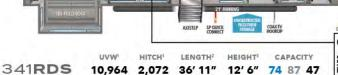






UVW HITCH LENGTH² HEIGHT³ CAPACITY 367BHS 41' 0" 12,552 2,461 12' 8" 74 94 47







HITCH' LENGTH² HEIGHT³ CAPACITY UVW 337**RLS** 10,838 2,185 35' 6" 12' 6" 74 87 47



¹ Based on average weight of the standard build. ² Hitch to rear ³ Listed height does not include 2nd AC.

WE STRIVE FOR NOTHING LESS THAN CUSTOMERS FOR LIFE!



Thank you for taking the time to tour our coach.

We would like to share ts Grand Design RV apart from all other RV manufacturers and why this difference is important to you.

My close friends and I were part of an ownership team at a travel trailer, fifth wheel company that grew to become one of the largest RV manufacturers in the world. While proud of this accomplishment, it became difficult to stay in touch with customers, employees, and ultimately the quality of the final product. It became obvious, there was a better way.

In 2012 we started with a mission to build a better RV company. A company with a culture that desires a long-term, personal connection with customers, employees and dealers – that company became Grand Design RV. Our business model of doing the right thing has led us to many years of unparalleled growth.

At Grand Design we are customer centered and everything we do daily revolves around you. Our goal is simple – continue to lead the industry with quality, innovative products while striving to improve our customers' RV experience before, during and after their purchase. We strive for nothing less than customers for life and I would be honored to personally welcome you to the Grand Design family.

Warmest Regards,

President / CEO / Co-Founder

AWARD WINNER IN ALL 3 CATEGORIES!



TRAVEL TRAILERS

GRAND DESIGN RV



FIFTH WHEELS



TOY HAULERS



Everything we do at our company is designed to build long-term value in what we offer our customers, "More features and superior value for your dollar."

CUSTOMER CENTERED

Our focus, from the very first day we opened our doors, revolves around our customers. Your satisfaction is our future. GDRV4Life!

STAYING CONNECTED

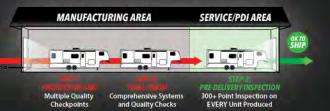
Magic happens when the CEO and Senior Management actively work with the production facilities to help build the team and develop products.

EXPERIENCED WORKFORCE

Our local workforce has been hand-picked and has an excellent reputation for second-to-none industry craftsmanship.

RAISING THE QUALITY BAR

We put every Grand Design RV through a series of quality inspection gates during the manufacturing process. Once completed, the unit undergoes a comprehensive "final finish" inspection. At this point, most manufacturers ship their coaches to the dealer for retail sale. We aren't most manufacturers. Every one of our coaches is moved to a PDI (Pre-Delivery Inspection) area where they are put through a rigorous 300+ point inspection checklist. It is only after this PDI that we certify a unit ready to ship to our dealers.



SUPERIOR SERVICE

Anything built by humans that travels down the open road is subject to issues. It's how those issues are addressed that makes Grand Design so special to our owners. Visit the independent owners page on Facebook (Grand Design RV Owners) and see for yourself. We take care of our customers after the sale. An informed customer will be a Grand Design customer!

CLASS LEADING WARRANTY

We back every one of our coaches with a 3-year limited structural warranty.

REV 09.22.21

Colton RV & Marine 3122 Niagara Falls Blvd North Tonawanda, NY 14120 (716) 694-0188 www.ColtonRV.com Colton RV & Marine 3443 Southwestern Blvd. Orchard Park, NY 14127 (716) 957-3250 www.Coltonrv.com

Grand Design RV was created in 2012 and founded by current CEO, Don Clark and brothers Ron and Bill Fenech (Representing over 80 combined years of experience in the RV Industry).

