

AIRSTREAM® Pottery Barn Special Edition

About the Pottery Barn Special Edition

A remarkable collaboration between two beloved brands, the Pottery Barn Special Edition is designed to provide travelers with the experience of traveling while always feeling at home. This 28-foot towable travel trailer is the perfect blend of style, comfort, and functionality, boasting custom furniture inspired by Pottery Barn's best-selling designs and tailored storage solutions to maximize space. With its timeless design and attention to detail, this special edition travel trailer sets a new standard for a well-traveled life.

- Relax on **custom sofa and seating** designed by Pottery Barn.
- The **heirloom-quality solid oak wood dinette table** raises and lowers to convert into extra sleeping space.
- Feel at home with a **deep, stainless steel apron sink** and modern black matte faucet.
- Pottery Barn's best-selling **Emery Linen Curtain Collection** features natural yarn-dyed fibers for more depth and texture.











Pottery Barn Special Edition


There's simply nothing that compares to the Pottery Barn style. Inside an Airstream, it's perfection." **DAVID AND KAITLYN** POTTERY BARN 28RB Owners




Light wood finishes on the cabinetry balance with the farmhouse feel, while Pottery Barn's signature aesthetic informs everything from the flooring to the seating fabric.















Floor Plan Option

Queen or twin beds are optional



28RB Base Weight: 6,825 Exterior Length: 28' 2"

We love the little surprises – from the hidden table inside the sofa arm to the soft goods package that adds comfort and style to an already gorgeous trailer."

VICKI AND MELIDA POTTERY BARN 28RB Owners

We loved the twin bed option. It feels spacious and really opens up the interior." NATALIE AND BRIAN POTTERY BARN 28RB Owners

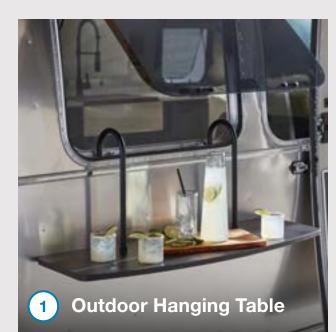


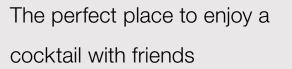
Exterior Features

Inside, you'll enjoy the comfort and versatility of the Pottery Barn-designed cabinetry, seating, and storage. Outside, it's an American icon through and through, with the same riveted aluminum silhouette that's inspired generations of travelers to hit the road. Custom touches like the outdoor hanging table and Pottery Barn Accessory Kit let you set up the perfect patio space under a gorgeous awning that extends and retracts at the push of a button. Sit back, relax, and enjoy watching the setting sun: With the Pottery Barn Special Edition, no matter where you go you feel at home.

Explore more features the Pottery Barn Special Edition has to offer









Pottery Barn commemorative exterior badging

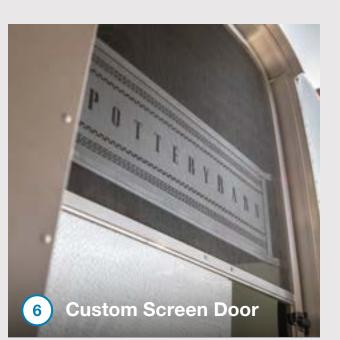


Extends and retracts with the push of a button Quickly cool the interior in relative silence






Rock guards and window covers protect from road debris



Designed to accent the farmhouse decor

2025 TRAVEL TRAILERS (POTTERY BARN SPECIAL EDITION 05 Specifications

	28RB
Exterior Length	28 ft. 2 in.
Exterior Width	8 ft. 5.5 in.
Interior Width	8 ft. 1 in.
Exterior Height with A/C	9 ft. 7 in.
Interior Height with A/C	6 ft. 7 in.
Hitch Weight with LP & Batteries (lbs.)	925
Unit Base Weight with LP & Batteries (lbs.)	6,825
Maximum Trailer Capacity GVWR (lbs.)	7,600
Net Carrying Capacity (lbs.)	775
Fresh Water Tank (gal.)	37
Gray Water Tank (gal.)	34
Waste Water Tank (gal.)	34
Inverter; 12V-110V	2000W
50 AMP Service Dual Ducted A/C with Heat Pump (BTU)	15,000 / 13,500
Ducted Furnace (BTU)	30,000
Solar Charging System with Interior Monitor	300W
Heated Lithium Batteries with Remote Monitoring	200Ah
Refrigerator w/ Freezer (12V Electric)	8 cu. ft. fridge
LP Gas Stove and Oven (Burners)	3
Convection Microwave Oven (*Replaces LP Oven)	OPT*
Interior Windows & Skylights	20
Bedroom Configurations (*Replaces Queen)	Queen 60" x 75" Twin* 34" x 80"
Convertible Dinette to Additional Sleeping	42" x 74"
Sleeping Capacity	Up to 5



Exterior Features

Semi-Monocoque Aluminum Superstructure	STD
Fluorocarbon Treated UV Protected Aluminum Exterior	STD
Temperature Reducing One Piece White Aluminum Roof	STD
Thermal Barrier Protection Between Interior and Exterior	STD
Seamless Composite Flooring	STD
Handcrafted Welded Extruded Aluminum Window Frames	STD
Tempered Tinted Windows with Double Cam Latching System	STD
Powered ZipDee® Patio Awning with Sunbrella Fabric	STD
ZipDee® Rear & Roadside Window Awning with Sunbrella Fabric	STD
LED Dimmable Patio Awning Light	STD
Polished Bumper with Storage	STD
LP (2 – 30 lb. Steel Tanks) with auto 2-stage regulator and sensors	STD
Aluminum Removable LP Cover	STD
Multi-Stage Converter with Auto Detect Features	STD
Exterior LP Gas Low Pressure Grill Connection	STD
Solar Front Window Protection	STD
Stainless Steel Front Stone Guard Protection	STD
Exterior Shower with Hot & Cold Water	STD
Lockable Fresh Water Tank Inlet	STD
City Water Inlet with Water Pressure Regulator	STD
Waste Tank Flush Inlet	STD
Hand Painted Chassis	STD
Torsion Axle with Shock Absorbers	STD
Powered Hitch Jack with Light	STD
4 Powered Heavy Duty Stabilizer Jacks	STD
Goodyear® Endurance® ST225/75R15 Tires, Balanced	STD
Stylized Aluminum Wheels	STD
Nev-R-Lube® Sealed Bearings	STD

Nev-R-Adjust® Brakes	STD
Spare Tire - Full Size	STD
Solar Pre-wire (Rooftop & Front Access Points)	STD
300W Solar Charging System with Interior Monitor	STD
Lithium Batteries (2) 100Ah; Heated with Lockable Compartment	STD
SmartPlug® 50 Amp Shore Power Inlet w/ Cord	STD
SmartPlug® TV & Internet Inlets (Coax and Ethernet)	STD
Rear View Monitoring System	STD
Dedicated Waste Hose Storage	STD
Custom Aluminum Handcrafted 26 in. Wide Entry Door with Window	STD
Aluminum Entry Door Handle	STD
Unique Front Door Key with Heavy Duty Deadbolt	STD
Cast Aluminum Door Hinges	STD
Airstream Custom Aluminum Entry Step	STD
LED Entrance Light	STD
LED Tank Service Light	STD
LED Storage Compartment Light	STD
Cast Aluminum LED Tail Lights, with Reverse Lights	STD
License Plate Bracket with LED Light	STD
Enclosed Aluminum Insulated Heated Underbelly	STD
Internally Routed A/C Condensation Drain Line to Wheel Well	STD

Interior Features

Complete Aluminum Interior Walls and Ceiling	STD
Quietstream™ A/C with Heat Pump & Electronic Thermostat	STD
Exhuast Fan with Thermostat & Automatic Rain Sensor	STD
Probeless Tank Monitoring System	STD
Premium Environmental Friendly Insulation	STD
Handcrafted Aluminum Screen Door with Pottery Barn Guards	STD
Panoramic Front Windows with Blackout Shades	STD
Handcrafted Marine-Grade Lite-Ply Laminated Cabinetry	STD
Seamless Luxury Woven Vinyl Flooring	STD
LED Interior Lighting with Dimmer	STD

Tankless On Demand LP Water Heater	STD
Inverter; 2000W 12V-110V	STD
CZone Digital Switching with Touch Screen Controls	STD
Integrated Smart Functions within the Touch Screen	STD
Airstream Smart Control with App for Apple & Android (US Models)	STD
Airstream Connected Wi-Fi Service (US Models)	STD
Bring Your Own Device HDMI Connectivity	STD
12v USB-A and USB-C Ports	STD

Galley, Dinette, and Lounge Features

3 Burner Stove and Oven (LP Gas)	STD
Baraldi® Cooking Vent with Light	STD
Dupont Corian® Solid Surface Galley Top	STD
Cutting Board Slide Out	STD
Knife Block and Spice Rack	STD
Stainless Steel Sink with Walnut Butcher Block Sink Cover	STD
Custom Hardwood Dinette Top	STD
Pottery Barn Performance Boucle Lounge and Dinette Cushions (Stain Resistant)	STD
Dinette Converts to a Lounge and Sleeping Accommodations	STD
Hidden 'Airplane' Table in Sofa Arm	STD
Lounge Sconce Lighting	STD
Flatware Organizer	STD
Fusion® Stereo with Bluetooth® Connectivity and 4 Speakers; Fusion App, Over-the-Air Software Updates, SiriusXM	STD
Surround Sound and Subwoofer	STD
27" 12V DC Smart TV with Bluetooth®	STD
Roman Shades	STD
Pottery Barn Colossal Handknit Throw	STD
Pottery Barn Airstream Salt & Pepper Set	STD
Pottery Barn Mason Dinnerware: 16 Piece Set	STD
Pottery Barn Mason Flatware: 20 Piece Set	STD
Pottery Barn Marble Cheese Kinves: 4 Piece Set	STD

Bedroom Features

Choice of Queen or Twin AdaptaFlex Memory Foam Mattress	STD
Pottery Barn Queen or Twin Belgian Flax Comforter	STD

Pottery Barn Standard Shams in Belgian Flax	STD
Pottery Barn Queen or Twin Sheet Set and Pillowcases	STD
Decorative Throw Pillows	STD
Sleeping Pillows	STD
Reading LED Lights	STD
Canvas Storage Bins	STD
Wardrobe with Hanging Bar	STD
24" 12V DC Smart TV with Bluetooth®	STD
Blackout Pleated Curtains	STD

Bathroom Features

Removable Moen Hand Held Shower Head Vand and Shower Kit	STD
Reeded Glass Shower Door	STD
Porcelain Toilet	STD
avy Vessel Sink	STD
Bath Sconce Lighting	STD
Round Mirror with Two Shelf Medicine Cabinet	STD
Roof Vent/Fan	STD
owel Bar	STD
Retractable Clothes Line in Shower	STD

Additional Features

Pottery Barn Folding Bistro Table	STD
Pottery Barn Folding Chair Set of Two	STD
Pottery Barn Food-Grade Cutting Board Oil	STD
Pottery Barn Airstream Doormat	STD
Emergency Manual Crank for Powered Hitch Jack	STD
_P, Smoke & Carbon Monoxide Detectors, Fire Extinguisher	STD
Built In Winterization Kit	STD
TRA Certified Green: Emerald Status (Highest Rating)	STD
3 Year Airstream Limited Warranty Transferable)	STD
3 Year 24/7 Coach-Net® Roadside Assistance	STD
1 Year Airstream Club Explorer Membership	STD

SMART Control Technology

Control and monitor your Pottery Barn Special Edition's most important features and amenities from your mobile device – and stay connected to the comforts of home, even when you're far from it. With Airstream SMART Control Technology you can monitor tank levels, control lights, turn on the A/C, and easily find your way back after a long day of adventuring. And with Wi-Fi boost and dedicated 4G LTE data, you'll be able to stay connected even when you're far from home.

- Control lights, window shades, vent fans, and comfort systems.
- Monitor tire pressure and get alerts when you need to take action.
- Enjoy enhanced support services with direct-dial access to Airstream Customer Support.
- Browse checklists to ensure you're ready to go before every trip.
- Utilize a GPS locator and navigate back to your RV wherever you roam.
- Extend and retract the awning with the touch of a button.




How It's Made

Informed by more than 90 years of quality craftsmanship and expert design, Airstream travel trailers are hand-made in Jackson Center, Ohio. Only the best materials are used – from seamless, waterproof composite flooring, to the hardware and finishes we use to build our cabinetry, to the rivets and aluminum that form the shell. In building our world-famous travel trailers, we rarely do things the easy way. That's why an Airstream travel trailer can last a lifetime - or more - and be passed down from generation to generation for years of enjoyment.

Schedule a factory tour.


Find your local dealer.













AIRSTREAM®

1001 West Pike Street, P.O. Box 629 Jackson Center, OH 45334 USA 937-596-6111



















Product information, specifications, and photography in this brochure were as accurate as possible at time of printing. Photographs may contain some features that are optional on your vehicle.

Since we continually strive to improve our products, actual products may differ. Prices and specifications are subject to change without notice. All capacities are approximate and dimensions are nominal. Some features or options may be different or unavailable in other countries.

WARNING – The recreational vehicle weight must remain within the manufacturer's specified chassis weight limit. Do not overload the recreational vehicle through the addition of water, options, cargo or otherwise. Your safety depends on not overloading the trailer, axles, and tires.

AIRSTREAM®, the Airstream travel trailer trade dress, and all related model names, slogans, logos, trade dress, and trademarks are owned by their respective owners.