REFLECTION

FIFTH WHEELS & TRAVEL TRAILERS

0

3

REF





TION

GRANDADESIGN



ARCTIC 4-SEASONS PROTECTION PACKAGE



Note: Testing was performed in a temperature controlled chamber, with temperatures ranging from 0°F to +100°F, and does not account for variables such as wind, humidity, and altitude. Due to the number of potential variables, temperatures reported during testing may differ from temperatures achieved during actual use of the unit in nature



Reflection's design has been put to the test in extreme temperatures ranging from ZERO to 100+ degrees. Third party extreme cold testing showed that the Reflection remained functional and achieved very comfortable temperatures.

OF YOUR HAND.

MAXIMUM HEATING POWER

A high performance furnace and fireplace combine to deliver 35,000 BTU's or more of heating power.[†] † (Model Specific)

MAXIMUM FUNCTION

Heated Holding Tanks and Enclosed Low Point Drains Heated Utility Center & Storage Bay **Dual Attic Vents Enclosed Gate Valves** Thermostatically Controlled 12V Tank Heaters



CONTROL YOUR RV

Control lighting, slide-outs, leveling and awnings from the palm of your hand



TIRE PRESSURE & TEMPERATURE MONITORING SYSTEM

Tire-Linc now comes standard on all Reflections and connects to Compass Connect App/LCD screen

STAY INFORMED

Receive custom notifications such as maintenance reminders and tips on your RV

REAL-TIME DIAGNOSTICS

Compass Connect can notify you of system status, low battery voltage, and leveling issues



Prevents wheel slip and lockup, providing more stability during slippery or emergency-brake situations. Provides digital odometer read-out via **Compass Connect App**

RAISING THE BAR IN CUSTOMER SERVICE 3 YEAR STRUCTURAL WARRANTY

LIMITED STRUCTURAL WARRANTY

Every Grand Design RV is backed with a class leading 3-year limited structural warranty.

COMPONENT SUPPLIER WARRANTIES

By selecting suppliers with similar philosophies, many components used on our coaches also carry an extended warranty through the component manufacturer.

TIRE WARRANTY

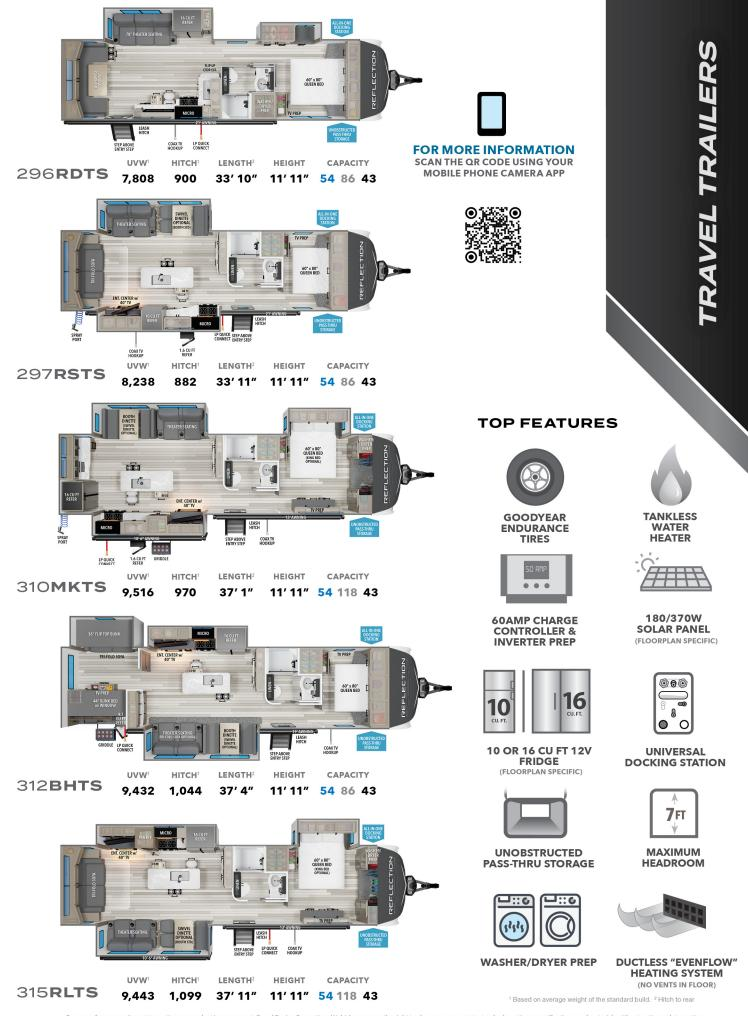
(5 Years w/12 Month no questions asked replacement for manufacturer defects)

CHASSIS (3 Years) (Main Steel Frame, Steel Frame Outriggers and Cross Members)

AXLES (5 Years)

EXTERIOR GRAPHICS (5 Years) **ROOF COVERING** (Limited Lifetime)





Because of our commitment to continuous product improvement, Grand Design Recreational Vehicles reserves the right to change components, standards, options, specifications, and materials without notice and at any time. Photos may show optional equipment which may not be included in the standard purchase price of the featured unit. Be sure to review current product details with your local dealer before purchasing.



HIGHLIGHTED FEATURES



MORRYDE CRE3000 SUSPENSION SYSTEM

Smoother towing, improved towability and better protection from damaging road shock.



Wider stairs with oversized grab handle.

TOP FEATURES





UNOBSTRUCTED **PASS-THRU STORAGE**

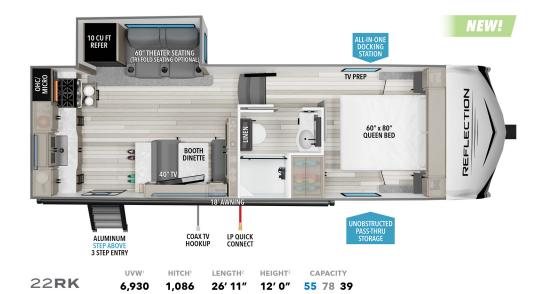


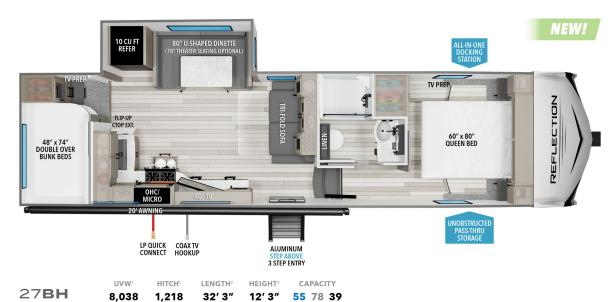
10 CU. FT. 12V FRIDGE

Because of our commitment to continuous product improvement, Grand Design Recreational Vehicles reserves the right to change components, standards, options, specifications, and materials without notice and at any time. Photos may show optional equipment which may not be included in the standard purchase price of the featured unit. Be sure to review current product details with your local dealer before purchasing.

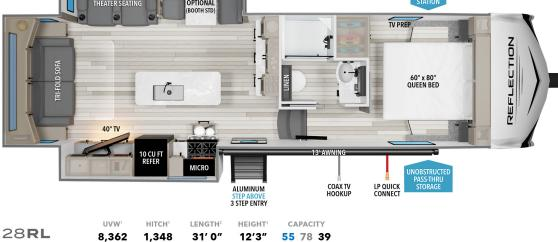


UNIVERSAL **DOCKING STATION**











40

HITCH UPGRADE



HIGHLIGHTED FEATURES



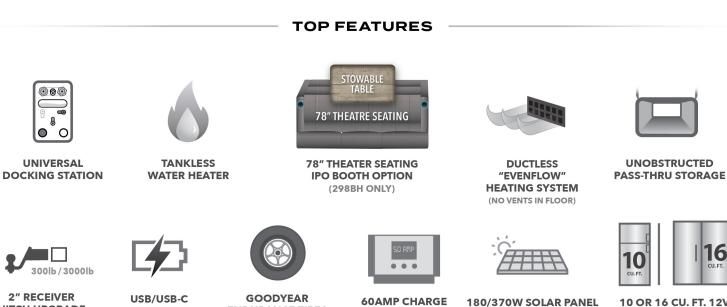
MORRYDE CRE3000 SUSPENSION SYSTEM

Smoother towing, improved towability and better protection from damaging road shock.





90° turning radius without a slider hitch in a 5.5 ft truck bed.



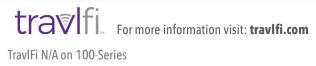
10 OR 16 CU. FT. 12V FRIDGE (FLOORPLAN SPECIFIC)

CHARGING ENDURANCE TIRES CONTROLLER & (FLOORPLAN SPECIFIC) STATION INVERTER PREP

Because of our commitment to continuous product improvement, Grand Design Recreational Vehicles reserves the right to change components, standards, options, specifications, and materials without notice and at any time. Photos may show optional equipment which may not be included in the standard purchase price of the featured unit. Be sure to review current product details with your local dealer before purchasing.

HIGHLIGHTED FEATURES




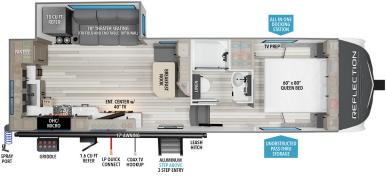




PET DISH, SILVERWARE **DRAWER & TRASH CAN STORAGE - PLACEMENT** VARIES PER FLOORPLAN. N/A 100 SERIES

SPICE DRAWER N/A **100 SERIES, 150 SERIES** & TRAVEL TRAILERS





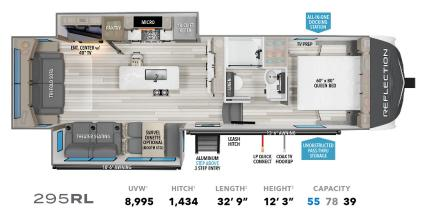
HITCH¹

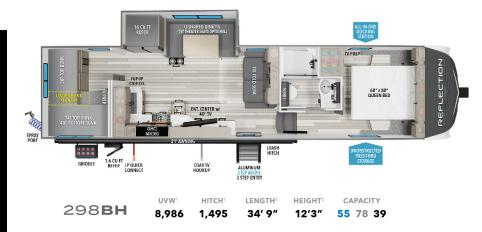
1,166



LENGTH² HEIGHT³ 29' 11" 12' 0" 55 78 39

CAPACITY







ANTI-LOCK BRAKES

Prevents wheel slip and lockup, providing more stability during slippery or emergency-brake situations. Provides digital odometer read-out via Compass Connect App



MORRYDE CRE3000 SUSPENSION SYSTEM

Smoother towing, improved towability and better protection from damaging road shock.





¹ Based on average weight of the standard build. ² Hitch to rear ³ Listed height does not include 2nd AC.



A CELEBRATION OF LUXURY, VALUE AND TOWABILITY

The Grand Design Reflection combines luxury, value, and towability in one amazing – best-in-class – package. The quality and service you have come to expect from Grand Design have made the Reflection a tried, true and trusted name in North America. **370W SOLAR PANEL**



35K

35,000 BTU

FURNACE

MOTION SENSOR LED LIGHTING



TANKLESS

WATER

HEATER

TIRES



BRAKES **30" STAINLESS MICRO**



UNIVERSAL

DOCKING

STATION

60AMP CHARGE

CONTROLLER &

INVERTER PREP

HIGHLIGHTED FEATURES



CHEF'S KITCHEN

AND RESIDENTIAL сооктор

2" RECEIVER HITCH

16 CU FT **12V FRIDGE** UPGRADE

USB/USB-C CHARGING

STATION

UNOBSTRUCTED PASS-THRU STORAGE

DUCTLESS

"EVENFLOW"

HEATING SYSTEM (NO VENTS IN

FLOOR)

Pay As You Go **Mobile Internet** tra⊽lfi

travifi... For more information visit: travifi.com

TravlFi N/A on 100-Series



MORRYDE CRE3000 SUSPENSION SYSTEM

Smoother towing, improved towability and better protection from damaging road shock. PET DISH, SILVERWARE **DRAWER & TRASH CAN STORAGE - PLACEMENT** VARIES PER FLOORPLAN. N/A 100 SERIES


SPICE DRAWER N/A 100 SERIES, 150 SERIES & TRAVEL TRAILERS

Because of our commitment to continuous product improvement, Grand Design Recreational Vehicles reserves the right to change components, standards, options, specifications, and materials without notice and at any time. Photos may show optional equipment which may not be included in the standard purchase price of the featured unit. Be sure to review current product details with your local dealer before purchasing.

TOP FEATURES

FOR MORE INFORMATION SCAN THE OR CODE USING YOUR **MOBILE PHONE CAMERA APP**









11,377 2,316 36' 11" 12' 3" 74 87 87



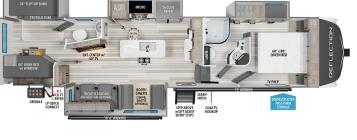
UVW¹

IIII

60" x 80" QUEEN BED

4.1 CUFI REFER

LP QUICK









UVW HITCH¹ LENGTH² HEIGHT³ CAPACITY 311**BHS**





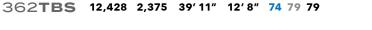
UVW HITCH¹ LENGTH² HEIGHT³ CAPACITY 337**RLS** 10,838 2,185 35'7" 12'6" 74 87 47

P

00

HITCH1





UVW¹ HITCH¹ ${\rm LENGTH}^2$ HEIGHT³ CAPACITY 367**BHS** 12,552 2,461 41′ 1″ 12' 8" 74 94 47

LENGTH² HEIGHT³ CAPACITY

337**RLS**

WE STRIVE FOR NOTHING LESS THAN CUSTOMERS FOR LIFE!



Thank you for taking the time to tour our coach.

We would like to share what sets Grand Design RV apart from all other RV manufacturers and why this difference is important to you.

My close friends and I were part of an ownership team at a travel trailer, fifth wheel company that grew to become one of the largest RV manufacturers in the world. While proud of this accomplishment, it became difficult to stay in touch with customers, employees, and ultimately the quality of the final product. It became obvious, there was a better way.

In 2012 we started with a mission to build a better RV company. A company with a culture that desires a long-term, personal connection with customers, employees and dealers – that company became Grand Design RV. Our business model of doing the right thing has led us to many years of unparalleled growth.

At Grand Design we are customer centered and everything we do daily revolves around you. Our goal is simple – continue to lead the industry with quality, innovative products while striving to improve our customers' RV experience before, during and after their purchase. We strive for nothing less than customers for life and I would be honored to personally welcome you to the Grand Design family.

Warmest Regards,

President / CEO / Co-Founder

GRAND DESIGN RV

QUALITY IS NOT AN OPTION, IT'S A HABIT!

Since day one dealers have reported their satisfaction levels confidentially regarding reliability and quality, parts, warranty and sales and rated us among the highest-rated RV manufacturers for <u>EVERY</u> one of our product lines, <u>EVERY</u> year.



LONG TERM VALUE

Everything we do at our company is designed to build long-term value in what we offer our customers, "More features and superior value for your dollar."

CUSTOMER CENTERED

Our focus, from the very first day we opened our doors, revolves around our customers. Your satisfaction is our future. GDRV4Life!

STAYING CONNECTED

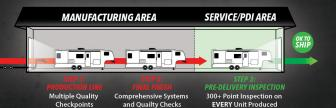
Magic happens when the CEO and Senior Management actively work with the production facilities to help build the team and develop products.

EXPERIENCED WORKFORCE

Our local workforce has been hand-picked and has an excellent reputation for second-to-none industry craftsmanship.

RAISING THE QUALITY BAR

We put every Grand Design RV through a series of quality inspection gates during the manufacturing process. Once completed, the unit undergoes a comprehensive "final finish" inspection. At this point, most manufacturers ship their coaches to the dealer for retail sale. We aren't most manufacturers. Every one of our coaches is moved to a PDI (Pre-Delivery Inspection) area where they are put through a rigorous 300+ point inspection checklist. It is only after this PDI that we certify a unit ready to ship to our dealers.



SUPERIOR SERVICE

Anything built by humans that travels down the open road is subject to issues. It's how those issues are addressed that makes Grand Design so special to our owners. Visit the independent owners page on Facebook (Grand Design RV Owners) and see for yourself. We take care of our customers after the sale. An informed customer will be a Grand Design customer!

CLASS LEADING WARRANTY

We back every one of our coaches with a 3-year limited structural warranty.

REV 3.11.24

Colton RV & Marine 3122 Niagara Falls Blvd North Tonawanda, NY 14120 (716) 694-0188 www.ColtonRV.com Colton RV & Marine 3443 Southwestern Blvd. Orchard Park, NY 14127 (716) 957-3250 www.Coltonrv.com

11333 County Road 2 | Middlebury, IN 46540 | 574-825-8000 | GrandDesignRV.com