


KOUNTRY STAR

2023 DIESEL MOTOR COACH






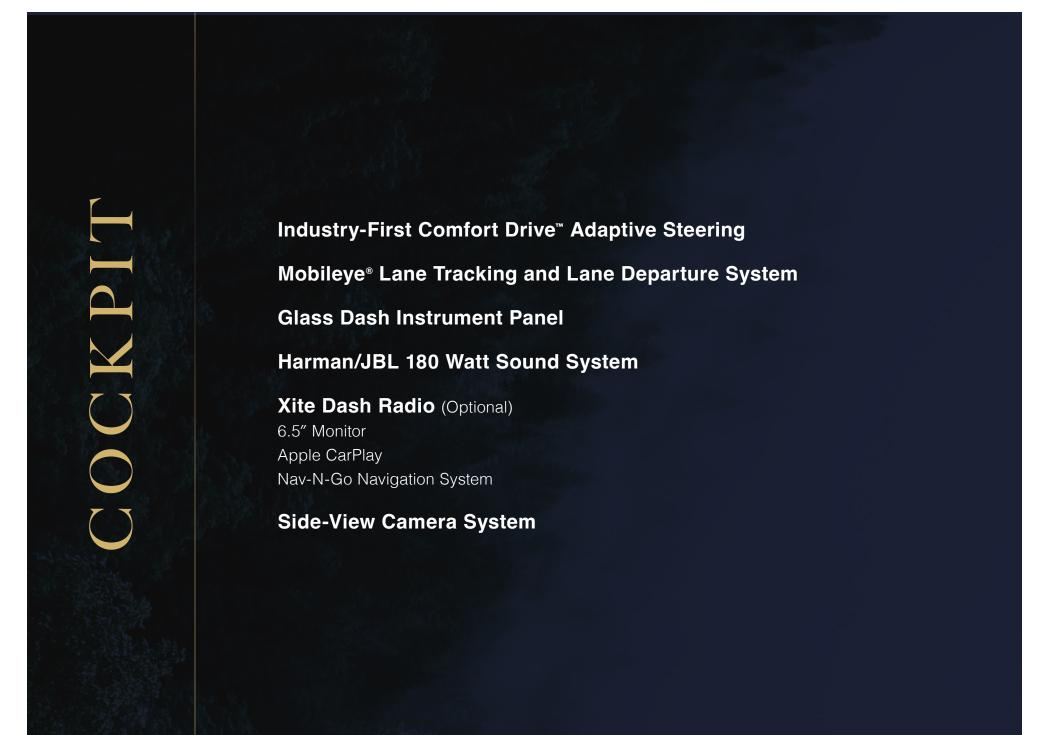


Cummins B Diesel Engine // 360 HP // 800 lb./ft. torque Baja Full-Paint Masterpiece Finish™ Exterior











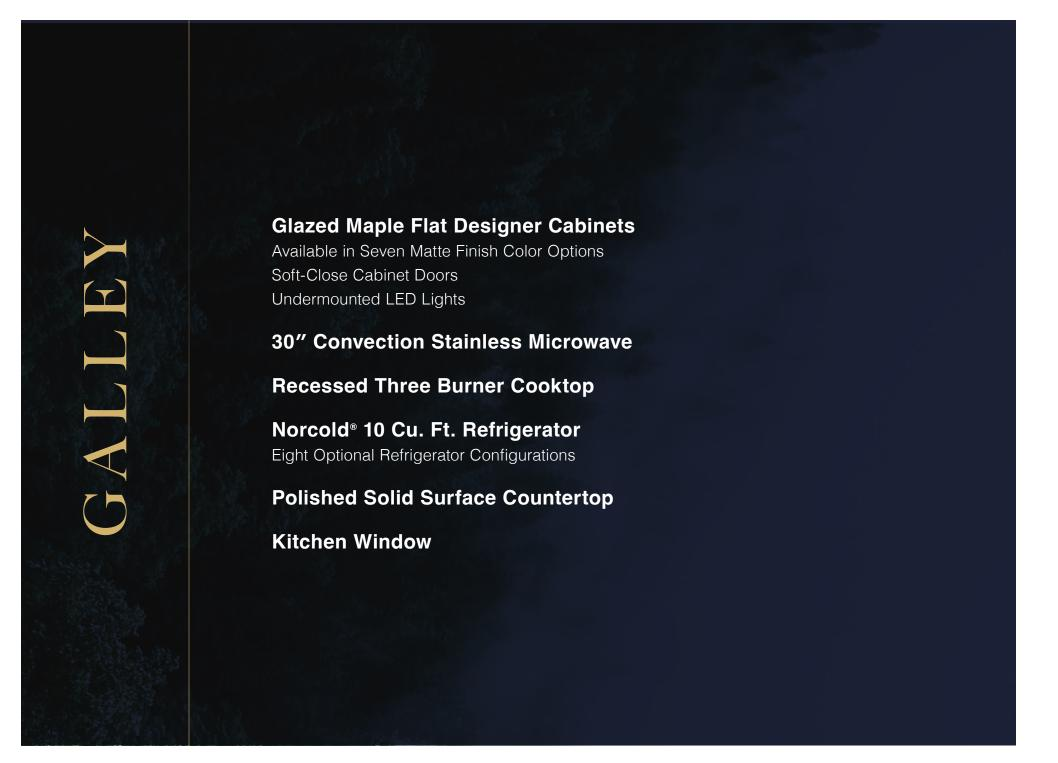
Three Décor Options: Ansel*, Baja*, and Roka 87" Jackknife Sofa** WiFi Ranger Everest LTE System with Aspen Router (Optional) Mid-Ship Dedicated Workspace¹ Beverage Center with Wine Cooler and Stemware Rack¹ (Optional) 30" x 72" Mid-Ship Bunks² Vinyl Plank Floor (Optional)

> *New for 2023 **Select Floor Plans ¹Floor Plan 4068 ²Floor Plan 4070





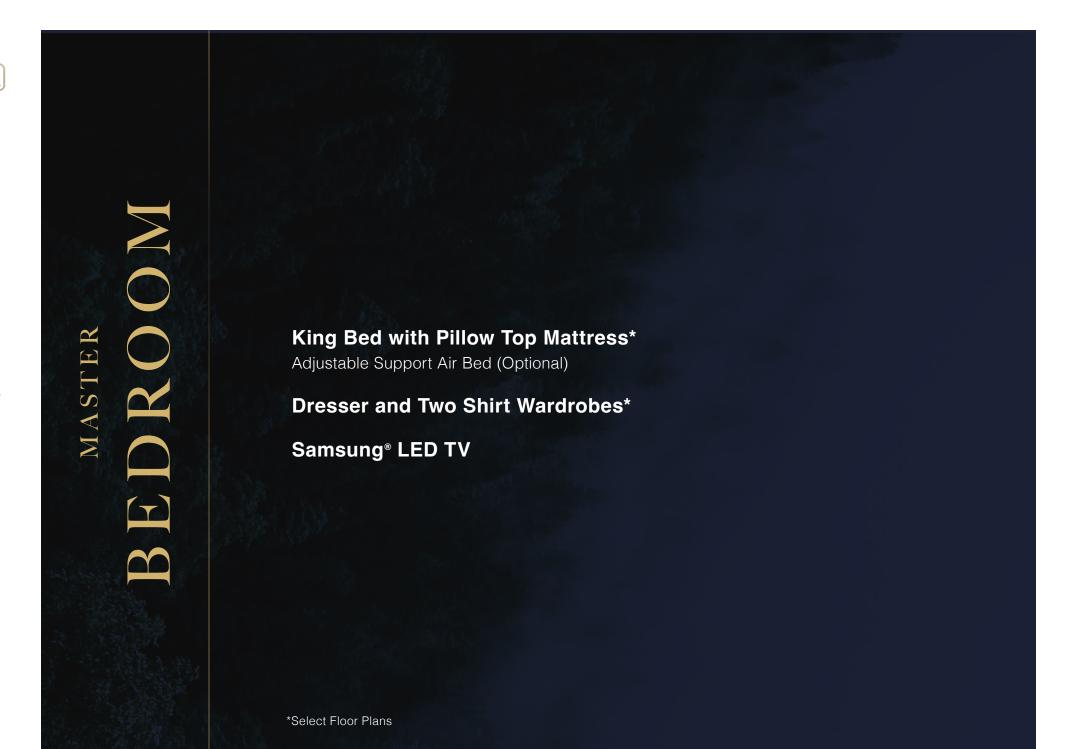














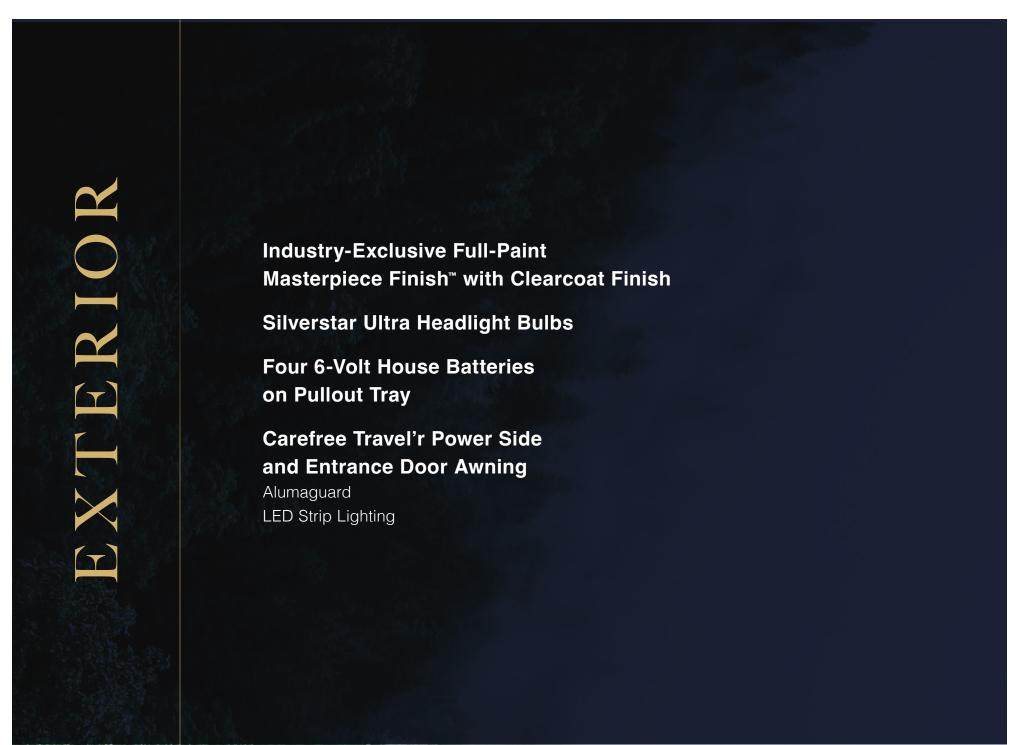




35" Radius Shower* 40" x 30" Residential Shower** Polished Solid Surface Countertop Truma Comfort Plus Continuous Water Heater (Optional) Splendide® Two-Piece Stacked Washer and Dryer (Optional) Linen Storage **M** *Floor Plan 4068 and 4070 **Select Floor Plans









H

Three Graphic Design and Color Options

Industry-Exclusive STAR Foundation

Exterior Entertainment System (Optional)

Samsung® 43" LED TV Bose® Soundbar

8.0 kW Cummins Onan® Diesel Quiet Series Generator

Automatic Generator Start on Low Battery or Temperature Setting









Awning Color: Charcoal Tweed

AMARETTO/TOFFEE*

ANSEL INTERIOR a. Furniture/Fabric b. Flooring c. Counter Top





CABINET FINISHES







*Available in Matte Finish







Awning Color: Charcoal Tweed

BAJA INTERIOR a. Furniture/Fabric b. Flooring c. Counter Top





*Exterior colors and interior décor options can be matched to customer preference.

CABINET FINISHES







*Available in Matte Finish



Awning Color: Charcoal Tweed

ROKA INTERIOR a. Furniture/Fabric b. Flooring c. Counter Top





*Exterior colors and interior décor options can be matched to customer preference.

CABINET FINISHES











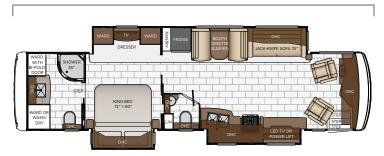
Length: 34' 10"



Length	34′ 10″
Width	101.5"
App. Overall Height	12′ 10″
Interior Width	95.5"
Interior Height	83″

Grey Tank	65 gal.
Sewage Tank	45 gal.
Water Tank	105 gal.
Propane Tank	32 gal.
Furnace	35,000 btu

Length: 37' 10"



3709

Length	37′ 10″
Width	101.5″
App. Overall Height	12′ 10″
Interior Width	95.5"
Interior Height	83″

Grey Tank	65 gal.
Sewage Tank	45 gal.
Water Tank	105 gal.
Propane Tank	32 gal.
Furnace	54,000 btu

Length: 34' 10"



3426

Length	34′ 10″
Width	101.5″
App. Overall Height	12′ 10″
Interior Width	95.5"
Interior Height	83″

Grey Tank	65 gal.
Sewage Tank	45 gal.
Water Tank	105 gal.
Propane Tank	32 gal.
Furnace	35,000 btu

Length: 37' 10"



3717

Length	37′ 10″
Width	101.5"
App. Overall Height	12′ 10″
Interior Width	95.5"
Interior Height	83″

Grey Tank	65 gal.
Sewage Tank	45 gal.
Water Tank	105 gal.
Propane Tank	32 gal.
Furnace	54,000 btu





Length: 40' 10"



Length	40′ 10″
Width	101.5"
App. Overall Height	12′ 10″
Interior Width	95.5"
Interior Height	83″

Grey Tank	65 gal.
Sewage Tank	45 gal.
Water Tank	105 gal.
Propane Tank	32 gal.
Furnace	54,000 btu

Length: 40' 10"



4068

Length	40′ 10″
Width	101.5"
App. Overall Height	12′ 10″
Interior Width	95.5"
Interior Height	83″

Grey Tank	65 gal.
Sewage Tank	45 gal.
Water Tank	105 gal.
Propane Tank	32 gal.
Furnace	54,000 btu

Length: 40' 10"



4037

Length	40′ 10′
Width	101.5′
App. Overall Height	12′ 10′
Interior Width	95.5
Interior Height	83′

Grey Tank	65 gal.
Sewage Tank	45 gal.
Water Tank	105 gal.
Propane Tank	32 gal.
Furnace	54,000 btu

Length: 40' 10"



4070

Length	40′ 10″
Width	101.5″
App. Overall Height	12′ 10″
Interior Width	95.5"
Interior Height	83"

Grey Tank	65 gal.
Sewage Tank	45 gal.
Water Tank	105 gal.
Propane Tank	32 gal.
Furnace	54.000 btu

QUALITY YOU CAN FEEL

Like a fine home, the 2023 Kountry Star is framed 16 inches on center, and is covered by a fiberglass roof with an integrated gutter rail.

	r	-	-	_
	1	T.	77	- 1
	ш	И	· .	. 1
111 /0 1	ш	r	V.	- 1
	1.4	ш	10	٠I

FREIGHTLINER®											
FLOOR PLAN	ENGINE HP	AXLE RATIO	FUEL CAP.	WHEEL BASE	FRONT GAWR	REAR GAWR	TAG GAWR	GVWR	GCWR	APP. UVW	APP. NCC
3412	360	4.78	100 gal.	206	12400 lb.	21000 lb.	n/a	33400 lb.	43400 lb.	27000 lb.	6400 lb.
3426	360	4.78	100 gal.	206	12400 lb.	21000 lb.	n/a	33400 lb.	43400 lb.	26400 lb.	7000 lb.
3709	360	4.78	100 gal.	242	13500 lb.	24000 lb.	n/a	37500 lb.	47500 lb.	28500 lb.	9000 lb.
3717	360	4.78	100 gal.	242	13500 lb.	24000 lb.	n/a	37500 lb.	47500 lb.	28400 lb.	9100 lb.
4011	360	4.78	100 gal.	276	14200 lb.	24000 lb.	n/a	38200 lb.	48200 lb.	28700 lb.	9500 lb.
4037	360	4.78	100 gal.	276	14200 lb.	24000 lb.	n/a	38200 lb.	48200 lb.	30000 lb.	8200 lb.
4068	360	4.78	100 gal.	276	14200 lb.	24000 lb.	n/a	38200 lb.	48200 lb.	30000 lb.	8200 lb.
4070	360	4.78	100 gal.	276	14200 lb.	24000 lb.	n/a	38200 lb.	48200 lb.	30100 lb.	8100 lb.

The content in our literature depicts and describes products that are subject to change. For the most recent images and information, please visit NewmarCorp.com.

Lengths, heights, widths, and dry weights are approximate. Weight will vary based on optional equipment added to the above base weight.

GAWR: Gross Axle Weight Rating is the maximum permissible weight for an axle.

GVWR: Gross Vehicle Weight Rating is the maximum permissible weight for a fully loaded motor coach.

GCWR: Gross Combination Weight Rating is the value specified by the manufacturer of the vehicle as the maximum allowable loaded weight of this motor coach and any towed trailer or towed vehicle.

UVW: Unloaded Vehicle Weight is the weight of this motor coach as built at the factory with full fuel, engine oil, and coolants. Does not include cargo, fresh water, propane gas, or dealer-installed accessories.

NCC: Net Carrying Capacity is the maximum weight of all occupants, including the driver, personal belongings, food, fresh water, waste water, propane gas, tools, tongue weight of towed vehicle, dealer-installed accessories, etc., that can be carried by the motor coach.

Specifications supplied by the chassis manufacturer.

Kountry Star R-Values:

Roof R-Value = 19 Sidewall R-Value = 11 Floor R-Value = 16 Basement R-Value = 4





EXTERIOR FEATURES

Full-Paint Masterpiece Finish™ with Clearcoat Finish

Diamond Shield Protection on Front Cap

Convex Exterior Mirrors with Remote Control and Defrost

Entrance Door with Automatic Step

Assist Handle at Entrance Door

Smart Level Hydraulic Leveling Jacks with Bluetooth Compatible Touch Pad

Mud Flaps

Rear Ladder

Rear Hitch for Towing Car

Undercoating

Wheelchair Lift on 4011

OPTIONS

Flag Pole Bracket

Storage Tray 30" X 90" Power Location-Bay 3 on 4011

CONSTRUCTION FEATURES

Gelcoated Fiberglass Exterior Sidewalls, Front and Rear Caps

Aluminum-Frame Sidewalls and Roof Construction, 16" on Center

5/8" Foam Insulation Laminated in Sidewalls and Ceiling

Polar Pak R19 Batten Insulation in Roof

One Piece Molded Fiberglass Roof

Automatic Mechanical Lock Arms on Slideout Rooms-Scissor Style

Power Opening Entrance Door for Wheel Chair Lift on 4011

OPTIONS

Egress Door with Ladder System*

WINDOWS, AWNINGS, & VENTS

One-Piece Tinted Windshield

Frameless Double-Pane Tinted Safety-Glass Windows

Fan-Tastic® Vent with Rain Sensor in Kitchen and Bathroom

Skylight Above Shower

Carefree Travel'r Power Side and Entrance Door Awning with Alumaguard and LED Strip Lighting

Slideout Awning Covers

Kitchen Window

Entrance Door to Lock/Unlock Automatically with Park Brake

OPTIONS

Bunk Windows

Screen Door Over Wheel Chair Lift on 4011



Freightliner® XCR Chassis with 360Hp Cummins ISB Engine 34'-40' Floor Plans

Aluminum Wheels

Comfort Drive™ Steering System with Power Column and Adjustable Control

V-Ride Drive Axle Suspension

Cruise Control

Manual Tilt and Telescope Steering Wheel with VIP Smart Wheel

Recessed Fuel Fills with Crossover to Fill from Either Side

Anti-Lock Braking System

Chassis Battery Disconnect

Glass Dash Instrument Panel

Dash Panel Optiview

Headlights Automatic High Beam

Mobileye® Lane Tracking and Lane Departure Warning System

AIR CONDITIONING & HEATING

Two 15M Penguin™ Heat Pump Air Conditioners

Propane Furnace with Ducted Heat

Dash Heater and Air Conditioner

Wall Mounted Sensors for Heating and Air Conditioning

Built in Overhead Defroster Blower Fan

ELECTRICAL FEATURES

8.0 kW Cummins Onan® Diesel Quiet Series Generator

50 Amp Electrical Service with Flexible Cord and Automatic Transfer Switch

Automatic Generator Start on Low Battery or Temperature Setting

Four 6-Volt House Batteries on Pullout Tray

Battery Disconnect Switch for House Battery

2000 Watt Xantrex Tru Sine Inverter

Emergency Engine Start Switch

Energy Management System

Exterior Security Light on Doorside





Mid-Ship Side Turn Signals

LED Lights Recessed in Ceiling and Underneath Overhead Cabinets

LED Awning Strip Lighting

Manually Operated Hold-To-Run Slideout Switch

12 Volt Auxiliary Receptacle on Dashboard

USB Charger At Dinette and Bedroom Night Stand

USB Outlet at Dash for Driver Use

110V USB Outlet at Head of Each Bunk Area*

110V Recept in Bed Overhead with Two Pass-Through Ports

Engine Block Heater

Cable TV Connection

Lights in Exterior Storage Compartments

Interior Courtesy Lights

Spare Fuses in Chassis Fuse Panel and House Fuse Panel

Multiplex Monitor System 10.1" in Center of Coach with Interior Lighting and HVAC Controls

Power Rewind Reel with 33' Cord*

Dash Radio, Cameras and Monitors to Power-Up from both House Batteries and Ignition

OPTIONS

Transfer Switch with Surge Protector

PLUMBING & BATH FEATURES

Demand Water System

Sewage Holding-Tank Rinse

Water Heater Bypass System

Dometic® 321 China Bowl Stool or Macerator Stool*

Exterior Shower

Water Filter for Entire Unit

INTERIOR FEATURES

Dash Panel Color Coordinated ABS

Interior Assist Handle at Main Entry Door

Power Stepwell Cover

Inlaved Six Panel Design Interior Passage Doors

Decorative Wall Art

Padded Vinyl Ceiling

Vinyl Tile Floor in Kitchen, Bathroom and Living Area

Carpeting on Slideout Floors

MCD Window Shades

MCD Power Shades at Windshield and Manual Shades on Driver/Passenger Side Windows

Fitted Cam-Quilted Bedspread with Picture Frame Accent and Accent Pillow

OPTIONS

Vinyl Plank Floor in Place of Vinyl Tile

MCD Power Window Shades with Remote Control on 4011

CABINETS & FURNITURE

Calypso Glazed Maple Mitered Flat Designer Cabinet Doors with Matte Finish

Concealed Hinges on Cabinet Doors

Drawers with Full Extension Ball Bearing Guides

Fixed Pantry Shelves

Cooktop Cover Flush, Matching Countertop Material

Soft-Close Cabinet Drawers

Polished Solid Surface Countertop in Kitchen with Undermounted Stainless Steel Sink and Sink Covers

Polished Solid Surface Countertops in Bathroom and Bedroom

Ultralux Sofa and Front Seats

Plush Pillow Top Mattress

Lifts on Bed Top

Front Seats with 6 Way Power

Driver Seat with Vibrator for Mobileye® System

Manual Foot Rest on Passenger Seat

Passenger Seat Work Station

Desk with One Chair*

Dinette Booth Williamsburg*

Dinette with Power Adjustable Table, Bench Seat and Folding Chair on Wheel Chair Accessible Floor Plan

i iooi i iaii

Villa Comfort Fit Furniture

Mesh Cell Phone Holder at each Bunk Bed*

Extended Rotation Concealed Hinge for Washer Dryer Cabinet Door

OPTIONS

Amaretto Glazed Maple Mitered Flat Designer Cabinet Doors with Matte Finish

Arctic "B" Glazed Maple Mitered Flat Designer Cabinet Doors with Matte Finish

Toffee Glazed Maple Hardwood Face Frame Mitered Flat Designer Cabinet Doors with Matte Finish

Glacier Glazed Maple Hardwood Face Frame Mitered Flat Designer Cabinet Doors with Matte Finish

Bermuda Glazed Maple Hardwood Face Frame Mitered Flat Designer Cabinet Doors with Matte Finish

Combination Desk with Buffet Dinette Table, 2 Fixed and Two Folding Chairs

Euro Booth Dinette with One Table Leaf on 3426

Euro Booth Dinette with Two Table Leaves, Removable Table Leg and Two Folding Chairs

Side 84" Hide-A-Bed Sofa*

Sofa 84" Hide-A-Bed with Memory Foam Mattress

Sofa Hide-A-Bed with Memory Foam Mattress

Adjustable Support Air Bed

Powered Theater Seating 74" with Reading Lights and Lighted Cup Holders

Powered Theater Seating 87" with Reading Lights and Lighted Cup Holders

Two Ottomans*

Two Recliners with Lampstand and Reading Lights

Two Recliners with Reading Lights

Full Height Bed Base on 4011

APPLIANCES & ACCESSORIES

30" Stainless Steel Convection Microwave with 3-Burner Cooktop

Norcold® 10 Cu. Ft. Stainless Steel Refrigerator

10 gal. Gas/Electric Water Heater with Direct-Spark Ignition

Prep for Two-Piece Washer/Dryer

Flush Gas Cooktop Cover of Matching Countertop Material

Air Horns

OPTIONS

Norcold® 12 Cf. Four-Door Refrigerator with Icemaker

Norcold® 12 Cf. Four-Door Refrigerator with Icemaker and Heated Water Line

Icemaker added to Standard Norcold® Refrigerator

Icemaker Added to Standard Norcold® Refrigerator with Heated Water Line

Whirlpool® 19.7 Cf. Refrigerator, Two Extra 6-Volt Batteries and 22 gal. Propane Tank

Whirlpool® 19.7 Cf. Refrigerator, Two Extra 6-Volt Batteries and 22 gal. Propane Tank and Heated Water Line

Whirlpool® 11 Cf. Refrigerator, Extra 6-Volt Batteries, 22 gal. Propane Tank and Icemaker

Whirlpool® 11 Cf. Refrigerator, Extra 6-Volt Batteries and 22 gal. Propane Tank

30" Stainless Steel Convection Microwave in Kitchen Overhead on 4011

Beverage Center with Wine Cooler and Stemware Rack*

Splendide® Two-Piece Stacked Washer and Dryer

Fireplace in Living Area*

Central Vacuum with Tool Kit

Truma Comfort Plus Continuous Hot Water Heater

AUDIO, VIDEO & ACCESSORIES

Samsung® LED TV in Living and Bedroom Areas, TV Sizes Vary per Floor Plan*

Samsung® 50" 4K LED Televator TV in Living Area, on Selected Floor Plans*

Dash Radio with Harman/JBL 180 Watt Sound System and Subwoofer

Bluetooth Microphone for Dash Radio

Rearview Color Monitor System with Audio

Side-View Cameras Displayed onto Rear View Monitor Screen

Winegard Digital Crank Up TV Antenna

Satellite Prep on Roof

TV Jack and 110 Volt Recept in Door Side Exterior Storage Compartment

High Definition Component Wiring

Bose® Soundbar Sound System

10 Bc Fire Extinguisher, Smoke Detector, Propane and Carbon Monoxide Detector

OPTIONS

Samsung® 32" LED TV in Front Overhead

50" TV on Televator with Fireplace on 4011

Two 19" Skyworth TV/DVD Monitors at each Bunk*

Xite Dash Radio, 6.5" Monitor with Apple CarPlay and Nav-N-Go Navigation System

Exterior Entertainment Center in Sidewall with Samsung® 43" LED TV and Soundbar

Exterior Entertainment Center in Storage Compartment with Samsung® 43" LED TV and Soundbar

Sirius® XM Capability with Antenna (Does not include monthly subscription)

WiFi Ranger Denali/Spruce LTE

WiFi System Everest with Aspen Interior Router

Winegard Automatic Dome Satellite Dish-Std/HD, DIRECTV Std. and Bell Canada

Winegard Automatic Open Face Satellite Dish-HD and Bell HD TV

Winegard Automatic Open Face SWM Satellite Dish-DIRECTV Std/HD

Winegard In-Motion Dome Satellite Dish-Std/HD, DIRECTV Std. and Bell Canada

Winegard Rayzar Automatic Digital TV Antenna







A. ROOF

Fiberglass Roof

Batten Insulation

A/C Ducting

16" on Center Aluminum Rafter Framing

Kraft Paper Vapor Barrier

5/8" Bead Foam

3/16" Panel

Padded Vinyl Overlay

B. SIDEWALL

Interior Wall Panel

5/8" Bead Foam

Kraft Paper Vapor Barrier

Batten Insulation

Composite One-Piece Gelcoat Exterior Sidewall

Aluminum Framing

C. FLOOR

Carpet/Tile

Carpet Padding

5/8" Floor Decking

Batten Insulation

16" on Center Wood Framing

Polyethylene Moisture Barrier

D. EXTERIOR


15M Penguin™ Heat Pump Central Air Conditioner

One-Piece Bonded Windshield

Coated Aluminum Wheels

Frameless, Double-Pane, Tinted Safety Glass Windows

Side-Hinged Baggage Doors with Optional Pull-Out Tray





THE NEWMAR CUSTOMER EXPERIENCE

The Newmar difference goes beyond our industry-leading motor coaches to provide you with an unrivaled ownership experience.



QUALITY FROM THE START

Every Newmar is crafted one at a time by folks who have spent an average of eight years building them. And each coach we assemble must undergo more than 1,000 tests and checks before ever leaving our factory.



FRIENDS FOR LIFE

Meet fellow owners through the Newmar Kountry Klub, a top social club for RV travelers that hosts rallies and other special events throughout the U.S. and Canada.



CAREFULLY SELECTED DEALERS

We view our dealership network in terms of quality, not quantity. Each of our dealers acts as a partner in our shared mission to exceed your highest of expectations, for an ownership experience that's second to none from day one.



SEAMLESS SERVICE

When you join the Newmar family, we pair you with a dedicated service specialist with expert knowledge of your exact coach. Our service specialists guarantee dealer warranty authorizations within four business hours and ship all in-stock parts the same day, free of charge.



EVERYTHING IN ONE PLACE

As a Newmar owner, you'll find resources specific to your coach through Newgle, an easy-to-use knowledge base that houses everything from user guides to technical support documents.



ROCK-SOLID PROTECTION

All models include a one-year/unlimited mileage limited warranty and a five-year, non-transferable structural warranty that covers your coach's superstructure in the event it fails to perform. Ask your Newmar dealer for more details.

OUR PARTNERS

Newmar Quality Begins with the Company We Keep

You deserve class-leading performance from names you can trust. That's why we only work with suppliers dedicated to providing our customers with unrivaled quality, comfort, and support.



BASF

The Coatings division of BASF is a global expert in the development and production of innovative and sustainable OEM and refinish coatings that deliver solutions beyond your imagination.



INDUSTRIAL FINISHES

Industrial Finishes has supported RV manufacturers for over four decades. The Industrial Finishes paint process delivers uncompromising quality, providing your coach with a true "Masterpiece" finish.



Driven By You

FREIGHTLINER CUSTOM CHASSIS

Freightliner® Custom Chassis Corp. (FCCC) is renowned for delivering the industry's best ownership experience through exceptional 24/7 factory-direct support, exceptional ride and handling, and developing high-performance innovations such as DRIVETECH. It's the only RV driving system that prioritizes safety and automotive luxury by putting every command at your fingertips.



At RiverPark, we proudly represent the leading brands in consumer electronics—brands you know and trust to provide exceptional quality and innovative technology. Newmar features Samsung's incredible 4K TVs, Xite Infotainment systems featuring Nav-N-Go Navigation, Bose® soundbars, and JBL and Infinity premium audio. Step into a 2023 Newmar and experience dazzling audio and video performance throughout the coach.



SPARTAN MOTORS

Spartan® Motors is an American company with over 30 years of experience designing and manufacturing the premier motorhome chassis, which provides superior performance, exceptional safety ratings, and industry-leading technology.



WHEN YOU KNOW THE DIFFERENCESM