







OPTIONS



EXTERIOR SELECTIONS



Starburst Full-Body Paint



Starry Night Full-Body Paint



Skylight Full-Body Paint



Standard Graphics Package

STANDARDS & OPTIONS

CUSTOMER VALUE PACKAGE

JRIDE® PLUS: Computer-balanced driveshaft, Koni® FSD shocks, heavy-duty rear stabilizer bar, standard front stabilizer bar, Hellwig® helper springs, rubber isolation mounts

Automatic hydraulic leveling jacks

Frameless windows

Electric patio awning with LED lights

15,000 BTU A/C with heat pump

1,000W inverter

Sony® infotainment center with Apple® CarPlay™ and Android Auto™

Backup and side-view cameras LED HD Smart TV in living area LED HD Smart TV in bedroom

DRIVING

Ford® E-450 chassis GVWR-14,500 lb. GCWR-22,000 lb.

7.3L V-8 350 HP engine with 468 ft.-lb. torque 6-speed TorqShift® series transmission with overdrive

210 amp alternator

E-rated highway tires- LT225/75R16 Tire pressure monitoring system (TPMS)

Power anti-lock brakes with power steering

7,500 lb. hitch with 750 lb. tongue capacity and 7-pin plug

12V chassis battery 55 gal. fuel tank

Chrome, heated, remote-controlled, side-view mirrors

Swivel driver and passenger seats Driver and passenger airbags

Power windows and door locks

Tilt steering wheel

A/C and cruise control

Auxiliary start switch

Privacy curtains for cab area

EXTERIOR

StrongholdVBL™ roof, floor and sidewalls

Bead-foam insulation (R-24 max roof, R-9 max floor, R-5 max

One-piece, seamless, fiberglass front cap

Automotive-bonded, panoramic window in front cap with power shade

One-piece, seamless, crowned fiberglass roof

Fiberglass running boards and transition wings

Fiberglass exterior walls with vinyl graphics

Remote keyless cab entry

Entrance door with industry's largest travel-view window

Electric-powered entrance step with integrated house battery compartment

12V house battery

190W solar panel with dual controller with second house battery

(2) high-output, marine-grade exterior speakers

Slideout awning(s) Lockable storage compartments with slam latches

Heated holding tanks (12V pads)

16.5 gal. propane tank (56 lb.)

LP quick-connect hookup

Exterior utility center

Winterization drain system

Black tank flush

Outside shower

12V demand water pump

Onan® 4,000W MicroQuiet™ generator with auto-changeover

Transfer switch with reverse polarity protection

30 amp electrical service

Third brake light

Roof ladder (N/A 30Z)

4 in. bumper tube with sewer hose storage

INTERIOR

84 in. interior ceiling height with padded vinyl ceiling

High-intensity, recessed LED ceiling lights

LED-lit hardwood fascia

Hardwood cabinet doors and drawers

Ball-bearing drawer guides

Jayco-exclusive, easy-operation legless dinette table

2-point lap safety belts in all designated seating locations

Interior command center

Blackout night roller shades 30,000 BTU auto-ignition furnace

Electric fireplace (30Z)

6 gal. gas/electric DSI auto-ignition water heater

Prep for satellite dish

Cable TV hookup with RG-6 coax

Winegard 2.0 Wi-fi/4G antenna

8 cu. ft., flush-mount, double-door refrigerator

Furrion® all-in-one cooktop and oven

Residential-size microwave

Recessed stainless steel kitchen sink with cutting board and

grate sink cover

LED-lit countertops

Flip-up countertop extension (select models)

Decorative kitchen backsplash

Pop-up charging station with 110V outlet and USB plugs

Water filtration system

Shower with decorative surround, glass door, skylight and light

Stainless steel bathroom sink

Toilet with foot flush

Powered roof vent in bathroom with wall switch

Walk-around queen-size bed with bedspread and nightstands

USB port and wireless charging in nightstands

Under-bed storage (select models)

Large wardrobes

Overhead bunk with 750 lb. capacity and safety net

Bunks with industry-exclusive 300 lb. capacity each (31F) Wall-mounted tablet holder in each bunk (31F)

Smoke alarm

Carbon monoxide detector

OPTIONS

Dual A/C units with power management system

12 cu. ft. refrigerator (29MV, 31F, 27U)

Theater seating

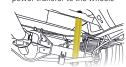
Aluminum rims Folding windshield sun shade





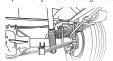
COMPUTER-BALANCED DRIVESHAFT

Ensures smooth and efficient power transfer to the wheels



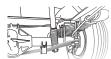
KONI® SHOCK ABSORBERS

Controls bounce and sway when driving over expansion joints and rough roads



HEAVY-DUTY REAR STABILIZER BAR

A larger bar and polyurethane bushings, instead of rubber, transfer power faster for extra support, more stability and easier handling



STANDARD FRONT STABILIZER BAR

Reduces the body roll of a vehicle during cornering or over road irregularities



Work with the chassis' existing springs to give the RV more support, improving stability under heavy loads



RUBBER ISOLATION MOUNTS

Positioned near the tires to absorb road shock, dampen noise and minimize vibrations

FLOORPLAN	GVWR (lbs.)	GCWR (lbs.)	WHEEL BASE	OVERALL LENGTH	EXTERIOR HEIGHT WITH SATELLITE AND A/C	EXTERIOR WIDTH	INTERIOR HEIGHT	FRESH WATER CAPACITY (gal.)	GRAY WASTE WATER CAPACITY (gal.)	BLACK WASTE WATER CAPACITY (gal.)
27U	14,500	22,000	195"	29′ 11″	11′ 8″	100"	84"	43	41	31
29MV	14,500	22,000	223"	32′6″	11′ 8″	100"	84"	47	41	32
30Z	14,500	22,000	223"	32'6"	11′ 8″	100"	84"	44	41	31
31F	14,500	22,000	223"	32'6"	11′ 8″	100"	84"	47	41	31

Meet your Jayco Dealer



Scan QR code for specification definitions

Some specs at the time of print may include estimates. For the most updated information, please visit Jayco.com/greyhawk

Jayco, Inc. | P.O. Box 460 | Middlebury, IN 46540

See dealer for further information and prices. All information in this brochure and on www.jayco.com is the latest available at the time of publication approval. Jayco reserves the right to make changes and to discontinue models without notice or obligation. Photography may show optional equipment or props used for decoration purposes only. RVs built for sale in Canada may differ to conform to Canadian codes. JAYCO and the JAYCO BIRD IN FLIGHT are registered trademarks of Jayco, Inc. Printed in USA 8/22 ©2022 Jayco, Inc. 2032577.2023

Jayco - Part of Jayco Family of Companies