



2850SLE shown with Vermont Oak cabinetry and Slate decor.

# SUNSEEKER

Tasteful design, combined with a unique combination of style, value and preferred amenities make travel in the Sunseeker comfortable and loads of fun. Sunseeker's unique split level design provides maximum headroom in the living area, while still offering pass-through storage on every floorplan. Plus, all Sunseekers are "Certified Green" by TRA Certification.

## **LE TOP FEATURES**

- Crowned, laminated fiberglass roof
- One-piece seamless fiberglass cap
- Two cab-over windows (Bunk area)
- Slide out awning toppers
- Heated enclosed tanks (N/A 2250SLE, 2550DSLE)
- Enclosed dump station (N/A 2250SLE, 2550DSLE)
- 40" 12V LED TV
- Integrated entry step
- Two large storage drawers in dinette
- Black-out roller shades
- 2" Thick gel coat sidewalls with lightweight composite waterproof material
- Upgraded appliances with 1.3 cu. ft. convection microwave
- Overhead bunk ladder
- Side view and back-up cameras
- Maxx Air multi-speed power fan with cover (Kitchen)
- High pressure oxygen infused shower head
- Optional solar powered 12V charging system





### **LE PREMIER PACKAGE**

Every LE model includes this package.

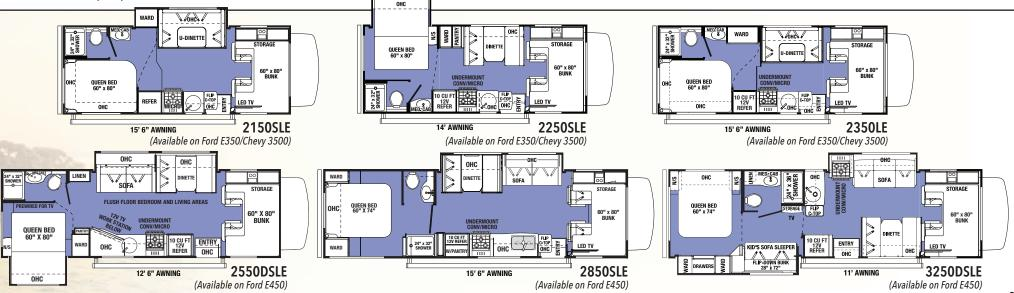
- Back-up camera/side view cameras with rear view mirror monitor
- Fiberglass front cap
- In-dash premium sound system with Bluetooth
- Undermount 1.3 cu. ft. stainless steel convection microwave
- 10.7 Cu. ft. 12V refrigerator
- Winegard Air 360+ antenna with Gateway 4G WiFi prep
- Slideroom toppers
- •15,000 BTU ceiling ducted, ultra quiet roof air with heat pump



3250DSLE kid's zone with fold-down bunk, sofa sleeper, seat belts and an entertainment center, included on all LE models. Black Diamond Walnut cabinetry and Platinum decor shown.

# EXPERIENCE MORE

FORD / CHEVY	2150SLE	2250SLE	2350LE	2550DSLE	2850SLE	3250DSLE
Wheelbase	158" • 159"	158" • 159"	158" • 159"	190″	220″	220"
GVWR	12500 • 12300	12500 • 12300	12500 • 12300	14500	14500	14500
GAWRR	8500 • 9600	8500 • 9600	8500 • 9600	9600	9600	9600
GAWRF	5000 • 4600	5000 • 4600	5000 • 4600	5000	5000	5000
UVW	10280 • 10050	9769 • 10590	10050 • 10130	11443	11742	12580
GCWR	18000 • 20000	18000 • 20000	18000 • 20000	22000	22000	22000
ССС	2327 • 3748	2695 • 3610	2656 • 4070	3057	2758	1920
Fuel Capacity (Gal)	55 • 57	55 • 57	55 • 57	55	55	55
Hitch Rating/Tongue Weight	5000/500 5000/500	5000/500 5000/500	5000/500 5000/500	7500/750	7500/750	7500/750
Length - Bumper To Bumper	24'-6" • 25'	23'-10" • 24'-4"	24'-6" • 25'	29'-4"	31'-5"	32'-3"
Exterior Height With A/C	11'-3"	11'-3"	11'-3"	11'-4"	11'-3"	11'-3"
Exterior Width	101″	101″	101″	101″	101″	101″
Interior Width	95.5″	95.5″	95.5″	95.5″	95.5″	95.5″
Interior Height Front/Rear	84"/77"	84"/77"	84"/77"	84″	84"/77"	84"/77"
Fresh/Grey/Black Water (Gal)	44/39/39	35/32/27	44/39/39	44/33/32	44/39/39	44/39/39
L.P. Capacity (Lbs.)	41	41	41	41	41	41
Awning Length	15'-6"	14′	15'-6"	12'-6"	15'-6"	11′
Water Heater (Gal)	6	6	6	6	6	6
Exterior Storage (Cu. Ft.)	61	32	61	45.9	102	80





## **CLASSIC TOP FEATURES**

- Lane detection monitoring system
- 7' Ceiling height
- Crowned, laminated fiberglass roof
- Trekker cap option with built-in entertainment center and storage IPO overhead bunk
- 2" Thick gel coat sidewalls with lightweight composite waterproof material
- EZ Ryde premium suspension Slide out awning toppers system includes Bilstein shocks, Firestone Ride-Rite™ air springs and Hellwig sway bar
- Heated enclosed tanks
- Water filtration system
- Electric awning with LED lights
- Integrated entry step

- 7,500 Lb. tow rating (Ford only)
- Two cab-over windows (Bunk area)
- Upgraded appliances with 1.3 cu. ft. convection microwave
- 10.7 Cu. Ft. 12V refrigerator
- 40" 12V LED TV (32" on 3010DS)
- Standard side view and back-up cameras
- Premium in-dash CarPlay/ Android Play stereo
- Maxx Air multi-speed power fan with cover
- Solar prep
- Optional solar powered 12V charging system (Additional panels can be easily added)
- Valve extensions for rear tires Optional 12V theater seating

3010DS shown with Black Diamond Walnut cabinetry and Platinum decor.



Classic shown with seamless front cap for enhanced aerodynamics, two large overhead bunk windows for pass-through ventilation, and Carbon full body paint.



## CLASSIC PREMIUM CAMPING PACKAGE

Every Classic model includes this package.

- EZ Ryde premium Suspension In-dash CarPlay/Android System (N/A Chevy) Play radio
- Lane detection monitoring system
- Undermount stainless steel 1.3 cu. ft. convection microwave
- 10.7 Cu. ft. 12V refrigerator
- Heated remote exterior mirrors
- Back-up camera/side view cameras with monitor
- 12V bedroom TV

- - Winegard Air 360+ antenna with Gateway 4G WiFi capability
  - Slide room toppers
  - Ultra leather driver/ passenger seating
  - Fiberglass running boards
  - LP Quick connect
  - 15,000 BTU ceiling ducted, ultra quiet roof air with heat pump



2440DS the optional Trekker cap includes a storage-friendly entertainment center. Shown in Vermont Oak.



# ENJOY MORE



2440DS spacious rear bath with a glass door and integrated shelving in the shower surround, plus exceptional closet storage.

All Classic floorplans are available with the B+ Trekker cap option that eliminates the overhead bunk for improved performance.



## SAFE, COMFORTABLE DRIVING FEATURES

## LANE DETECTION MONITORING SYSTEM

(N/A on LE and Transit models)

- NEW Voyager® VBSD1 Blind Spot Detection System
- Specifically engineered to enhance Class C motorhome safety
- Visual and audible alerts warn drivers of obstacles not visible in the rear view mirror
- Uses radar detecting sensors on the rear corners of the motorhome that communicate with LED beacons in the cab
- Beacons remain lit until the blind spot is clear
- Beacon flashes with an audible alert when turn signal is engaged



Our upgraded suspension system enhances comfort and performance for a more enjoyable drive. The system includes: Bilstein® Shocks, Hellwig RV Sway Bars and Firestone Ride-Rite Air Springs Available on Classic models, built on Ford E-450. (N/A on Chevy)

## 

- Hellwig RV Sway Bar Advantages
  Increase driving stability at highway speeds and reduce the effects of crosswind
- Improve traction and cornering abilities for safer driving
- No more white knuckle driving
- Most effective handling upgrade available for RVs
- Lifetime warranty

#### Firestone Ride-Rite Advantages

• Adjustable air springs provide an improved ride, and a better way to balance loads



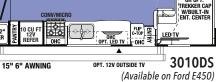
#### Bilstein<sup>®</sup> Shock Advantages

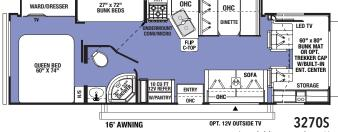
- Monotube gas pressure shock absorbers virtually eliminate excessive sway and bounce
- Tested and tuned for your specific motorhome, for a safe and enjoyable ride
- Improved handling and consistent performance
- 228% Larger piston creates greater sensitivity and tighter vehicle control
- Lifetime warranty



QUEEN BED 60" x 74"

TREKKER CAP W/BUILT-IN WARD RESSER ENTR LED. T OHC 2440DS OPT. 12V OUTSIDE TV 18' AWNING (Available on Ford E450) WARD W/DRAWER HOHC'S 4 DINETT STORAGI 60" x 80" BUNK MAT OR OPT. QUEEN BED 60" x 80" TREKKER CAI W/RIIII T-IN ENT. CENTER I ED(TV N/S 2500TS OPT. 12V OUTSIDE TV 18' AWNING





(Available on Ford E450)

60" x 80" BUNK MAT OR OPT

> THEATER SEATING Optional 12V power theater 3050S OPT. 12V OUTSIDE TV 18' AWNING (Available on Ford E450) (Classic, MBS)

GVWR (Gross Vehicle Weight Rating) - is the maximum permissible weight of the unit when fully loaded. It includes all weights, inclusive of all fluids, occupants, cargo, optional equipment and accessories. For safety and product performance do NOT exceed the GVWR.

GCWR (Gross Combined Weight Rating) - Is the maximum permissible loaded weight of your motor home and any towed trailer or towed vehicle. Actual GCWR of this vehicle may be limited by the sum of the GVWR and the installed hitch receiver maximum capacity rating; see hitch rating label for detail.

GAWR (Gross Axle Weight Rating) - is the maximum permissible weight, including cargo, fluids, optional equipment and accessories that can be safely supported by each axle.

UVW (Unloaded Vehicle Weight)\* - is the typical weight of the unit as manufactured at the factory. It includes all weight at the unit's axle(s), including full fuel, all fluids and LP Gas. The UVW does not include cargo, fresh potable water, additional optional equipment or dealer installed accessories.

\*Estimated Average based on standard build optional equipment.

₼

W/REFER & COOKTO

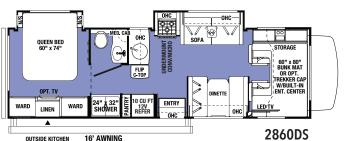
QUEEN BED 60" x 80"

WARD LINEN WARD

CCC (Cargo Carrying Capacity)\*\* - is the amount of weight available for fresh potable water, cargo, passengers, additional optional equipment and accessories. CCC is equal to GVWR minus UVW. Available CCC should accommodate fresh potable water (8.3 lbs per gallon). Before filling the fresh water tank, empty the black and gray tanks to provide for more cargo capacity. \*\*Estimated average based on standard build optional equipment.

Each Forest River RV is weighed at the manufacturing facility prior to shipping. A label identifying the unloaded vehicle weight of the actual unit and the cargo carrying capacity is applied to every Forest River RV prior to leaving our facilities. The load capacity of your unit is designated by weight, not by volume, so you cannot necessarily use all available space when loading your unit. Actual towing capacity is dependent upon your particular loading and towing circumstances, which includes the GVWR, GAWR and GCWR as well as adequate trailer brakes. Please refer to the Operator's Manual of your vehicle for further towing information.

3010DS shown with Black Diamond Walnut cabinetry and Platinum decor.



2860DS (Available on Ford E450)

I ED:TV



2860DS Shown with outside kitchen, including an electric induction cooktop.

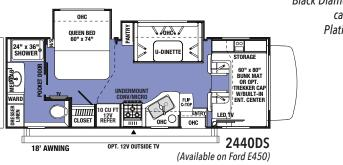


seating with adjustable foot rests.

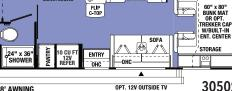


# SUNSEEKER









## PAINT OPTIONS

**STANDARD** Exterior graphics

#### **CARBON** Full body paint

**CANYON RED** Full body paint



FORD CLASSIC	2440DS	2500TS	2860DS	3010DS	3050S	3270S
Wheelbase	182″	182″	202″	220"	220"	220"
GVWR	14500	14500	14500	14500	14500	14500
GAWRR	9600	9600	9600	9600	9600	9600
GAWRF	5000	5000	5000	5000	5000	5000
UVW	11690	11873	12500	12780	12910	12917
GCWR	22000	22000	22000	22000	22000	22000
CCC	2810	2627	2000	1720	1590	1583
Fuel Capacity (Gal.)	55	55	55	55	55	55
Hitch Rating/Tongue Weight	7500/750	7500/750	7500/750	7500/750	7500/750	7500/750
Length - Bumper To Bumper	27'-1"	27'-1"	30'-9"	32'-3"	31'-11"	31' - 11"
Exterior Height With A/C	11'-3"	11'-3"	11'-3"	11'-3"	11'-3"	11'-3"
Exterior Width	101″	101″	101″	101″	101″	101″
Interior Width	95.5″	95.5″	95.5″	95.5″	95.5″	95.5″
Interior Height Front/Rear	84"/77"	84"/77"	84"/77"	84"/77"	84"/77"	84"/77"
Fresh/Grey/Black Water (Gal.)	44/39/39	44/39/39	44/39/39	44/39/39	44/39/39	44/39/39
L.P. Capacity (Lbs.)	41	41	41	41	41	41
Awning Length	18′	18′	16'	15' - 6"	18′	16'
Water Heater (Gal.)	6	6	6	6	6	6
Exterior Storage (Cu. Ft.)	50	50	62.5	101.7	81.8	81.8

# DECOR



SLATE



CABINETRY



BLACK DIAMOND WALNUT

#### Check us out at: www.forestriverinc.com/sunseeker

## **ALL NEW FROM FORD**



WHY ADD

SOLAR?

SAVINGS

OUIET

and safe power source

- Ford 7.3LV8 premium engine
- 6-Speed Ford TorgShift<sup>®</sup> automatic transmission
- 350 HP with 468 lb.-ft. of torque

## **ENHANCE YOUR COOL**


#### **OPTIONAL DUAL AIR CONDITIONING SYSTEM**

(Available on 2860DS, 3010DS, 3050S, 3270S)

· Power shedding system allows smooth operation on a 30 AMP service



## **OPTIONAL ROOF-MOUNT** SOLAR CHARGING SYSTEM **UPGRADE AVAILABLE**



Large panoramic windows with black-out shades for plenty of fresh air and natural light.



12V 4-Port USB charging station (Living room/bedroom, N/A LE)



Cordless charging plate



10.7 Cu.Ft. 12V Refrigerator



LED lights generate almost no heat compared to incandescent lights and use substantially less power.



Winterizing tube provides easy access for quick maintenance includes bypass valve. (N/A 2250SLE, 2550DSLE)



Sunseeker is equipped with a residential mattress for a good night's sleep.



Outside speakers

This compact unit filters water for the entire coach, eliminating unwanted contaminants and odors, ensuring safe drinking water for you and your family. (N/A LE )



7,500 Lb. Tow capacity

(Ford E450)



Sunseeker is appointed with rich residential style cabinetry with soft touch self-closing drawers.



Winegard Air 360+ amplified omni antenna with Gateway 4G WiFi capability can be used while in motion or parked.



Two batteries in a single housing for easy access. (One battery in LE and Transit)



High pressure, oxygen infused shower head conserves water, energy and tank life.



Optional 12V power theater seating with adjustable foot rests (Classic, MBS).



Durable, easy to clean (R-18) crowned fiberglass roof sheds water and doesn't cause black streaks like a rubber roof.



Sunseeker's entry step is integrated into the sidewall. No more slippery, or damaged power steps. (N/A MBS)



Built-in step well lock box adds security. (N/A Transit)



Maxx Air multi-speed power fan recirculates air throughout the entire coach.

Progressive Dynamics patented 4-stage Charge Wizard® converter system has been shown to increase battery life by 2 to 3 times



battery usage and voltage, then selects one of four operating modes to properly charge and maintain the battery. Boost, Normal, Storage and Equalization.



Heated/enclosed holding tanks use warm air from the furnace to protect tanks and valves. (N/A 2250SLE, 2550DSLE, MBS and Transit)



Comfortable sofa with a drink tray converts to a convenient sleeping area.



The 9" touch screen in-dash stereo system pairs up with your smart phone for access to Apple CarPlay/Android Play GPS and other applications. (N/A on LE, MBS and Transit)



This holding tank vent cap eliminates odors and gases from the holding tanks and exhausts them out the roof, without the use of costly chemicals.

#### **INTERACTIVE MOBILE MANUALS**

Download our mobile app or visit our dynamic online manual to enhance your ownership experience. These interactive options provide incredible ease and insight into use, maintenance and enjoyment of your Sunseeker product. Ranging from "How-To" videos, pictures and illustrations of various components, systems and features, to fully searchable content and downloadable PDFs for

individual component owner's manuals, answers are always just a click away. View the online manual at www.forestriverinc.com/ownersmanuals, or download our FREE app from the App Store or GooglePlay!



15,000 BTU ceiling ducted, ultra quiet roof air conditioner with heat pump (Heat pump N/A - Dual AC option, Transit Series)



Extend and retract the power awning with LED lights at just the push of a button. Both arms are adjustable to get just the right angle.



Optional exterior entertainment center (NA LE and Transit)





## **CONSTRUCTION**

Multi-

DARE TO COMPARE

### Layered Laminated **Roof System**

- 1. Crowned Fiberglass Roof
- **2.** Lauan Decking
- 3. **Block Foam Insulation**

#### Vacuum-Bond Laminated Sidewalls

- 7. Decorative Interior Wall Board
- **8.** Tubular Aluminum Framing
- 9. EGS Metal Backers
- **10.** Block Foam Insulation
- **11.** Opening Framed In Aluminum
- 12. Lightweight Composite Waterproof Material
- **13.** Gelcoat Fiberglass Exterior

#### Vacuum-Bond Laminated Floor System

- **14.** Fiberglass Bottom Board **15.** Block Foam Insulation
  - **Floors Throughout**
- **16.** Seamless Floor Decking
- **18.** Aluminum Framing

17. Resilient Cold-crack Resistant



#### Strong, SuperLite Walls All Sunseeker models use SuperLite composite instead of a wood substrate on the sidewalls. It is lightweight, formaldehyde free and is not affected by moisture.



#### SUNSEEKER 2" Wall with Block Foam and SuperLite (R-10) (Ford & Chevy only)



4. A/C Ducts

6 17

> 5. Tubular Aluminum Framing 6. Interior Ceiling Material

1

12



## MERCEDES-BENZ® SERIES

Mercedes-Benz The quality you've come to expect, paired with a fuel efficient diesel platform.

## **MBS TOP FEATURES**

- Lane detection monitoring system
- Multiplex smart phone remote and monitor system
- Trekker cap option with built-in entertainment center and storage IPO overhead bunk
- Swivel driver and passenger seats with removable table
- 10.7 Cu. ft. 12V refrigerator
- Upgraded appliances with 1.3 cu. ft. convection microwave
- Adjustable, electric awning with LED light strip
- Crowned, laminated fiberglass roof
- Standard side view and back-up camera
- Water filtration system
- TruTank accurate tank level monitoring system
- Programmable automatic generator start
- Gel coat sidewalls with "Superlight" composite
- Standard rear stabilizer jacks
- Slide out awning toppers
- Optional 3.2KW diesel generator
- Optional solar powered 12V charging system
- Optional 4-Point hydraulic auto-leveling system

## MBS PREMIUM CAMPING PACKAGE

Every MBS model includes this package.

- Undermount 1.3 cu. ft. stainless steel convection microwave
- Lane detection monitoring system
- Smart phone in-coach remote system
- 10.7 Cu. ft. 12V refrigerator
- Back-up camera/side view cameras with overhead rear view mirror monitor
- Winegard Air 360+ antenna with Gateway 4G WiFi capability
- 12V bedroom TV
- Slide room toppers
- Rear stabilizer jacks
- Leather driver/passenger swivel seating with boosters
- Solid surface kitchen countertops
- Fiberglass running boards
- LP Quick connect
- 15,000 BTU ceiling ducted, ultra quiet roof air with heat pump



2400Q shown with standard power leather swivel seats and booster cushions.

CLOSET ABOVE BUILT-IN DRESSER

**BLUETEC DIESEL ENGINE** 

BlueTec SCR Technology

cleanest diesel engines, delivering more power,

while producing fewer

emissions. The 3.01 V-6

engine boasts 188 hp and

325 lb-ft of rated torque.

is one of the world's

QUEEN BED

15' 6" AWNING

OHC

QUEEN BED

60"x75

24" x 32" SHOWER



54" x 80" BUNK MAT OR OPT. TREKKER CAF W/BUILT-IN ENT. CENTER

2400B

00

54" x 80" BUNK MAT OR OPT. TREKKER CAP W/BUILT-IN ENT. CENTER

24000

12V TV

(Available on Sprinter 3500)

STORAGE

12V TV

(Available on Sprinter 3500)

онс

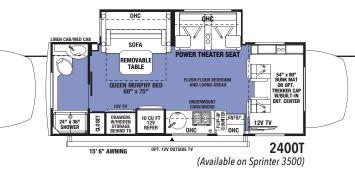
OPT. 12V OUTSIDE T

OPT. 12V OUTSIDE 1

15' 6" AWNING







Both MBS and Transit models are available with standard graphics and a choice of two full body paint schemes.

2400T Murphy bed shown here

with Vermont Oak cabinetry

and Platinum decor.



#### **METALLIC** Full body paint - MBS Shown with the Optional B+ Trekker Cap, available on all MBS Floorplans

**GRAPHITE** Full body paint - MBS Shown with the standard cabover bunk

ystem e	SUNSEEKER MBS	2400B	2400Q	2400T
	Wheelbase	170.3″	170.3″	170.3″
	GVWR	11030	11030	11030
	GAWRR	7720	7720	7720
view	GAWRF	4080	4080	4080
view	UVW	9951	9948	10101
	GCWR	15250	15250	15250
	(((	1079	1082	929
ility	Fuel Capacity (Gal)	26.4	26.4	26.4
	Hitch Rating/Tongue Weight	4200/420	4200/420	4200/420
	Length - Bumper To Bumper	25'-5"	25'-5"	25'-5"
	Exterior Height With A/C	11'-3″	11'-3″	11'-3″
	Exterior Width	94.5″	94.5″	94.5″
	Interior Width	91″	91″	91″
tone	Interior Height Front/Rear	81″	81″	81″
rtops	Fresh/Grey/Black Water (Gal)	35/32/32	35/32/32	35/32/32
	L.P. Capacity (Lbs.)	56	56	56
	Awning Length	15'-6"	15'-6"	15′-6″
ultra	Water Heater (Gal)	6	6	6
np	Exterior Storage (Cu. Ft.)	42.3	30.8	28.7
•				





The ultra-light Sunseeker TS is engineered for fuel efficiency with eco-friendly building materials

- Engineered for fuel efficiency
- Ford EcoBoost 3.5LV6 EcoBoost gas engine with Ford port fuel/direct injection (PFDI)
- 275 HP with 262 lb.-ft. of torque
- 10 Speed automatic transmission

**TRANSIT TOP FEATURES** 

• Ultra-light, eco-friendly building

• Class-leading, pass-through storage

• 5.3 Cu. ft. Eurostyle refrigerator

 8" Touch screen Ford Sync radio All enclosed bathrooms with

privacy door (No wet baths)

• Back-up and side view cameras • Power awning with LED light strip

Passenger swivel seat

materials

• 12V LED TV

microwave

• Frameless windows

Residential style cabinetry

operates on 12V/110/LP • Undermount .9 cu. ft. convection



TS2380 shown in Black Diamond Walnut cabinetry with Slate decor.





TS2370 (Ford EcoBoost 3.5L gas engine)



STANDARD Exterior graphics - Transit

#### OHC DOUBLE BED 54" X 74" TABL DINETT WARD W/DRAWERS BELOW MICRO/ REFER BELOW ENTRY OHC 000

TS2380 (Ford EcoBoost 3.5L gas engine)

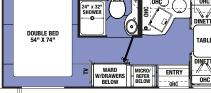
- Exterior speakers
- Interior surround sound entertainment system
- Truma Combi electric heat and high efficiency water heater
- TS2370 includes power twin beds that convert into a queen size bed



SUNSEEKER TS	TS2370	TS2380
Wheelbase	178	178
GVWR	10360	10360
GAWRR	7275	7275
GAWRF	4130	4130
UVW	8714	8145
GCWR	13500	13500
(((	1646	2215
Fuel Capacity (Gal)	25	25
Length - Bumper To Bumper	26'-1"	25'-6
Exterior Height With A/C	10'-5"	10'-5″
Exterior Width	87″	87″
Interior Width	84″	84″
Interior Height Front/Rear	78″	78″
Fresh/Grey/Black Water (Gal)	35/30/28	35/30/30
L.P. Capacity (Lbs.)	41	41
Awning Length	15′	15′
Water Heater (Gal)	2.5	2.5
Exterior Storage (Cu. Ft.)	30.5	29

**\$** 

ALL-WHEEL **DRIVE** AVAILABLE



14' AWNING

- Optional all wheel drive



### **STANDARD FEATURES & OPTIONS**

			1100	-
WARRANTY	LE	CL	MBS	TS
12 Months/12,000 mile basic limited warranty	S	S	S	S
Chassis warranty (see owners manual)				
SYSTEMS	LE	CL	MBS	TS
Battery disconnect	S	S	S	S
Water heater bypass	S	S	S	S
(2) Deep cycle coach batteries	0	S	S	-
(1) Deep cycle coach battery	S	-	-	S
LED lighting	S	S	S	S
Easy Access battery in step-well	S	S	S	S
Built-in step well lock box adds security	S	S	S	-
30 Amp service with power cord	S	S	S	S
60 Amp Progressive Dynamics converter	S	S	S	S
6 Gallon DSI gas/electric water heater	S	S	S	-
30,000 BTU furnace	S	S	S	-
Truma Combi water heater/furnace	-	-	-	S
Emergency start switch	S	S	-	S
Satellite/cable connection	S	S	S	S
13,500 BTU ceiling ducted high efficiency roof air	-	-	-	S
15,000 BTU ceiling ducted, ultra guiet roof air with heat pump	S	S	s	-
(N/A w/dual AC option)				
4.0 KW Gas generator (Ford only)	S	S	-	-
3.6 KW LP generator (Mercedes only)	-	-	S	-
2.8 KW Gas generator (Only available on gasoline model)	-	-	-	S
EZ Ryde upgraded suspension system (Ford only)	-	S	-	-
Water filtration system	-	S	S	S
Heated, enclosed holding tanks and valves (N/A 2250SLE, 2550DSLE)	S	S	-	-
Arctic Package (12V tank heaters)	0	0	S	0
Optional dual A/C with power shedding system (Most models)	-	0	-	-
CO, LP and smoke detector	S	S	S	S
Winegard Air 360+ digital antenna	S	S	S	S
Gateway 4G WiFi capability	-	S	S	S
Firefly multiplex monitoring system with smart phone remote	-	-	S	-
TruTank tank level monitoring system	-	-	S	-
Side-mounted solar prep connection (N/A with roof-mounted solar)	S	S	S	S
190 Watt roof-mounted solar powered 12V charging system (IPO side-mounted charger prep)	0	0	0	0
EXTERIOR	LE	CL	MBS	TS
2" Aluminum framed laminated sidewalls	S	S	-	-
1.5" Aluminum framed laminated sidewalls	-	-	S	S
Superlite composite substrate	S	S	S	S
Gel Coat exterior fiberglass	S	S	S	S
Block foam insulation	S	S	S	S
Power patio awning with LED light strip	S	S	S	S
Slide-out awnings	S	S	S	S
Fiberglass roof	S	S	S	S
One-piece fiberglass front cap	S	S	S	s
Roto-cast storage compartments	s	S	S	s
Driver side security light	-	S	S	-
Fiberglass running boards	_	S	S	S
Aluminum running boards	-	5	-	5
Tinted sliding windows	S	- S	-	-
inited shuniy willdows	3	5	-	-

**O: OPTION • S: STANDARD • -: NOT APPLICABLE** 

\_

-S S \_

S S \_ \_

S S

\_

-S S \_ S

\_ -S \_

0 0 0 \_

\_

\_

\_ 0 0 0

\_ S S S

\_ 0 0 -

S S S S

-

S S S S

S S S S

s S

s

-0 -

\_ 0

\_ 0 -S

-

S S \_ -

\_

s S S

-

S

S S S \_

S S S S

S S S

- | S S S

S S S S

S S

\_ S S S

S S S

-0 0 -

S S S S

S S S S

S S S

S S S S

-S S S

LE CL MBS TS

\_

\_

S -S

\_ S S S

--

S

S \_

S

LE CL MBS TS

S S S

S

S \_

-

-

S S

-

S

LE CL MBS TS

LE CL MBS TS

LE CL MBS TS

S S

\_

\_

\_

S

S

S

\_ -

\_

S

\_

S

S S

S

\_ S

S S

S

S S

-\_

S

LE CL MBS TS

**EXTERIOR** 

Spare tire

Integrated entry step

Stabilizer jacks (2-point)

Power entry step

LP quick connect

Full body paint

**Outside shower** 

Black tank flush

**CAB AREA** 

Tinted frameless windows

Heated, remote exterior mirrors

4,200 Lbs. hitch, 7-pin connector

Outside 12V LED TV (See floorplans)

Power windows and door locks

Swivel driver seat (Ford only)

10.7 Cu. ft. 12V refrigerator

Cordless 12V charging plate

Soft touch self-closing drawer guides

Swivel passenger seat (Ford only)

Color back-up camera with rear view monitor

Power driver seat (Ford only, N/A with swivel option)

Ultra leather driver and passenger seats (N/A Chevy)

Power leather swivel driver and passenger seats

Recessed 3-burner range with flush glass cover

Recessed 2-burner range with flush glass cover

1.3 Cu. ft. convection microwave (Transit - .9 cu. ft. )

5.3 Cu. ft. lightweight LP/Electric 110V refrigerator

Oxygen-infused shower head with flexible extension

Convertible dinette for additional sleeping capacity

Theater seats (Standard on 2400T MBS)

12V LED flat panel adjustable side TV

Maxx Air multi-speed power fan with cover

Child seat head tethers in dinette

Keyless entry (N/A Chevy)

Side view cameras

**KITCHEN** 

BATHROOM

Electric roof fan

Motion sensor light

Black-out roller shades

Black out roller shades

12V USB charging station

Shower skylight BEDROOM

12V Bedroom TV

LIVING ROOM

7,500 Lbs. hitch, 7-pin connector (E450)

5,000 Lbs. hitch, 7-pin connector (Chevy/E350)

Automatic leveling system (4-point) (N/A on Chevy 2500TS only)

9" Touch screen CarPlay/Android radio with USB and Bluetooth (MBS - 10")

HIT.	TITAL
	Trans

#### **PRE-DELIVERY INSPECTION FACILITY**

20,000 square feet of quality assurance. The bare essentials for a premium product. This state-of-the-art facility gives immediate daily feedback to production for quality assurance in every unit built.



Your Local Sunseeker Dealer