







# **OUTFIT TO LAST**

Weekend adventure? Covered. Camping trip with the family? Covered. Job site companion? Covered.

For 50 years we have been covering truck beds with the most innovative, highest quality caps and covers built in the heartland of America: Northeast Ohio. We know you love your truck, which is why our passion is to manufacture the perfect companion for your truck, backed by the industry's best support and warranty. Take a look around, we believe you'll see exactly what you need to outfit your truck for life.



## WHY BUY A.R.E.?



#### **UNMATCHED SERVICE:**

Industry leading support from over 700 dealers & partners throughout the US and Canada.



#### **BUY WITH CONFIDENCE:**

Limited lifetime warranty on all fiberglass caps and covers.



#### MADE IN THE USA:

Every order is custom built right here in the US.



#### **INNOVATION LEADERS:**

Our focus is to live outside the industry norm — designing and developing the most advanced products.



#### **ISO CERTIFIED:**

We are the first and only ISO certified truck cap and cover manufacturer in the US.





# TRUCK CAPS

CX REVO CX EVOLVE **Z/Z2** CX CLASSIC **OVERLAND** TOOLMASTER HD

## **FORD**







## GM







## RAM







## **TOYOTA**







## NISSAN







### **CX REVO™**

### **WELCOME TO THE NEXT GENERATION** OF TRUCK CAPS

#### CX REVO: STANDARD FEATURES

- Paint-to-match
- Frameless tailgate formed rear door (PATENT PENDING)
- Frameless all glass side windows
- Slam latch system
- 12V LED dome light with ActiveTilt™
- OneMotion<sup>™</sup> handle (optional keyless entry available)

12V LED DOME LIGHT WITH ACTIVETILT™

Dark gray headliner





OPTIONAL FRAMELESS SLIDING WINDOW OPTIONAL RETRACTABLE SCREEN OPTIONAL PET SCREEN

### **CX EVOLVE™**

Our CX REVO & EVOLVE GENERATIONS flip the script on what you thought you knew about truck caps. With the industry's first tailgate formed rear door (patent pending), urethane side window technology, ActiveTilt™ LED light activation and OneMotion™ intuitive rear door handle, these new generations are the premier choice for today's trucks.



#### CX EVOLVE: STANDARD FEATURES

- Paint-to-match
- Frameless tailgate formed rear door (PATENT PENDING)
- Aluminum framed half slider side window
- Slam latch system
- OneMotion<sup>™</sup> handle
- 12V LED dome light
- Dark gray headliner

#### CX EVOLVE: OPTIONS

- Outdoorsman vented windoor
- Aluminum paneled windoor
- Glass windoor
- Keyless entry
- Pet screen



ONE MOTION™ INTUITIVE HANDLE

ALUMINUM FRAMED HALF SLIDER WINDOW

# TURN YOUR TRUCK INTO AN SUV

- Paint-to-match
- Frameless door with contour strip
- Slam latch system
- Patented palm handle with automotive lock
- Screen Vent windows
- Optional keyless entry
- Limited lifetime warranty

### THE NEW Z2

- Featuring frameless all glass side window
- Check with your A.R.E. dealer for current model availability



DARK GRAY HEADLINER





SCREEN VENT WINDOW







CONTOUR STRIP

HIDDEN HINGE SYSTEM

## CX CLASSIC™



**CONSUMERS DIGEST** A BEST BUY!



ALUMINUM FRAMED HALF SLIDER W/ CORNER FASCIA









### THE VALUE LEADER

- Paint-to-match
- Aluminum framed single T door
- Aluminum framed half slider windows
- Multiple side window options
- Limited lifetime warranty





ALUMINUM FRAMED HALF SLIDER

WINDOWS

ALUMINUM FRAMED SINGLE T DOOR







CONTINUOUS HINGE SYSTEM

## **OVERLAND**<sup>TM</sup>



### IN A CLASS OF ITS OWN

- Paint-to-match
- Mid-rise styling offers additional headroom
- Aluminum framed single T door
- Aluminum framed half slider with corner fascia windows
- Multiple side window options
- Optional fiberglass walk-in door
- Limited lifetime warranty





OPTIONAL RIVAL™ LED LIGHT BAR (REPLACES FRONT VISTA GLASS)



REAR DOOR





WITH CORNER FASCIA WINDOW





OPTIONAL SCREEN VENT WINDOW FRONT VISTA GLASS (NOT A SKYLIGHT)

### **AERODYNAMIC DESIGN**

- Paint-to-match
- Wedge design
- Aluminum framed single T door
- Aluminum framed half slider windows
- Multiple side window options
- Limited lifetime warranty

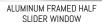




AERODYNAMIC DESIGN HELPS IMPROVE FUEL ECONOMY.



SINGLE T HANDLE







## **TOOLMASTER**™

# CONTRACTOR-GRADE DURABILITY

For years, A.R.E. has manufactured highquality fiberglass caps and tonneau covers as well as rugged aluminum units for commercial use. With our contractor packages, you can have the appearance and style benefits of our fiberglass caps with the security and functionality of our commercial units.





### ToolMaster XX



#### POPULAR OPTIONS:

ToolMaster\*

- Aluminum paneled windoors
- Aluminum paneled rear door
- Side toolboxes
- AluRack ladder rack

ALURACK® COMMERCIAL LADDER RACK

• 12V LED dome light and dual rope lights



TOOLBOXES ARE ENGINEERED FOR

MAXIMUM SPACE CAPACITY



### HDTA

### BUILT TO DO MORE

- Paint-to-match
- Available for CX and MX cap profiles
- Aluminum framed single T door
- Aluminum framed half slider with corner fascia windows
- Multiple side window options
- Limited lifetime warranty





A TRUCK HERO COMPANY

OPTIONAL ALUMINUM PANELED WINDOORS WITH FOLDING T-HANDLES



OPTIONAL ALUMINUM PANELED STAND
REAR DOOR WITH FOLDING



RNAL ALUMINUM ETON



OPTIONAL DIAMOND PLATE TOOLBOXES (DEPTH 12"–16") DEPENDING ON TRUCK MODEL



TIONAL HD SERIES ROOF RACK (ONLY RACK WITH 550LB WEIGHT RATING)

FOR MORE INFORMATION, REFER TO MODEL SPECIFIC SPECIFICATIONS.

(PAGE 30)



# TRUCK BED COVERS

FUSION DOUBLECOVER LSII 3DL

## **FORD**







## GM







## RAM







## TOYOTA







## NISSAN







## FUSION™



## DOUBLECOVER™

### LIFTS UP AND RETRACTS FOR QUICK AND EASY BED ACCESS.

- Lifts up & retracts (PATENT PENDING)
- Front open canister
- Center lock
- Recessed side handles for retracting
- Aluminum construction with powder coat finish



#### FUNCTIONALITY MULTIPLIED.

The industry's only bed cover that allows you to have quick bed access with its heavy duty front hinge, but also achieve optimal bed access with its retracting feature. DoubleCover also gives you the peace of mind of getting to your gear no matter the weather conditions.





WWW.4ARE.COM A TRUCK HERO COMPANY

### **AWARD WINNING DESIGN**

Paint-to-match

• Designed to mirror your trucks hood

Slam latch system

Painted patented palm handle

Lift assist arms

✓ = STANDARD FEATURES
= OPTIONAL FEATURES

Rival™ LED Dome Light (battery)
=

Rival™ LED Rope Light
=

Sport Wing
=

Keyless Entry
=

Painted Patented Palm Handle
✓

Slam Latch System
✓

12-Volt Power Strip
=

Interior Clothes Rod
=

Dark Gray Headliner
✓

• Weighs 90-120lbs

Limited lifetime warranty

PAINTED PATENTED PALM HANDLE EXTRA WIDTH AT FRONT CORNERS



FRONT FITS DOWN AND

OVER TRUCK BED

CONTINUOUS FRONT HINGE

3DL™

### **UNPARALLELED ACCESS**

- Paint-to-match
- Cover opens from the rear of the truck by the front hinge
- One door on each side
- Slam latch system
- Black patented palm handle

- Lift assist arms
- Weighs 110-130lbs
- Approx. four inches of additional storage above bed rail
- Limited lifetime warranty

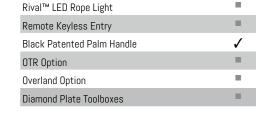












OPTIONAL DIAMOND PLATE TOOLBOX OPTIONAL RIVAL LED ROPE LIGHT

ENTIRE COVER OPENS CONVENIENT SIDE ACCESS
TO YOUR TRUCK BED

OTR Option

Overland Option

Diamond Plate Toolboxes

DARK GRAY HEADLINER

### **ACCESSORIES**

### RIVAL | LED LIGHTING







- Cube and flush mount
- Light bars (10", 30", 40" & 50")
- Safety/warning lighting

- Auxiliary lighting
- Cap and cover interior lighting



## ASCEND | ROOF BASKET



- Sizes: 55" x 42". 55" x 47". 55" x 52"
- Aluminum with black textured powder coat
- Low profile mounting

- 360 degree light attachments
- Protective mesh screens for lights



#### TOPPERELIFT

#### CAP LIFT SYSTEM



- Raises 17.5 inches in under 30 seconds
- All electric 12 volt system
- Self-locking actuators
- 1 year warranty

- Optional Weekender Tent Package color options: Grey and Tan
- System is capable of lifting 900 lbs
- Simple DIY installation

### TRUCKVAULT | STORAGE DRAWERS



- Comes standard with two drawers, and folding t-handle lock
- No-drill turn buckle installation
- 5/8" medium density overlay (MDO) top surface will support up to 2,000 lbs. on top of TruckVault®
- Exterior finish: dark gray polypropylene, matches A.R.E. cap or cover carpeted interior option
- Interior finish: drop-in ¼" rubber mat
- Limited lifetime warranty see your local retailer or www.truckvault.com
- L x W x H: 39–48" x 46–94" x 10.5– 12.5" based on truck model
- Standard drawer depth: 8"
- Each drawer holds up to 250 lbs.

### FREDEL DE SLIDING BED TRAY



- Full-length real plywood deck
- Non-skid surface helps keep contents in place
- Easy access to all items in your truck's bed
- Limited five year warranty
- Steel frame
- Powder coated finish

### **BEDRUG®** | BEDLINER



- Available in full drop-in liner or BedRug Mat (floor only)
- Bleach, oil, and battery acid washes off
- Knee-friendly 3/4" cushioned floor
- Anti-skid surface prevents cargo from shifting
- Easily cleaned with just water
- Limited lifetime warranty

WWW.4ARE.COM A TRUCK HERO COMPANY

## FEATURES & ADDITIONAL OPTIONS

### FEATURES AND OPTIONS

IMAGES	C STANDARD - SETTIMAL	Z	Z2	CX	CX	CX	٧	OVERLAND	MX Classic	TW	TOOL	CX	МХ
Page 31	✓ = STANDARD   = OPTIONAL			REVO	EVOLVE	CLASSIC	CLASSIC			CLASSIC	MASTER	HD	HD
	Paint-to-Match	1	/	1	<b>√</b>	<b>√</b>	<b>√</b>	1	<b>√</b>	<b>√</b>	<b>√</b>	<b>√</b>	/
A		-	-	-	-	-			-	-	-		
	SIDE WINDOWS												
	Aluminum Framed Half Slider						1	1		1	/		
R	Aluminum Framed Half Slider w/ Corner Fascias	-			<b>√</b>	✓			√			1	1
C	Pet Screen		-	-				-	-	-			-
_	Glass Windoor							-					
D	Aluminum Paneled Windoor							-	-	-			-
3	Outdoorsman Vented Windoor							-				-	-
7	Aluminum Paneled Windoor w/ Folding T							-	-			-	
G	Screen Vent	1				-							
	Frameless All Glass Window		1	1									
	Frameless Sliding Window			1									
	Frameless Pop Out Window (Coming Soon)		-										
	FRONT WINDOW												
	Aluminum Framed Picture Window	1			✓	1	1	/	1	1	1	1	1
	Aluminum Framed Sliding Window							-					
	Aluminum Framed Tilt-Down Picture Window		-	-				-			-		
Time!	Aluminum Framed Tilt-Down Sliding Window							-			-		
_	Frameless All Glass Window		-	-									
	Frameless Sliding Window		1	1									
	REAR DOOR												
	Aluminum Framed Single T Door					1	1	1	/	/	1	1	1
	Aluminum Framed Double T Door										-		
	Aluminum Paneled Single T Door											-	-
-	Aluminum Paneled Double T Door												
	Aluminum Paneled Door w/ Folding T												
- 1	Frameless Door w/ Contour Strip	1	1										
	Frameless Tailgate Formed Door			/	1								
THE	Keyless Entry												
	Full Fiberglass Walk-in Door (Avail w/ Back-up Camera)	_	_			-							
-	Palm Handle	1	1								_		_
	OneMotion Handle			/	1								
	INTERIOR OPTIONS			V									
	Dark Gray Headliner	1	1	1	1			-					
4.	Battery Powered LED Dome Light							-			-		
<b>V</b>	12V LED Dome Light					- 1		- :			- 1		
V	Prop Switch for 12V Light												
	ActiveTilt for 12V Light		_	1			-						
					-								
-	Center Rope Light							- :					
_	Dual Rope Lights		-						-				
₩	Clothes Rod	-	-	-				-					
M	.035 Aluminum Side Toolbox										_		
	.063 Diamond Plate Side Toolbox							_	_				-
N		-	-	-	-	-			-	-	-	-	-
- 1	EXTERIOR OPTIONS												
	Roof Tracks Only	-	-									-	-
#	Yakima Skyline Towers w/ CoreBar Rack (Steel)		-	-	-	-		-		-	-		-
Till .			-	-									-
	HD Series Roof Rack (550lb Capacity)												-
	Rival LED Light Bar (Replaces Front Vista Glass)												
1	A.R.E. Rod Pods (8' 4")	-	-	-	-	-		-		-			
	A.R.E. Ascend Roof Basket	-	-	-				-					
N R	AluRack Commercial Rack	-	-	-				-					
_	Kargo Master Roof Rack												

NOTE: not all options are available for all trucks. A.R.E. maintains the right to add, delete, or change suppliers and/or designs of options when necessary to maintain or improve the overall quality without written notice. \*Cannot guarantee watertight seal


### LIMITED LIFETIME WARRANTY

A.R.E. warrants to you, the original retail purchaser of an A.R.E. brand fiberglass truck cap or cover, that the body will be structurally free from defects in material and workmanship for as long as you own the product and the original vehicle. The body includes the fiberglass shell and mounting rails only. A.R.E. warrants to you, the original purchaser, for as long as you own your cap that the exterior paint will not abnormally fade or peel due to material or workmanship defect faster than the original pickup it was installed on by an authorized A.R.E. retail dealer. For your specific warranty, please refer to the warranty document you received at the time of purchase.

CAP SPEC	CIFICATIONS	MAXIMUM HEIGHT From Baserail	MINIMUM REAR Door Clearance	APPROXIMATE Gross Weight
7	Mini	20"	29.5"	130 lbs.
L	Full and Mid Size	23"	32"	180 lbs.
СХ	Mini	20"	33.5"	130 lbs.
ЬΛ	Full and Mid Size	23"	36"	175 lbs.
1417	Mini	26"	35"	150 lbs.
MX	Full and Mid Size	28.5"	38"	190 lbs.
	Walk-In Door	-	-	62 lbs.
OVERLAND	Mini	20"	33.5"	135 lbs.
UVENLAND	Full and Mid Size	23"	36"	180 lbs.
TW	Mini	28.5"	39"	155 lbs.
IVV	Full and Mid Size	31"	45"	195 lbs.
V	Mini	20"	33.5"	130 lbs.
V	Full and Mid Size	23"	36"	175 lbs.
IID	Only available in	WEIGHT DATING	HD ROOF RACK	TOOLBOX
Пυ	the CX and MX cap profiles	WEIGHT RATING	550lbs	200lbs per side

### VISIT US ONLINE

Visit www.4are.com to learn more as well as see additional photos and videos on our products. You are also able to build your custom A.R.E. product with our Build Your Own feature - which takes you step-by-step through creating the perfect product for your needs.



WWW.4ARE.COM A TRUCK HERO COMPANY







WWW.4ARE.COM / 1.800.649.4ARE











A.R.E. AUTHORIZED DEALER



P.O. Box 1100, Massillon, Ohio 44648
www.4are.com / 1.800.649.4ARE
contact@4are.com
www.facebook.com/aretruckcaps
@areaccessories
© A.R.E. Accessories, LLC., 2019

#### ATTN: STATE OF CALIFORNIA CONSUMERS

**WARNING:** Cancer and Reproductive Harm-www.P65Warnings.ca.gov.

Products in this brochure are subject to California Prop 65.

08427/208 04/2019





