

TEDAD



LIGHT & EASY.

a late of the second

The Forest River Cherokee Wolf Pup travel trailers are lightweight and easy to tow which makes them a great choice for any kind of traveling you want to do! With ample tank capacities and an abundance of storage, the Cherokee Wolf Pup is a step above its competition.

ADDED #00













14CC

BEST OF BOTH WORLDS

INTERIOR / GLACIER

Weighing in under 3,000 pounds this 19' travel trailer packs a lot of features in a small space. The rear entry design creates a split bath that allows you to use bath facilities simultaneously. Despite the trailers size nothing is lost in the kitchen which features a flush mount glass cook top, huge sink, ample counter space, and a segment leading 10.3 cu.ft. double door refrigerator.





4 / WOLF PUP 2021



16BHS

FAMILY BUNK HOUSE

INTERIOR / GLACIER

Providing sleeping for as many as 5, this family friendly trailer has a large kitchen with a flush mount glass cooktop, huge sink, ample counter space, and a 10.3 cu.ft. double door refrigerator. There is storage throughout the trailer with a large exterior pack and play door to access storage under the bottom bunk. Exterior features include full-size power awning, mini kitchen, MORryde stable step, RVQ quick connect system, standard coach stabilizing system, and LED lighting.













16FQ

PERFECT FOR TWO

INTERIOR / GLACIER

The Cherokee Sleep System allows you to convert your bed to a comfortable sofa in seconds. The large kitchen boasts a flush mount glass cook top, huge sink, ample counter space, and 10.3 cu.ft. double door refrigerator. The rear bathroom showcases a large sink area with cabinet storage below. Exterior features include a full size power awning, outside mini kitchen, MORryde stable step, RVQ quick connect system, standard coach stabilizing system, and LED lighting.





















17JG THE FA

THE FAMILY CAMPER

The 17JG is the embodiment of the family camper. The large U-shaped dinette offers great seating, full-size pull-out drawers, as well as additional sleeping for two adults. The master queen bed offers comfort, while housing huge under bed storage. A functional modern chef's kitchen, and bathroom round out the interior of this class leading unit. The exterior under awning space provides ample entertaining space with the exclusive Pup kitchen, LED Power awning, exterior speakers, and TV bracket.

















18TO

THE HIDDEN BUNK PLAN

The 18TO features a full slide-out with queen bed, dinette and sofa with hidden bunk functioning as a great camper for both couples and families sleeping up to six. Enjoy full under bed storage, large dinette drawers and overhead cabinetry. The rear TV placement provides viewing from the entire interior. Coupled with the gourmet kitchen, and functional bath, you have everything you need to enjoy a rainy day. Outside includes under awning entertainment with Pup Kitchen, and LP quick connect!



ADVANTAGE PACKAGE

* Optional package. Not all items available on all models. See participating dealers for details.



14" Tires for improved towing in place of 13"



26" Wide Door IPO 22" Door



Outside Storage Door



Exterior IIOV Recept



Large Exterior Folding Assist Handle



Aerodynamic Smooth Radius Front Profile



High Impact Front metal IPO corregated metal



Solar Prep and Wiring



Safe Ride Roadside Assistance



Monitor Panel for Tanks and Battery Levels



TV Antenna with Hookups

CAMPING PACKAGE

* Optional package. Not all items available on all models. See participating dealers for details.







55 AMP Converter



Large High Output Microwave



High Output Cooktop

YouTube



Bathroom Fan



Full Length Awning



High Flo Water Pump



High Rise Faucet



Nitro Filled Tires



One-piece, Walkable Decked Roof



Oversized Dinette with Removable Table

SAFETY PACKAGE

⁶ Optional package. Not all items available on all models. See participating dealers for details.

YouTube



Carbon Monoxide Detector



Emergency Exit Windows



Fire Extinguisher







LP Gas Detector



A WARNING Tust smoke alarm operation after veh vide hac beer in storage, before each ring, and at least once per weak during use. Failure to do so mor result in death or serious injury.

Smoke Detector

LIMITED PACKAGE

* Optional package. Not all items available on all models. See participating dealers for details.

YouTube



Cannon™ I2V, High Efficiency, Il Cubic Foot Residential Refrigerator with Travel Lock



13,500 BTU Air Conditioner



14" Premium Wheel Package



20,000 BTU Furnace



6 Gallon Gas/Electric DSI Water Heater



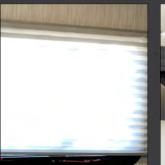
8" Ceiling Mounted, 200W Subwoofer with Accent Lighting



Four Stabilizer Jacks



LED Interior Lights



Night Shades



Upgraded Stainless Range Hood with Light and Fan



Power Awning



Cherokee Sanitizer



Cherokee Total Control App & Remote Control System



Detachable Power Cord



Entertainment System



Exterior LED Light Strip at Awning



External Porch Scare Light

LIMITED PACKAGE

YouTube



Real Blackout Glass, Safety Slam, Friction Hinge Entry Door with Window and Shade Prep



Cherokee Back up Camera System



Seamless Countertop



Cherokee Exclusive Stable Step with Oversized Landing, 600LB. Capacity, Quick Release and Kick Plate



Stereo with Inside and Outside Speakers



Tire Pressure Monitors



Outside Shower with Hot and Cold Water



Wolf Pup Quick Jack





Seamless Roofing Membrane with Heat Reflectivity






Spare Tire



Tongue and Groove Plywood Flooring







Flushmount Range with Cover



USB charging stations (Beds, Bunks, Table where Applicable)



Power Gear[™] Frame Technology and Space Saver Rail Design

13 / WOLF PUP 2021



Shower Tub Surround






BLACK LABEL EDITION

* Optional package. Not all items available on all models. See participating dealers for details.

The Cherokee is proud to offer the Black Label Edition as an optional upgrade to the brand. The Black Label Edition includes all the regular standard Cherokee features along these additional highlights shown.



Gel Coated Fiberglass – Power Tongue Jack – Aluminum Rims LED Exterior Clearance and Taillights



Automotive Frameless Windows Package



Residential Pullout Faucet



Hands Free Baggage Door Catch

Overgreen

Pillowtop Mattress



LG Solid Surface Countertop



Solid Wood Cabinet Doors



Deep Stainless Steel Sink



Thermo-Foil Arctic Insulation



Battery Disconnect



Battery Minder



Designer Fabric





	TR14CC	TR16BHS	TR16FQ	TR16HE	TR16PF
DRY HITCH WEIGHT	400-LBS	377-LBS.	444-LBS.	420-LBS.	335-LBS.
SHIP WEIGHT	2865-LBS.	3078-LBS.	3012-LBS.	3290-LBS	3565-LBS.
UNLOADED VEHICLE WEIGHT	2884-LBS.	3097-LBS.	3031-LBS.	3309-LBS.	3584-LBS.
CARGO CARRYING CAPACITY	1016-LBS.	780LBS.	913-LBS.	611-LBS.	1851-LBS.
AXLE WEIGHT	2465-LBS.	2701-LBS.	2568-LBS.	2870-LBS.	3230-LBS.
EXTERIOR LENGTH	19'1"	21' 7"	21'-7"	22'-4"	22'-4"
EXTERIOR HEIGHT W/A/C	10'-6"	10'-6"	10'-6"	10'-6"	10'-6"
EXTERIOR WIDTH	85"	85"	85"	85"	85"
GREY CAPACITY	23-GAL.	23-GAL.	23-GAL.	23-GAL.	23-GAL.
BLACK CAPACITY	23-GAL.	23-GAL.	23-GAL.	23-GAL.	23-GAL.
FRESH CAPACITY	26-GAL.	26-GAL.	26-GAL.	26-GAL.	26-GAL.





BHC





18RJB



CLICK OR SCAN FOR FLOORPLAN SHEET

TRAVEL TRAILERS

	TR16TS	TR17JG	TR18TO	TR18RJB
DRY HITCH WEIGHT	470-LBS.	430-LBS.	437-LBS.	426-LBS
SHIP WEIGHT	3185-LBS.	3860-LBS	3778-LBS.	3416-LBS.
UNLOADED VEHICLE WEIGHT	3204-LBS.	3879-LBS.	3797-LBS.	3435-LBS.
CARGO CARRYING CAPACITY	766-LBS.	1120-LBS.	1201-LBS.	1564-LBS.
AXLE WEIGHT	2715-LBS.	3430-LBS.	3341-LBS.	2990-LBS.
EXTERIOR LENGTH	21'-7''	23'-2"	23'-0"	22'-7"
EXTERIOR HEIGHT W/A/C	10'-6"	10'-6"	10'-6"	10'-6"
EXTERIOR WIDTH	85"	85"	85"	85"
GREY CAPACITY	23-GAL.	23-GAL.	23-GAL.	23-GAL.
BLACK CAPACITY	28-GAL.	23-GAL.	23-GAL.	23-GAL.
FRESH CAPACITY	26-GAL.	26-GAL.	26-GAL	26-GAL.







WWW.FORESTRIVERING.COM



A Berkshire Hathaway company.

YOUR WOLF PUP DEALER

All information contained in this brochure is believed to be accurate at the time of publication. However, during the model year, it may be necessary to make revisions and Forest River. Inc., reserves the right to make all such changes without notice, including prices, colors, materials, equipment and specifications as well as the addition of new models and the discontinuance of models shown in this brochure. Therefore, please consult with your Forest River. Inc., dealer and confirm the existence of any materials, design or specifications that are material to your purchase decision, Litho, U.S.A. FOR 1908 W: 2021.09.27

www.forestriverfrog.com

PRE-DELIVERY INSPECTION FACILITY

20,000 square feet of quality assurance. The bare essentials for a premium product. This state-of-the-art facility gives immediate daily feedback to production for quality assurance in every unit built.



24/7 EMERGENCY **ROADSIDE ASSISTANCE** WITH VEHICLE PURCHASE*

TOWING WINCH-OUT MOBILE MECHANIC JUMP-STARTS TIRE CHANGES **TECHNICAL** FLUID DELIVERY SUPPORT DEALER LOCATOR LOCKOUT SERVICE SERVICES



***VALID FOR 1 YEAR FROM DATE OF PURCHASE**

Specification Definitions

GVWR (Gross Vehicle Weight Rating) - is the maximum permissible weight of the unit when fully loaded. It includes all weights, inclusive of all fluids, cargo, optional equipment and accessories. For safety and product performance do NOT exceed the GVWR.

GAWR (Gross Axle Weight Rating) - is the maximum permissible weight. including cargo, fluids, optional equipment and accessories that can be safely supported by a combination of all axles.

UVW (Unloaded Vehicle Weight)* - is the typical weight of the unit as manufactured at the factory. It includes all weight at the unit's axle(s) and tongue or pin and LP Gas. The UVW does not include cargo, fresh potable water. additional optional equipment or dealer installed accessories.

*Estimated average based on standard build optional equipment.

CCC (Cargo Carrying Capacity)** - is the amount of weight available for fresh potable water, cargo, additional optional equipment and accessories. CCC is equal to GVWR minus UVW. Available CCC should accommodate fresh potable water (8.3 lbs per gallon). Before filling the fresh water tank, empty the black and gray tanks to provide for more cargo capacity.

** Estimated average based on standard build optional equipment

FREE MEMBERSHIP to Forest River Owners' Group

Each Forest River RV is weighed at the manufacturing facility prior to shipping. A label identifying the unloaded vehicle weight of the actual unit and the cargo carrying capacity is applied to every Forest River RV prior to leaving our facilities.

The load capacity of your unit is designated by weight, not by volume, so you cannot necessarily use all available space when loading your unit.