

SUPER STAR

2023 SUPER CLASS C MOTOR COACH

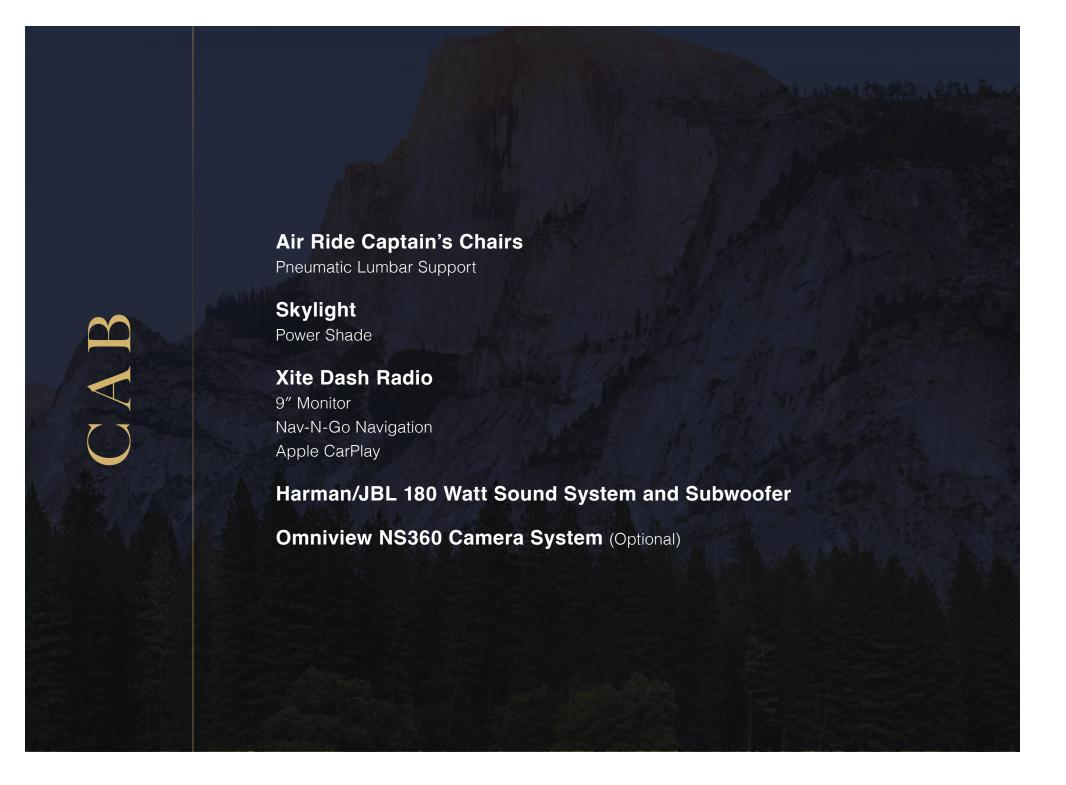




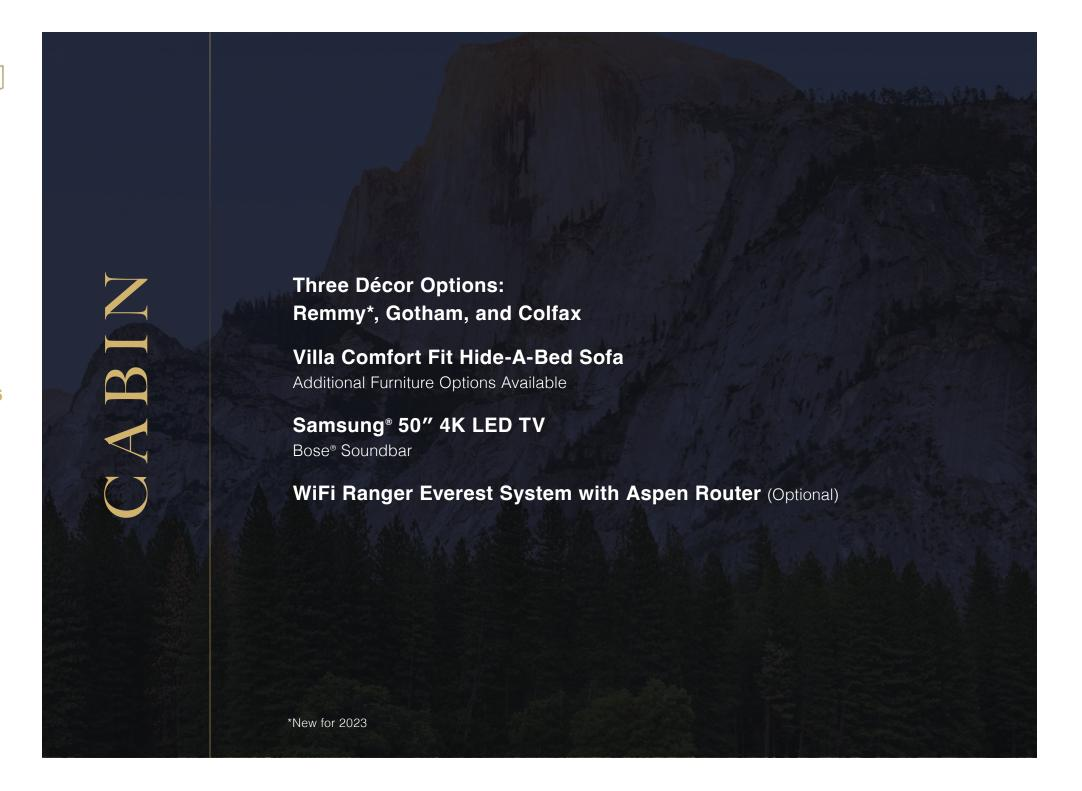
Freightliner® M2 106 Chassis

Cummins® L Engine // 360 HP // 1150 lb./ft. torque Colfax Full-Paint Masterpiece Finish™ Exterior

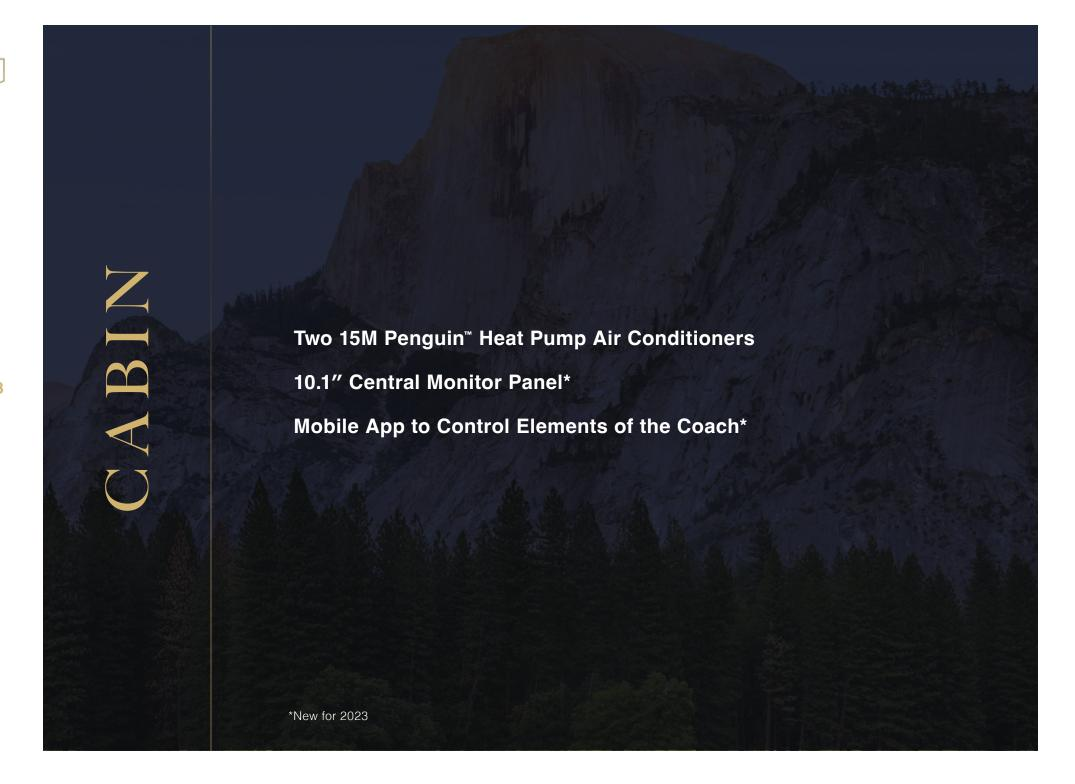




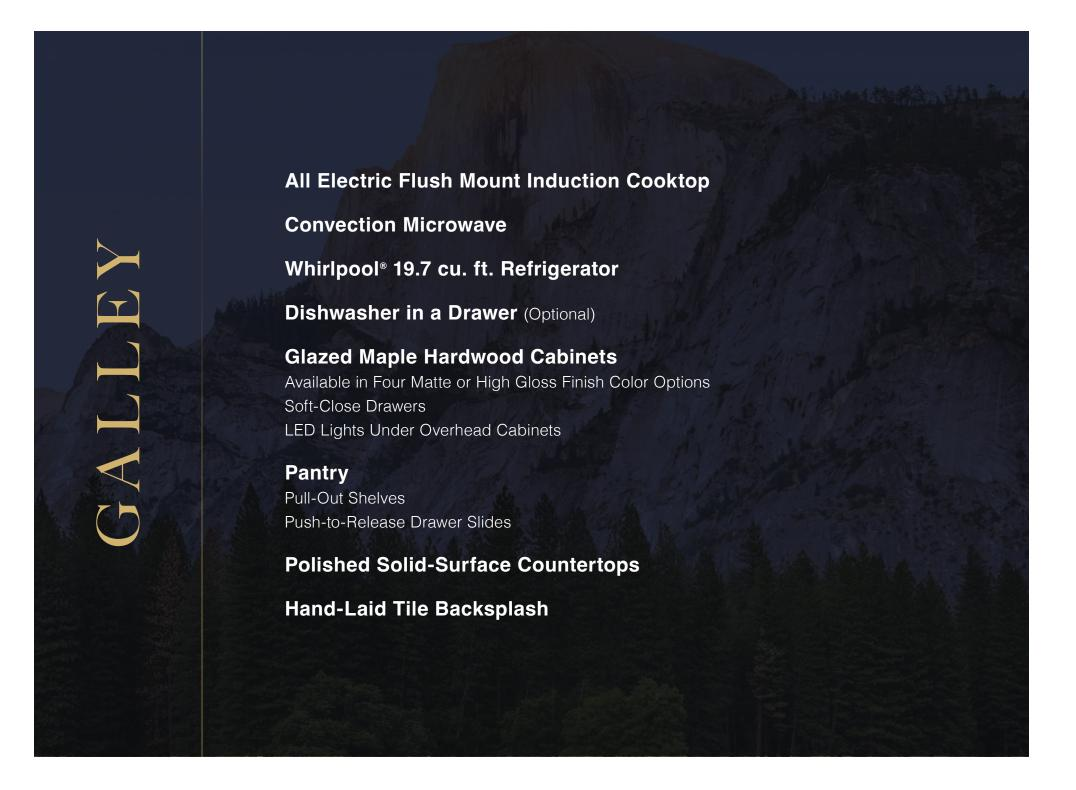






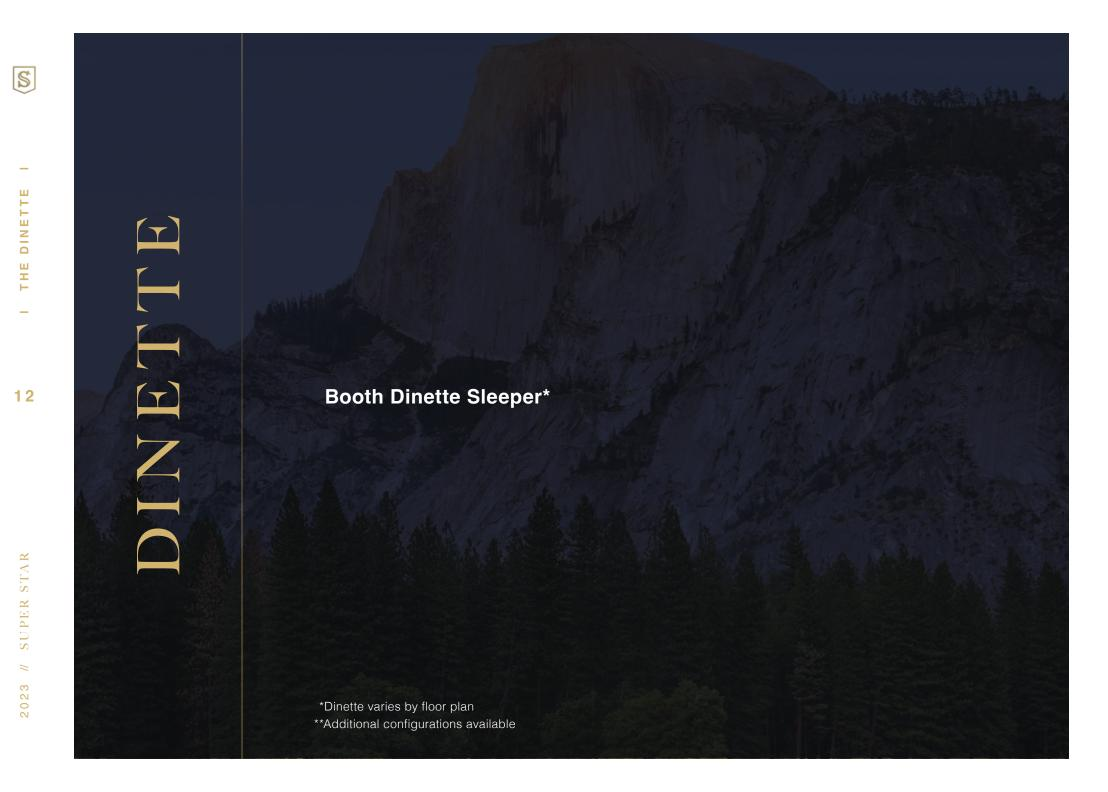








S

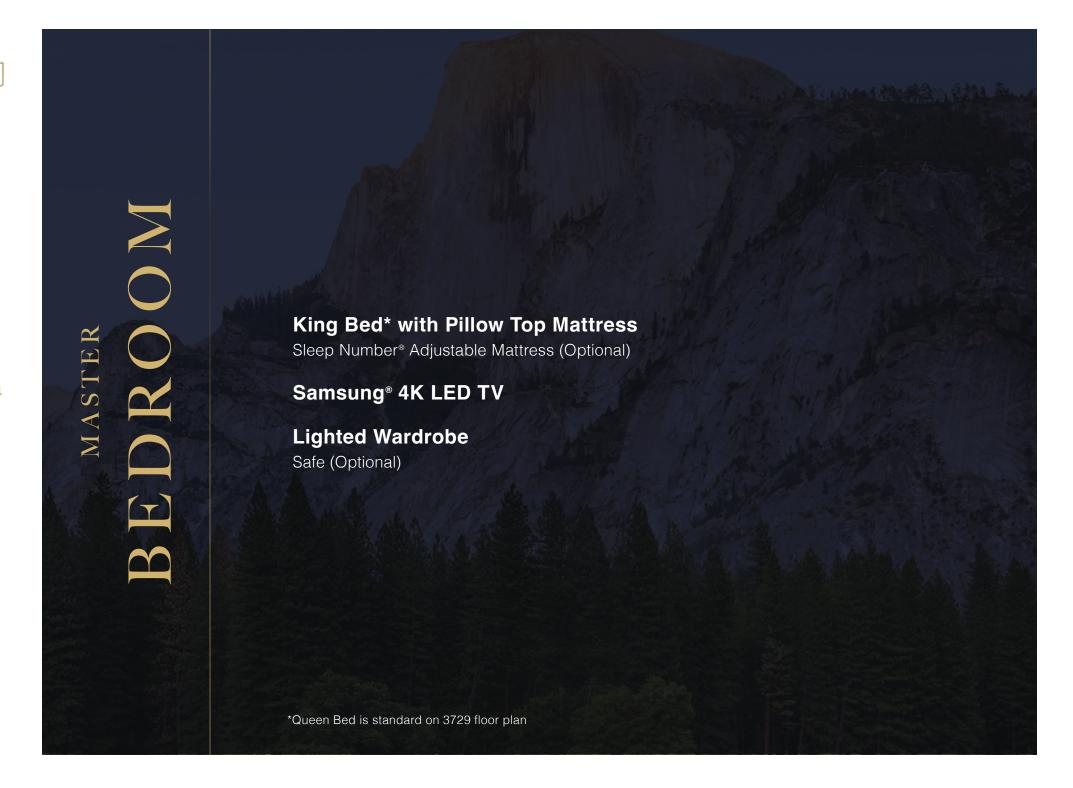




















Rear Cap Storage **Exterior Shower** 8.0 kW Cummins Onan® Diesel Generator 25w Solar Panel (to charge chassis battery)









COLFAX INTERIOR a. Furniture/Fabric b. Flooring c. Counter Top





*Exterior colors and interior décor options can be matched to customer preference.

CABINET FINISHES









*Available in High Gloss or Matte Finish

23





GOTHAM INTERIOR a. Furniture/Fabric b. Flooring c. Counter Top



*Exterior colors and interior décor options can be matched to customer preference.

CABINET FINISHES



*Available in High Gloss or Matte Finish



REMMY INTERIOR a. Furniture/Fabric b. Flooring c. Counter Top



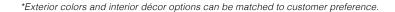












CABINET FINISHES









*Available in High Gloss or Matte Finish





Length: 37' 11"



3727

Length	37′ 11″
Width	101.5″
App. Overall Height	13′ 0″
Interior Width	95.5"
Interior Height	83″

Grey Tank	60 gal.
Sewage Tank	40 gal.
Water Tank	150 gal.
Propane Tank	0 gal.
Furnace	50,000 btu

Length: 37' 11"



3729

Lengin	3/ 11
Width	101.5"
App. Overall Height	13′ 0″
Interior Width	95.5"
Interior Height	83″

Grey Tank	60 gal.
Sewage Tank	40 gal.
Water Tank	150 gal.
Propane Tank	0 gal.
Furnace	50,000 btu



Length: 40' 11"



4059

Length	40′ 11″
Width	101.5"
App. Overall Height	13′ 0″
Interior Width	95.5"
Interior Height	83″

Grey Tank	60 gal.
Sewage Tank	40 gal.
Water Tank	150 gal.
Propane Tank	0 gal.
Furnace	50,000 btu

Length: 40' 11"



4061

Length	40′ 11″
Width	101.5″
App. Overall Height	13′ 0″
Interior Width	95.5"
Interior Height	83″

Grey Tank	60 gal.
Sewage Tank	40 gal.
Water Tank	150 gal.
Propane Tank	0 gal.
Furnace	50,000 btu

Length: 40' 11"



4065

Length	40′ 11″
Width	101.5"
App. Overall Height	13′ 0″
Interior Width	95.5"
Interior Height	83"

Grey Tank	60 gal.
Sewage Tank	40 gal.
Water Tank	150 gal.
Propane Tank	0 gal.
Furnace	50,000 btu

QUALITY YOU CAN FEEL

Like a fine home, the 2023 Super Star is framed 16 inches on center, and is covered by a fiberglass roof with an integrated gutter rail.

FREIGHTLINER®											
FLOOR PLAN	ENGINE HP	AXLE RATIO	FUEL CAP.	WHEEL BASE	FRONT GAWR	REAR GAWR	TAG GAWR	GVWR	GCWR	APP. UVW	APP. NCC
3727	360	4.89	100 gal.	320	16000 lb.	24000 lb.	n/a	40000 lb.	60000 lb.	33500 lb.	6500 lb.
3729	360	4.89	100 gal.	320	16000 lb.	24000 lb.	n/a	40000 lb.	60000 lb.	34000 lb.	6000 lb.
4059	360	4.89	100 gal.	345	17200 lb.	24000 lb.	n/a	41200 lb.	60000 lb.	34500 lb.	6700 lb.
4061	360	4.89	100 gal.	345	17200 lb.	24000 lb.	n/a	41200 lb.	60000 lb.	34000 lb.	7200 lb.
4065	360	4.89	100 gal.	345	17200 lb.	24000 lb.	n/a	41200 lb.	60000 lb.	34300 lb.	6900 lb.

The content in our literature depicts and describes products that are subject to change. For the most recent images and information, please visit NewmarCorp.com.

Lengths, heights, widths, and dry weights are approximate. Weight will vary based on optional equipment added to the above base weight.

GAWR: Gross Axle Weight Rating is the maximum permissible weight for an axle.

GVWR: Gross Vehicle Weight Rating is the maximum permissible weight for a fully loaded motor coach.

GCWR: Gross Combination Weight Rating is the value specified by the manufacturer of the vehicle as the maximum allowable loaded weight of this motor coach and any towed trailer or towed vehicle.

UVW: Unloaded Vehicle Weight is the weight of this motor coach as built at the factory with full fuel, engine oil, and coolants. Does not include cargo, fresh water, propane gas, or dealer-installed accessories.

NCC: Net Carrying Capacity is the maximum weight of all occupants, including the driver, personal belongings, food, fresh water, waste water, propane gas, tools, tongue weight of towed vehicle, dealer-installed accessories, etc., that can be carried by the motor coach.

Specifications supplied by the chassis manufacturer.

Super Star R-Values:

Roof R-Value = 19

Sidewall R-Value = 11

Floor R-Value = 16

Basement R-Value = 4





EXTERIOR FEATURES

Full-Paint Masterpiece™ Finish Graphics with Clearcoat Finish

Diamond Shield Protection on Front Cap

Convex Exterior Mirrors with Defrost and Remote Control

Chrome Exterior Mirrors

Automatic Triple Entrance Step-Hydraulic

Assist Handle at Entrance Door

Mud Flaps

Rear Protective Tow Guard with Stainless Steel Newmar Letters

Undercoating

Hydraulic Leveling Jacks

Stainless Steel Exterior Trim Pieces on Rear Cap

Painted Power Baggage Door Locks, Keyless Entrance Door with Touch Pad and Doorbell

Power Lock Cockpit Doors

Rear Cap Storage

OPTIONS

Chrome Power Baggage Door Locks

Flag Pole Bracket

Stainless Steel Trim Kit for Exterior Compartment Doors

Storage Tray 27" X 56" Non-Power, Location Bay 5

Storage Tray 311/2" X 59" Non-Power, Location-Bay 5

Storage Tray 311/2" X 59" Non-Power, Location-Bay 6

CONSTRUCTION FEATURES

Gelcoated Fiberglass Exterior Sidewalls, Front and Rear Caps

Fiberglass Roof and Integrated Gutter Rail

Aluminum-Frame Sidewalls and Roof Construction, 16" on Center

5/8" Foam Insulation Laminated in Sidewalls and Ceiling

Automatic Mechanical Lock Arms on Slideout Rooms-Scissor Style

Egress Door with Ladder System*

Polar Pak R19 Batten Insulation in Roof

Rack and Pinion Flat Floor Slide

WINDOWS, AWNINGS, & VENTS

Frameless Double-Pane Tinted Safety-Glass Windows

Fan-Tastic® Vent with Rain Sensor in Kitchen and Bathroom

Skylight Above Shower

Girard® G20000 Integrated Side Awning

Carefree Slideout Toppers

Driver and Passenger Power Window

Sky Window in Cockpit with Power Shade

Bunk Windows*

OPTIONS

Carefree Window Awning Pkg of (3), 1-Bedroom, 1-Off Door Side Living Room, 1-Door Side Living Room

Carefree Window Awning Pkg of (4), 1-Bedroom, 1-Off Door Side Living Room, 2-Door Side Living Room

Kitchen Window*

Two Nova Side Awnings

Bunk Windows*

CHASSIS FEATURES

100 Gallon Fuel Capacity

20K Rear Hitch for Towing with 2" Reducer and Drawbar with 2" and 2-5/16" Ball

Aluminum Wheels

Cruise Control

Manual Tilt and Telescope Steering Wheel

Anti-Lock Braking System

Chassis Battery Disconnect

Single Rear Axle

Standard M-2 106 Chassis Cummins 360 L Engine 320" Wheel Base, 24000# Rear Axle

Standard M-2 106 Chassis Cummins 360 L Engine 345" Wheel Base, 24000# Rear Axle

AIR CONDITIONING & HEATING

Two-15M Penguin™ Heat Pump Air Conditioners

Chinook Dual Loop Heat with Continuous Hot Water

Dash Heater and Air Conditioner

Roof Air Conditioning Drainage System

Wall Mounted Sensors for Heating and Air Conditioning

ELECTRICAL FEATURES

8.0 kW Cummins Onan® Diesel Quiet Series Generator

50 Amp Electrical Service with Flexible Cord with Automatic Transfer Switch

Eight 6-Volt House Batteries

Battery Disconnect Switch for House Battery

25 Watt Solar Panel to Charge Chassis Battery

12 Volt Auxiliary Receptacle on Dashboard

Engine Block Heater

Exterior Security Light (1) Installed on Doorside

LED Lights Recessed in Ceiling and Underneath Overhead Cabinets





	Lights in Exterior Storage Compartments
_	USB Outlet at Dinette and Bedroom Night Stand
	Spare Fuses in Chassis and House Fuse Panels
S	Automatic Generator Start on Low Battery or Temperature Setting
NOIL	Energy Management System
РТ	Multiplex Monitor System 10.1" in Center of Coach with Interior Lighting and HVAC Controls
0	Dimmable and Adjustable Reading Lights at Head of Bed
•ర	110 Volt Recept in Bed Overhead with Two Pass-Through Ports
М М	110V/USB Outlet at Head of Each Bunk Area*
J R	Power Rewind Reel with 50' Cord
H	Lights in Wardrobes
ЕА	System Control App to Control Numerous Features from Personal Device
ш	OPTIONS
_	Solar Prep with Six Gauge Wire Ran from the Roof to the House Battery Compartment
	Four Flexible 110 Watt Solar Panels on Roof
	Transfer Switch with Surge Protector
32	Cord Connection 30/Amp120 Volt for Stacker Trailer
	Exterior Security Lights, Two Doorside, Two Off Doorside and One Rear
	PLUMBING & BATH FEATURES
	Demand Water System
	Sewage Holding-Tank Rinse
	Dometic® 321 China Bowl Stool or Macerator Stool*
	Sentrel Acrylic Shower Walls with Glass Door
-4	Water Filter for Entire Unit
AR	Exterior Shower
Γ S	Auto Fill in Water Works Compartment
\simeq	Power Water Hose Reel
SUPER STAR	Aqua Miser® Shower System
5	12 Volt Dump Valves
S	150 Gallon Fresh Water Tank
	OPTIONS
N N	Fold-Down Shower Seat
20	Hot Water Line Run to Front Door Side Storage Bay
(1	

Manually Operated Hold-To-Run Slideout Switch

Cable TV Connection

Interior Courtesy Lights

INTERIOR FEATURES

Padded Vinyl Ceiling with Designer Feature Panels

Tile Floor in Kitchen, Bathroom and Living Areas

Carpeting on Slideout Floors

MCD Window Shades

Hardwood Slideout Fascia

Decorative Wall Art

Inlayed Three Panel Design Interior Passage Doors

Interior Assist Handle at Main Entry Door

Power Stepwell Cover

Fitted with Round Corner Non-Quilted Bedspread with Accent Pillows

Removable Transport Pads for Under Slideout Rollers

Wastebasket in Kitchen Base Under Sink

OPTIONS

Safe Located in Bedroom Wardrobe

CABINETS & FURNITURE

Bermuda Glazed Maple Hardwood Mitered Flat Designer Doors-Matte Finish

Air Ride Driver and Passenger Seats with Pneumatic Lumbar

Concealed Hinges on Cabinet Doors

Polished Solid Surface Countertop in Kitchen with Under Mounted Stainless Steel Sink and Sink Covers

Polished Solid Surface Countertop in Bathroom and Bedroom

Cooktop Cover Flush, Matching Countertop Material

Lifts on Bed Top

Pull-Out Pantry Shelves*

Push-to-Release Drawer Slides in Pantry

Ultrafabric Sofa

Plush Pillow Top Mattress

Extended Rotation Concealed Hinge for Washer and Dryer Cabinet Door

Mesh Cell Phone Holder at Each Bunk Bed*

Molded Silverware Divider Tray

Soft-Close Cabinet Drawers

Dinette Booth Williamsburg Sleeper

Villa Comfort Fit Furniture

Bed Base Power Incline Retract-Eliminates Bed Side Windows on 3729 Floor Plan

OPTIONS

Toffee Glazed Maple Hardwood with Mitered Flat Designer Doors-High Gloss or Matte Finish

Glacier Glazed Maple Hardwood with Mitered Flat Designer Doors-High Gloss or Matte Finish

Newport Glazed Maple Hardwood with Mitered Flat Designer Doors-High Gloss or Matte Finish

Bermuda Glazed Maple Hardwood with Mitered Flat Designer Doors-High Gloss Finish

Queen Bed Layout

Buffet Dinette with Free Standing Table with Two Fixed and Two Folding Chairs

Buffet Dinette with Two Fixed and Two Folding Chairs

Euro Booth Dinette with Two Table Leaves, Removable Table Leg and Two Folding Chairs

Dinette Hide-A-Leaf Table with Two Fixed and Two Folding Chairs

Two Ottomans*

Sleep Number® R5 Radius Corner Air Mattress

Two Recliners, Lampstand, Reading Lights

Powered Theater Seating 74" with Reading Lights

Powered Theater Seating 74" with Reading Lights, Off Door Side, Euro Booth Dinette 38"

Powered Theater Seating 74" with Reading Lights, Off Door Side, Sleeper Booth Dinette 38"

Powered Theater Seating 74" with Reading Lights, Off Door Side, Hide-A-Leaf Table with Two Fixed and Two Folding Chairs

Powered Theater Seating 87" with Reading Lights

74" Jackknife Sofa

APPLIANCES & ACCESSORIES

All Electric Flush Mount Induction Cooktop

Whirlpool® 19.7 Refrigerator

2800W Pure Sine Inverter

Hydronic Heat

Air Horns

Prep for Two-Piece Washer and Dryer

OPTIONS

Splendide® Two-Piece Stacked Washer and Dryer

Central Vacuum with Tool Kit

110 Volt Heat Pads for Holding Tanks

Dishwasher in a Drawer with Stainless Steel Front

Freezer on Pull-Out Tray in Exterior Compartment

AUDIO, VIDEO & ACCESSORIES

Samsung® LED 4K TV in Living and Bedroom Areas* (TV Sizes Vary Per Floor Plan)

Samsung® 50" LED 4K TV on Televator in Living Area*

Xite Dash Radio with Apple CarPlay with 9" Monitor with Nav-N-Go Navigation System

Bose® Solo Soundbar System

Side-View Cameras Displayed onto Radio Monitor Screen

Winegard Digital Crank Up TV Antenna

Satellite Dish Prep on Roof

Two Bedroom Radio Speakers

TV Jack and 110 Volt Recept in Door Side Exterior Storage Compartment

10 Bc Fire Extinguisher, Smoke Detectors, Propane and Carbon Monoxide Detector

CAT 6 TV Cables

CB Prep with Antenna

Harman/JBL180 Watt Sound System and Subwoofer

OPTIONS

SiriusXM® Radio Capability with Antenna (Does not include monthly subscription)

Exterior Entertainment Center in Storage Compartment with Samsung® 43" LED TV and Bose® Soundbar

Prep for Ground Tripod Satellite Dish on Off Door Side with A/B Switch

Winegard Automatic Dome Satellite Dish-for DISH Std/HD, DIRECTV Std and Bell Canada

Winegard Automatic Open Face Satellite Dish-for DISH HD and Bell HD TV

Winegard Automatic Open Face SWM Satellite Dish-for DIRECTV Std/HD

Winegard In-Motion Dome Satellite Dish-for DISH Std/HD, DIRECTV Std and Bell Canada

Winegard Rayzar Automatic Digital TV Antenna

WiFi Ranger Denali/Spruce LTE

WiFi System Everest with Aspen Interior Router

Universal Remote Control

Universal Toll Module

Two-19" Skyworth TV/DVD Monitors at Each Bunk*

Omniview NS360 Camera System*







A. ROOF

Fiberglass Roof

Batten Insulation

A/C Ducting

16" on Center Aluminum Rafter Framing

Kraft Paper Vapor Barrier

5/8" Bead Foam

3/16" Panel

Padded Vinyl Overlay

B. SIDEWALL

Interior Wall Panel

5/8" Bead Foam

Kraft Paper Vapor Barrier

Batten Insulation

Composite One-Piece Gelcoat Exterior Sidewall

Aluminum Framing

C. FLOOR

Carpet/Tile

Carpet Padding

5/8" Floor Decking

Batten Insulation

16" on Center Wood Framing

Polyethylene Moisture Barrier

D. EXTERIOR

15M Penguin™ Heat Pump Central Air Conditioner

One-Piece Bonded Windshield

Coated Aluminum Wheels

Frameless, Double-Pane, Tinted Safety Glass Windows

Side-Hinged Baggage Doors with Optional Pull-Out Tray







THE NEWMAR CUSTOMER EXPERIENCE

The Newmar difference goes beyond our industry-leading motor coaches to provide you with an unrivaled ownership experience.



QUALITY FROM THE START

Every Newmar is crafted one at a time by folks who have spent an average of eight years building them. And each coach we assemble must undergo more than 1,000 tests and checks before ever leaving our factory.



FRIENDS FOR LIFE

Meet fellow owners through the Newmar Kountry Klub, a top social club for RV travelers that hosts rallies and other special events throughout the U.S. and Canada.



CAREFULLY SELECTED DEALERS

We view our dealership network in terms of quality, not quantity. Each of our dealers acts as a partner in our shared mission to exceed your highest of expectations, for an ownership experience that's second to none from day one.



SEAMLESS SERVICE

When you join the Newmar family, we pair you with a dedicated service specialist with expert knowledge of your exact coach. Our service specialists guarantee dealer warranty authorizations within four business hours and ship all in-stock parts the same day, free of charge.



EVERYTHING IN ONE PLACE

As a Newmar owner, you'll find resources specific to your coach through Newgle, an easy-to-use knowledge base that houses everything from user guides to technical support documents.



ROCK-SOLID PROTECTION

All models include a one-year/unlimited mileage limited warranty and a five-year, non-transferable structural warranty that covers your coach's superstructure in the event it fails to perform. Ask your Newmar dealer for more details.

OUR PARTNERS

Newmar Quality Begins with the Company We Keep

You deserve class-leading performance from names you can trust. That's why we only work with suppliers dedicated to providing our customers with unrivaled quality, comfort, and support.



BASF

The Coatings division of BASF is a global expert in the development and production of innovative and sustainable OEM and refinish coatings that deliver solutions beyond your imagination.



INDUSTRIAL FINISHES

Industrial Finishes has supported RV manufacturers for over four decades. The Industrial Finishes paint process delivers uncompromising quality, providing your coach with a true "Masterpiece" finish.



Driven By You

FREIGHTLINER CUSTOM CHASSIS

Freightliner® Custom Chassis Corp. (FCCC) is renowned for delivering the industry's best ownership experience through exceptional 24/7 factory-direct support, exceptional ride and handling, and developing high-performance innovations such as DRIVETECH. It's the only RV driving system that prioritizes safety and automotive luxury by putting every command at your fingertips.



RÎVERPARK RIVERPARK

At RiverPark, we proudly represent the leading brands in consumer electronics—brands you know and trust to provide exceptional quality and innovative technology. Newmar features Samsung's incredible 4K TVs, Xite Infotainment systems featuring Nav-N-Go Navigation, Bose® soundbars, and JBL and Infinity premium audio. Step into a 2023 Newmar and experience dazzling audio and video performance throughout the coach.



SPARTAN MOTORS

Spartan® Motors is an American company with over 30 years of experience designing and manufacturing the premier motorhome chassis, which provides superior performance, exceptional safety ratings, and industry-leading technology.



WHEN YOU KNOW THE DIFFERENCESM