
ALPHA WOLF

TRAVEL TRAILERS











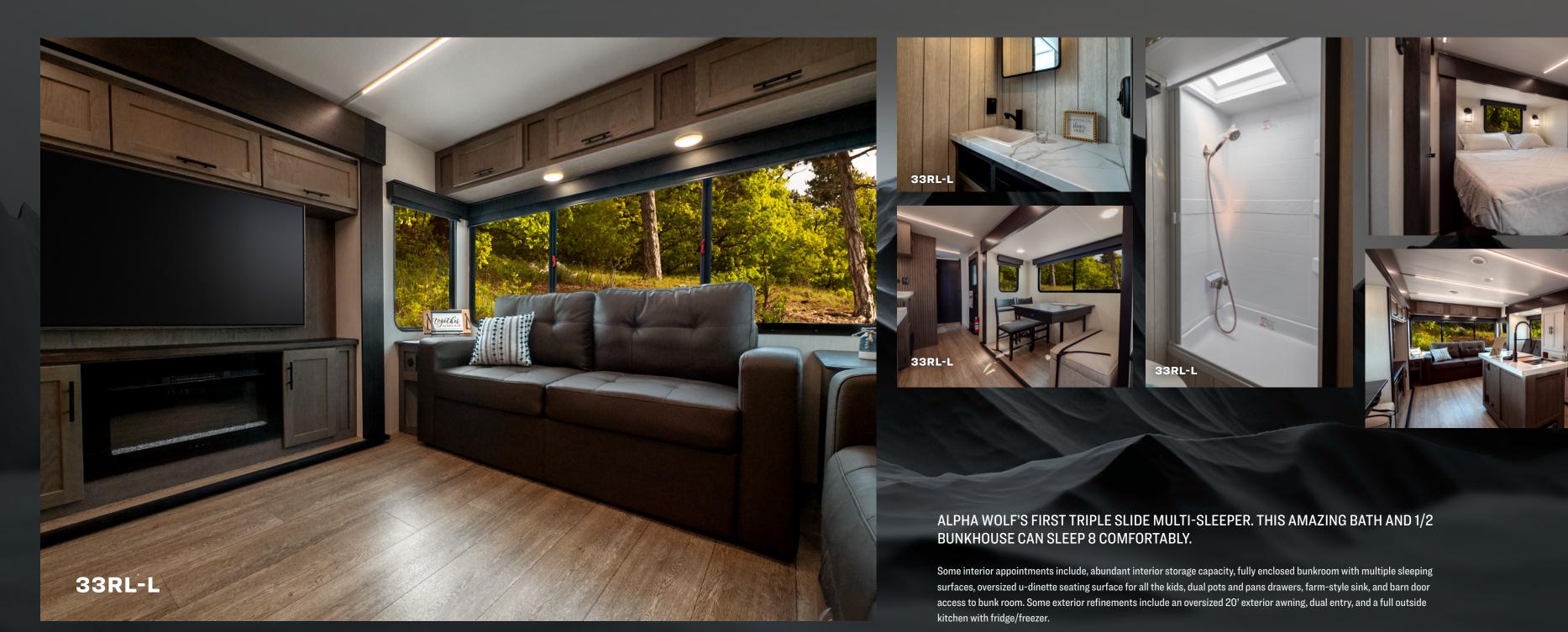
PERFECT FOR THE TWO OF YOU THAT WANT TO GET OUT AND TOUR!

Some interior appointments include an abundant interior storage capacity with two pantries, oversized rear bath, plush theatre seats with heat-light-and massage, removable dinner trays, farm style sink and dual barn style doors, large rear bath with linen. Some exterior refinements include an oversized 18' exterior awning and a deluxe outside kitchen for the camp chef!



25RB

FLOORPLAN SHEET
360 VIRTUAL TOUR
VIDEO WALK THROUGH



33RL

FLOORPLAN SHEET
360 VIRTUAL TOUR
VIDEO WALK THROUGH

6 / ALPHA WOLF

7 / ALPHA WOLF

33RL-L

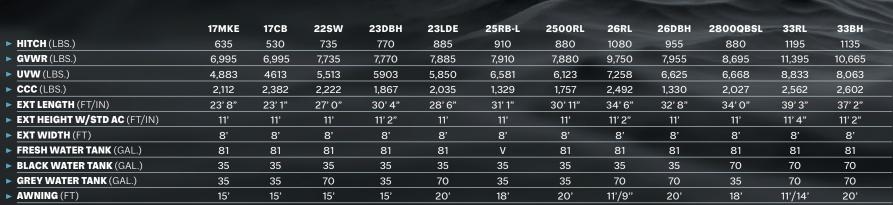
ALPHA WOLF

TRAVEL TRAILERS



23LDE

















ALPHA WOLF "TOP TWENTY" FEATURES

- \$ Armored Underbelly Tank Enclosure \$ Solid Surface Kitchen and Forced Air Heat \$ Thermo-Control Reflective Safety
- Glass Windows \$ PVC Roof Membrane w/ Heat
- Reflectivity and Lifetime Warranty S Central Air Conditioning Unit
- (15,000 BTU) w/ Quick Cool \$ 12V Heating Pads on All
- Holding Tanks \$ Super-Lumen Lighting System w/ Dimmer (LR/Kit/Main Bedroom)
- Liviing Area) \$ Fully Adjustable, Slow Rise, Blackout/Roller Shades (Main

- Countertops w/ Underlighting \$ Pano-Vision Front Gel-Coated Cap w/ Oversized Window \$ On Demand Tankless Hot Water
- Heater
 - \$ Workstaion Kitchen Farm Style Sink w/ Cup Washer
- \$ G-Glass Entry Door w/ Friction Hinge, Window and Shade Prep
- \$ Rear 2" Accessory Hitch Reciever \$ Slam Latch Storage Doors w/
- "Safety Stay" Magnets
- \$ Pet Friendly "Clean Sweep" Floor Design (No Heat Vents)

Roof Mount Panel, Series 27 Battery, Battery Disconnect and Box, Voltmeter, and 30AMP Solar Charger)

\$ Juice Pack Solar Power (100W

- \$ Carpetless Floor Design
- \$ Large Exterior Folding Assist Grab Handle (Main Entry)
- \$ Power Front Jack w/ Light
- \$ 60" X 80" Residential Size

8 / ALPHA WOLF

ALPHA WOLF **STANDARDS & OPTIONS**

STANDARD FEATURES

(Not all items available on all models)

- + Individual Reading Lights at Bed
- + Nightstand Drawers (Non-Bed Slide Models)
- + Full Bed Overhead Cabinet Storage (Non-Bed Slide Models)
- + Laundry Chute (Non-Bed Slide Models)
- + Bedroom Fireplace (Bed Slide Models)
- + Full Walk Around Bedroom
- + Under Bed Shoe Barn
- + Pleated Shades in Bedroom and Bunkroom
- + Sun Bench Front Window Seating Area (Bed Slide Models)
- + Washer/Dryer Prep Wardrobe (Bed Slide Models)
- + Secondary Wardrobes (Bed Slide Models)
- + Super-Stor Bedroom Cabinetry w/ Full Depth Hanging Space
- + Bedroom TV Prep
- + Nautilus Style Shower w/ Retractable Splash Proof Door (Square Shower Pan)
- + Glass Shower Door (Radius Shower Pan)
- + Shower Skylight
- + Porcelain Stool w/ Water Jet Assist and Foot Flush
- + 10 cu. ft. Refrigerator
- + Trash Can Storage and Hidden Drawer (All Islands)
- + Floating Dinette Table w/ Drawer Storage (26RL, 33RL)
- + Booth Dinette w/ Pots and Pans Drawers (Where Applicable)
- + Hidden Pantry/Entertainment Center (Where Applicable)
- + "Blackout" Wheel Package
- + Undermount Sewer Hose Carrier
- + Home Security/Safety Camera System Prep (2 Side, 1 Over Main Entry, 1 Rear)
- + "ToughBend" Rigid Skirt Metal Design
- + Outside TV Prep
- + Leash Latch Pet Safety Technology
- + Outside Shower w/ Hot and Cold Water
- + "SuperStor" Pass Thru Storage Compartment
- + "Niagara" Size 81 Gallon Fresh Water Tank
- + 5/8" Tongue and Groove Plywood Floor Decking
- + 1x Engineered Wood "Super Truss" Roof Structure with 3/8" Decking
- + LP Quick Connect

WEATHER GUARD PACKAGE

(Not all items available on all models)

- + Armored Underbelly Tank Enclosure and Forced Air Heat
- + 12V Heat Pads on All Holding Tanks
- + High Capacity Electric Fireplace 5,200 BTU (N/A 17CB, 17MKE, 23LDE)
- + Insulator Series Wood Roof and Floor Superstructure
- + Oversized Bathroom Attic Fan for Increased Interior Air Flow
- + Thermo-Control Reflective Safety Glass Windows
- + PVC Roof Membrane w/ Heat Reflectivity and Lifetime Warranty
- + Central Air Conditioning Unit (15,000 BTU) w/ Quick Cool
- + Upgraded Laminated Exterior Walls w/ Block Foam Insulation

LIMITED PACKAGE

(Not all items available on all models)

- + 12V Residential-Style Refrigerator w/ Travel Lock
- + Super-Lumen Lighting System w/ Dimmer (Living Room/ Kitchen/Main Bedroom)
- + Fully Adjustable, Slow Rise, Blackout Roller Shades (Main Living Area)
- + Solid Surface Kitchen Countertops w/ Underlighting
- + Dura Faucet Hand Held Shower Head w/ Flow Control
- + Front Gel-Coated Cap w/ Oversized Window
- + Pano-Vision Window Design
- + Spring Spout Kitchen Faucet w/ Pull-out Sprayer
- Aluminum Rims
- + Exterior Step(s) w/ Oversized Landing and Quick Release
- + On Demand Tankless Hot Water Heater
- + On The Go™ Rear Ladder Prep
- + Large Range w/ Steel Grated 3-Burner Cooktop and Glass Cover
- + Workstation Kitchen Farm Style Sink w/ Cup Washer
- + G-Glass Entry Door w/ Friction Hinge and Shade Prep
- + Rear 2" Accessory Hitch Receiver
- + Floor Level Motion Light Pathway (Main Bedroom and Bathroom)
- + Slam Latch Pass Thru Storage Doors
- w/ "Safety Stay" Magnets

- + USB/USBC Charging Stations Throughout
- + Pet Friendly "Clean Sweep" Floor Design (No Heat Vents)
- + Juice Pack 100W Solar Panel, 30AMP Solar Charger,

Battery Disconnect, Battery and Voltmeter

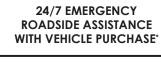
- + Carpetless Floor Design
- + Leash Latch Pet Safety Technology
- + Extended Lend-A-Hand Handrail (Main Entry)
- + Outside Shower w/ Hot and Cold Water
- + Power Front Jack w/ Light
- + Quick Clean Waste Tank Sprayer
- +80" Residential-Length Mattress
- + Central Vacuum Dustpan (N/A 17CB, 17MKE) -

Accessories Available Aftermarket

OPTIONS

- + 4-Corner Power Travel Trailer Stabilizer Jacks
- + Juice Pack Expansion Kit (200W Panel IPO 100W Panel)
- + 40" LED TV w/ Swing Arm Mount (Main TV Only)
- + 32" LED TV w/ Swing Arm Mount (Main TV Only) 17CB, 17MKE
- + 50" LED TV w/ Swing Arm (Main TV Only) 33RL ONLY
- + 50AMP Service w/2nd AC Prep (N/A 17CB, 17MKE) (Standard on 33RL)
- + Second 15,000 BTU Air Conditioner (33RL Only 50AMP Service Standard)
- + Second 15,000 BTU Air Conditioner (Includes 50AMP Service) N/A 17CB, 17MKE
- + CSA Standards (Varies by Canadian Province)
- + MVSA Seal (Required on all Canadian Units)
- + Nebraska State Seal (Required on all Nebraska Units)
- + Washington State Seal (Required on all Washinton Units)





TOWING
JUMP-STARTS
TIRE CHANGES
FLUID DELIVERY
LOCKOUT
SERVICE

WINCH-OUT MOBILE MECHANIC TECHNICAL SUPPORT DEALER LOCATOR SERVICES



*VALID FOR 1 YEAR FROM DATE OF PURCHASE

RE-DELIVERY INSPECTION FACILITY

),000 square feet of quality assurance. The bare essentials for a premium product. is state-of-the-art facility gives immediate daily feedback to production for quality surance in every unit built.

Specification Definitions:: 6VWR (Gross Vehicle Weight Rating) - is the maximum permissible weight of the unit when fully loaded. It includes all weights, inclusive of all fluids, cargo, optional equipment and accessories. For safety and product performance do NOT exceed the GVWR. // GAWR (Gross Axle Weight Rating) - is the maximum permissible weight, including cargo, fluids, optional equipment and accessories that can be safely supported by a combination of all axies. // UVW (Unloaded Vehicle Weight)* - is the bylical weight of the unit as manufactured at the factory. It includes all weight at Irunit's axle(s) and tongue or pin and IP Gas. The UVW does not include cargo, firesh potable water, additional optional equipment or dealer installed accessories. "Estimated average based on standard build optional equipment. // CCC (Cargo Carrying Capacity)** - is the amount of weight available for firsh potable water, cargo, additional optional equipment and accessories. (Cf. is equal to GYMV minus UVW. Available (Cf. should accommodate fresh potable water (8.3 lbs per gallon), Before filling the firesh water tank, empty the black and gray tanks to provide for more cargo capacity. ** Estimated average based on standard build optional equipment // Each forest River RV is weighted at the manufacturing facility prior to shipping. A label identifying the unloaded vehicle weight of the actual unit and the cargo carrying capacity is applied to every forest River RV prior to leaving our facilities. The load capacity of your unit is designated by weight, not by volume, so you cannot necessarily use all available space when loading your unit. // All information contained in this brochuse believed to be accurate at the time op bilication. However, one consult with your forest River fore., reserves the right to make all such changes without notice, including prices, colors, materials, equipment and specifications as well as the addition of new models and the discontinuance of models shown in this brochuse. Therefore, please cons

Alpha Wolf Warranty. Our promise to you.

FOR DETAILS ON ALPHA WOLF'S COMPLETE WARRANTY PROGRAM, SEE YOUR ALPHA WOLF DEALER. When it comes to backing products with the same quality and commitment it does when it begins the manufacturing process, the only name you have to remember when you're looking for a recreational vehicle is Alpha Wolf. Alpha Wolf offers the following additional limited warranties to the original purchasers. Consult written warranty for details

Five-year roof warranty (Excludes Hard Sides).
 Twenty-five-year floor warranty.
 Five-year frame warranty.
 Five-year tent warranty.
 Ten-year torsion axle warranty.
 Limited lifetime warranty of lifter system (Excludes Hard Sides).











CHEROKEE'S ALPHA WOLF TEAM IS AN INCUBATOR WHERE NEW IDEAS THRIVE AND FLOURISH AS WE STRIVE TO ADAPT TO THE EVER-CHANGING RV MARKET AND CONSUMER QUALITY DEMANDS.

We are innovators, entrepreneurs, creators, designers, and visionaries working together for one common goal...happy campers! Our commitment goes beyond the manufacturing process as we invest in creating exceptional life moments of laughter and joy for our customers.

YOUR ALPHA WOLF DEALER



WWW.FORESTRIVERING.COM