QUALITY

Winnebago RVs are designed and built around you, with superior craftsmanship, advanced manufacturing technologies and steel-focused construction to enhance safety and reliability.

INNOVATION

From groundbreaking RVs to game-changing features to the spacious floorplans made possible by our SmartSpace[™] design, our heritage is unrivaled for continuous industry firsts in vehicle technology and design.

SERVICE

Our carefully chosen dealers are supported by factory training and our advanced parts supply system, while owners benefit from excellent real-world customer support as well as 24/7 access to online technical information.

BELONGING

Winnebago owners are a connected community – some of the friendliest, most knowledgeable and welcoming RVers you'll find anywhere.





Luxuriously efficient. Efficiently luxurious.

With the relaxed elegance of its contemporary design, the View & Navion's premium furnishings, carefully engineered systems and functional storage combine to create a motorhome that's as easy to live in as it is to drive.



W



From its rock-solid foundation to the latest innovations, the View & Navion have never looked better.

Mercedes-Benz Sprinter Chassis

The proven Sprinter chassis incorporates the latest Mercedes-Benz[®] safety features and, with its fuel-efficient turbo-diesel V6, provides plenty of towing power.



Upscale interior

With premium components and contemporary design cues, you'll be proud to call your View® and Navion[®] home everywhere you go.



Extended escapes

in its class.



Stay out longer, thanks to the standard 200-watt solar panels, available dual lithium-ion batteries and 2kW inverter, and some of the largest holding tanks



SuperShell[™] Sleeper Deck

The stylish lightweight fiberglass outer shell provides enhanced thermal and acoustic insulation, keeping things quieter and more comfortable, in camp and on the road.



Exterior storage

No toy left behind: the View & Navion offer up to 43 cubic feet of exterior storage, including cross-coach storage (24D, 24J) for larger items.







Thoughtfully designed spaces, highlighted with deluxe amenities.

Dining options to suit your taste Dine and relax in comfort: the three flooplans let you choose the seating and table options that work best for your style.

Attractive, functional storage solutions Lightweight and durable, the curved Tecnoform® cabinets blend perfectly with the stylish interior, while thoughtful touches like the lighted soft-close drawers abound.

Deluxe bath The well-equipped bath includes a separate shower with Oxygenics® showerhead, stainless steel sink, lavatory and medicine cabinets, and gentle toe-kick lighting.

Dotted lines denote overhead storage area. Blue dashed lines denote sleeping areas. Floorplans are representations only and are subject to change. Please contact a certified Winnebago dealer for more information.

Gourmet-worthy galley

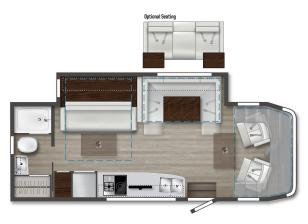
The enhanced galley features larger cabinets and drawers, more usable counter space, large 10 cu. ft. DC refrigerator/freezer, and hybrid LP/induction cooktop.

Deluxe seating options

Available theater seating with hideaway swivel tables (24D, 24J) or dual recliners with table (24V), make an ideal spot to catch a movie or the big game.

Flexible sleep solutions

In addition to a cabover bunk, each floorplan offers a different bed configuration: Murphy+ bed (24D), rear corner bed (24J) or Flex bed twin/queen system (24V).





24J



Family getaways, weekends with friends or the trip of a lifetime: the View & Navion rise to every occasion.







FROLI sleep system (24J, 24V)

Developed in Europe, the FROLI® Sleep System relieves pressure and improves air circulation under the mattress for a better night's sleep.



Entertainment Package

The available entertainment system upgrade includes a Blu-Ray Disc[®] player and Bluetooth[®] soundbar for a more immersive experience.



Enhanced entryway door

It all starts here: the sleek entrance includes a streamlined screen door with a large window and built-in storage. And the double latching system reduces road and camp noise.

WINNEBAGO **VIEW & NAVION /** Specifications

WEIGHTS & MEASURES	240	24J	24V
Length	25'6"	25'6"	25'6"
Exterior Height ¹	11'	11'	11'
Exterior Width	7'6.25"	7'6.25"	7'6.25"
Exterior Storage ² (cu. ft.)	30	43	33.6
Awning Length	16'	16'	16'
Interior Height	6'8"	6'8"	6'8"
Interior Width	7'3"	7'3"	7'3"
Freshwater Tank Capacity ³ (gal.)	30	37	31
Water Heater Capacity (gal.)	Continuous	Continuous	Continuous
Holding Tank Capacity ³ - Black (gal.)	41	41	41
Holding Tank Capacity ³ - Gray (gal.)	41	41	41
LP Capacity ⁴ (lbs.)	50.76	50.76	50.76
Fuel Capacity (gal.)	24.5	24.5	24.5
GCWR⁵ (Ibs.)	15,250	15,250	15,250
GVWR (lbs.)	11,030	11,030	11,030
GAWR - Front (Ibs.)	4,410	4,410	4,410
GAWR - Rear (lbs.)	7,720	7,720	7,720
Wheelbase	170"	170"	170"

Chassis

Mercedes-Benz® RWD Sprinter Chassis 2.0L highoutput, turbo-diesel 4-cylinder engine, 9-speed automatic transmission w/overdrive, 250-amp. alternator Adaptive ESP technology Hydraulic brakes w/ABS LED high performance headlamps Trailer hitch⁵ 5.000-lb, drawbar/500-lb, maximum vertical tongue weight w/7-pin connector

Stylized aluminum wheels

OPTIONAL EOUIPMENT Hydraulic leveling jacks w/automatic controls (front and

Cab Conveniences

MBUX® touchscreen multimedia infotainment system w/navigation, satellite radio, Wi-Fi hotspot, intelligent voice control, and rear camera

Mercedes me connect vehicle app Heated power control cab seats w/armrest, adjustable lumbar support, headrest, recline, slide and manual swivel 3-point seat belts Airbags driver, passenger, side and curtain Power assist steering w/tilt wheel Digital rearview mirror Active brake assist Active lane keeping assist

Attention assist Hill start assist Crosswind assist

Rain sensor w/integrated wet wiper system DISTRONIC PLUS® (adaptive cruise control) **Power mirrors** w/defrost and turn signals Auto headlamps w/high beam assist Automatic climate control Power door locks w/remote Power windows Dash charging station w/wireless charging 12V/USB powerpoints Dash appliqué package Folding windshield and cab blinds Leather-wrapped steering wheel 2 cab seat lounge cushions

OPTIONAL EQUIPMENT Cab seats w/Ultrafabrics® UF Select covering

Interior

32" HDTV LED lights Satellite system ready Amplified digital HDTV antenna Powered roof vent w/rain cover, electric lift, remote control, thermostat operation (front bunk)

MCD solar/blackout roller shades Systems monitor panel Tinted coach windows Assist bar Vinyl flooring throughout Soft vinyl ceiling 110V/12V/USB charging stations Roof wiring access port U-Shaped dinette (240, 241) TrueComfort+ sofa w/table (24V)

OPTIONAL EOUIPMENT

Dual recliners w/table (24V) Dual-pane acrylic windows Theater seating w/swivel tables (24D, 24J) Entertainment system w/Blu-ray[™] disc player and Bluetooth® soundbar

Gallev

Laminate countertops Microwave/convection oven w/touch control 2-burner induction and LP range cooktop Mini blinds 10.0 cu. ft. (12V) 2-door compressor driven refrigerator/ freezer Cold water filtration system (galley) Water-pump switch w/light Pantry (24D, 24J) Cabinets w/accent lighting Lighted soft-close drawers Integrated paper towel holder Double stainless steel sink w/2 sink covers Toe kick lighting

Bath

24" x 32" shower (24D, 24J) 19" x 28" x 34" shower (24V) Retractable, self-cleaning shower screen Oxygenics[®] flexible showerhead Shower skylight Porcelain toilet w/foot pedal and spraver (24J. 24V) Composite toilet (24D) Powered roof vent w/rain cover Lavatory cabinet Medicine cabinet Mini blinds (24D) Towel rack (24V) Towel bar(s) (24J, 24V) Tissue holder Removable clothes rod Robe hook(s) Integrated facial tissue holder Toe kick lighting

Bedroom

Murphy+ bed w/deluxe queen mattress. Euro-suspension system, gel foam topper (24D) Corner bed w/headboard, foam mattress, mattress cover and access to storage below (24J) Flex Bed System twin beds/king bed w/foam mattresses FROLI® deluxe sleeping system (24J, 24V) MCD blackout roller shades Wardrobe cabinet Metal clothes rod Room divider curtain Anything Keeper drop down storage above bed (24J, 110V/12V/USB charging stations (24J, 24V) 110V/USB charging station (24D) 24" LED HDTV (24J, 24V)

Exterior

Automatic entrance door step LED porch light w/interior switch Stepwell light w/interior switch Front and rear mud flaps Aluminum cab steps w/logoed tread and loop attachment Powered patio awning w/LED lights and Bluetooth® control Large pass-through storage compartment (24D, 24J) Ladder

Heating & Cooling System

15,000 BTU air conditioner w/heat pump 20.000 BTU low-profile ducted furnace

Electrical System

Service Center w/light, cable TV input, 30-amp. power cord. portable satellite dish hookup. QuickPort® service connection hatch

Automatic dual battery charge control

Exterior AC duplex Exterior antenna iack

Generator auto transfer switch

Battery disconnect system (coach)

AC/DC load center/converter unit

2 deep-cycle, Group 31 RV batteries

3,800-watt LP generator

2,000-watt pure sine wave DC/AC inverter

(2) 100-watt solar panel/battery charger controller. junction box, and plug for additional portable solar panel

OPTIONAL EQUIPMENT

Lithium-ion smart batteries w/Bluetooth® control

Plumbing System

Service Center w/color-coded labels, pressurized city water hookup/tank diverter valve, drainage valves, exterior wash station w/lighted pump switch

Truma AquaGo® Comfort Plus Tankless water heater TrueLevel[™] holding tank monitoring system Heated drainage system

10' sewer hose siphon tube On-demand water pump Lockable water tank fill Sewage pump macerator [24V] Permanent-mount LP tank w/gauge LPG accessory connection (patio area) Black holding tank flushing system

Safety

LPG leak, smoke and carbon monoxide detectors Fire extinguisher Ground fault interrupter Child seat tether anchor only available on the U-shaped dinette (24D, 24J)

Warrantv⁵

12-month/15.000-mile limited warrantv⁶

FOOTNOTES

- loading your motorhome.
- applications.
- prevention device on tank.

6. See separate chassis warranty. 7. See your dealer for complete warranty information.

NA Not Available

Because features, specifications, equipment, and options may vary from those highlighted here, the buyer is responsible for confirming with the dealer the features, specifications, equipment, and options included on their specific vehicle. In addition, Winnebago's program of continuous product improvement may result in changes to vehicle specifications, equipment, model availability, and price without notice.

Unless noted, trademarks are the property of Winnebago Industries, Inc. Mercedes-Benz[®] is the registered trademark of Daimler AG. Froli® is the registered trademark of Froli Kunststoffwerk Fromm GmbH. Blu-Ray Disc[®] is the registered trademark of Sony Kabushiki Kaisha. Bluetooth® is the registered trademark of Bluetooth SIG, Inc. Tecnoform® is a registered trademark of Tecnoform S.p.A. Oxygenics® is a registered trademark of ETL, LLC, Onan[®] is a registered trademark of Cummins Power Generators Inc. MCD is a trademark of MCD Innovations. Truma AquaGo® is a registered trademark of Truma Gerätetechnik GmbH & Co. KG.

Winterization Package water heater bypass valve and

36-month/36.000-mile limited warranty on structure⁶ 10-year limited parts-and-labor warranty on roof skin⁶

1. The height of each model is measured to the top of the tallest standard feature and is based on the curb weight of a typically equipped unit. The actual height of your vehicle may vary by several inches depending on chassis or equipment variations. Please contact your dealer for further information.

2. The load capacity of your motorhome is designated by weight, not by volume, so you cannot necessarily use all available space when

3. Capacities are based on measurements prior to tank installation. Slight capacity variations can result due to installation

4. Capacities shown are tank manufacturer's listed water capacity (W.C.). Actual filled LP capacity is 80% of listing due to overfilling

5. Actual towing capacity is dependent on your particular loading and towing circumstances which includes the GVWR. GAWR. and GCWR, as well as adequate trailer brakes. Please refer to the Operator's Manual of your vehicle for further towing information.

Not all items available in combination. See dealer for details.

EXTERIORS



Standard Graphics



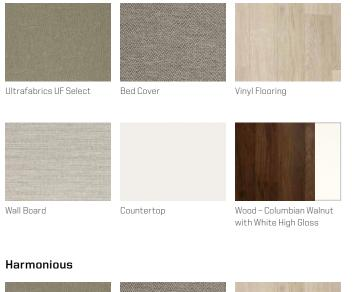


Full-body Paint



DECOR

Harmony







Countertop




Bed Cover

Vinyl Flooring



Wall Board



Wood - Columbian Walnut





Ultrafabrics UF Select

