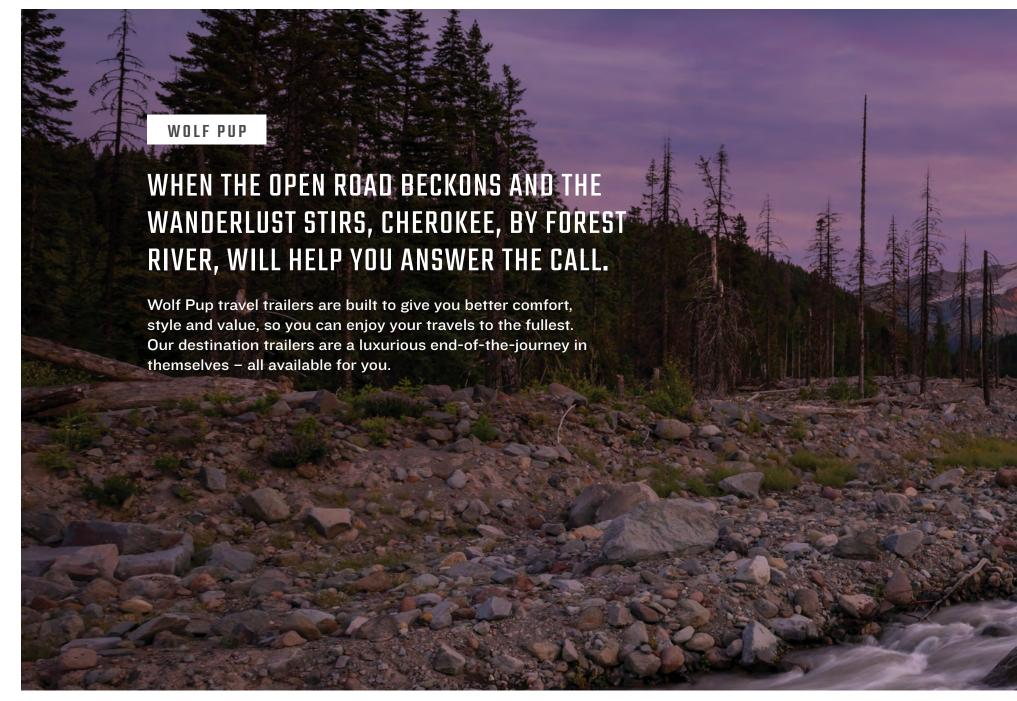
CHEROKEE

TRAVEL TRAILERS

RUN WITH THE PACK.



















14CC

SHOWN IN GLACIER

The Wolf Pup I4CC has a lot to offer, featuring a rear door, split rear bathroom, mid-kitchen with I0 Cu. Ft. I2V Refrigerator, convertible dinette, and front queen bed. Entertainment includes AM/FM/Bluetooth stereo, exterior marine grade speakers, while the practical features like four stabilizer jacks, I3,500 BTU AC, MORryde entry steps, 50 watt solar panel make the unit comfortable at the campsite.



16FQ

SHOWN IN GLACIER

The I6FQ with sleeping for three, gives great livability and functionality in a small package. This short, light weight floorplan is perfect for the first time customer that is looking for a RV that is easy to manage and not too overwhelming while traveling down the road. With plenty of storage and features the I6FQ is perfect for the family.







16PF

SHOWN IN GLACIER

The I6PF, with sleeping for five, gives great livability and functionality in a small package. This short, light weight floorplan is perfect for the first time customer that is looking for a RV that is easy to manage and not too overwhelming while traveling down the road. With plenty of storage and features the I6PF is perfect for the family.












17JG

SHOWN IN GLACIER

The I7JG with a Chef's Kitchen as seen here allows for preparation and visitation all at the same time. It features an interior rock wall for entertainment use, a super slide-out and large windows to enjoy all your surroundings. This floorplan with it super slide-out gives ample storage and an amazing amount of livability in a single axle RV.







18RJB


SHOWN IN GLACIER

This is the perfect four-person toy hauler travel trailer to pack up the four wheeler for a fun trip. This unit features a front Queen bed with teddy bear bunk above with the bath and tub shower close by. The kitchen features a convection microwave oven, two burner cook top with plenty of storage space in the overhead compartments. Enjoy your next adventure with the I8RJB!

ADVANTAGE PACKAGE







Outside Storage Door



26" Wide Door Replaces 22" Door



Solar Prep & Wiring



Aerodynamic Radius Front Profile



Large Exterior Folding Assist Handle



TV Antenna with Hookups



SafeRideRV Roadside Assistance



Monitor Panel for Tanks and Battery Level



High Impact Front Metal Replaces Corregated Metal

CAMPING PACKAGE

* Optional package. Not all items available on all models. See participating dealers for details.











Foot Flush Toilet

55 AMP Converter

6 Gallon Water Heater

Bathroom Fan

Fiberglass Entry Door











Full Length Awning

High Flo Water Pump

High Output Cooktop

High Rise Faucet







Nitro Filled Tires



One-piece, Walkable Decked Roof



Oversized Dinette with Removable Table

SAFETY PACKAGE

* Optional package. Not all items available on all models. See participating dealers for details.









Carbon Monoxide Detector

Emergency Exit Windows

Fire Extinguisher

GFI Protective Outlet







LP Gas Detector

Safety Glass Windows

Smoke Detector

LIMITED PACKAGE

* Optional package. Not all items available on all models. See participating dealers for details.



Tongue & Groove Plywood Flooring



Power Awning



Wolf Pup Quick Jack




Ungraded Evergreen Mattress



Seamless Countertop



Cherokee Total Control Smart RV Technology



Shower Tub Surround (N/A on T17RP)



Upgraded Stainless Range Hood with Light & Fan



10 cu ft. VibrationSmart 12v Refer



Flushmount Range w/ Cover



USB Charging Stations (Beds, Bunks, Table, Where Applicable)

LIMITED PACKAGE

* Optional package. Not all items available on all models. See participating dealers for details.







Four Stabalizer Jacks



Stereo with Inside & Outside Speakers



Spare Tire



20 BTU Furnace



Detachable Power Cord



Exterior LED Light Strip at Awning



Tire Pressure Monitors



14" Premium Wheel Package



External Porch Light



LED Interior Lights



6 Gallon Gas/Electric DSI Water Heater



Safety Slam Friction Hinge Entrance Door



Cherokee Stable Step



Outside Shower with Hot & Cold Water

WOLF PUP











	14CC	16BHS	16FQ	16HE	16PF
DRY HITCH WEIGHT (LBS.)	400-LBS	377-LBS.	444-LBS.	420 LBS.	335-LBS.
UNLOADED VEHICLE WEIGHT (LBS.)	2884-LBS.	3097-LBS.	3031-LBS.	3920 LBS.	3584-LBS.
AXLE WEIGHT (LBS.)	2465-LBS.	2701-LBS.	2568-LBS.	2889-LBS.	3230-LBS.
SHIP WEIGHT (LBS.)	2865-LBS.	3078-LBS.	3012-LBS.	3309 LB.	3565-LBS.
CARGO CARRYING CAPACITY (LBS.)	1016-LBS.	780LBS.	913-LBS.	611 LB.	1851-LBS.
EXTERIOR LENGTH	19'1"	21' 5"	21'-6"	22' 4"	22'-4"
EXTERIOR HEIGHT W/ AC	10'-6"	10'-6"	10'-6"	10' 6"	10'-6"
EXTERIOR WIDTH	85"	85"	85"	84"	85"
GREY CAPACITY (GAL)	23-GAL.	23-GAL.	23-GAL.	26-GAL.	23-GAL.
BLACK CAPACITY (GAL)	23-GAL.	23-GAL.	23-GAL.	23-GAL.	23-GAL.
FRESH CAPACITY (GAL)	32-GAL.	32-GAL.	32-GAL.	23-GAL.	32-GAL.

WOLF PUP











	16TS	17JG	18RJB	18TO
DRY HITCH WEIGHT (LBS.)	TBD	430-LBS.	426-LBS	437-LBS.
UNLOADED VEHICLE WEIGHT (LBS.)	TBD	3879-LBS.	3435-LBS.	3797-LBS.
AXLE WEIGHT (LBS.)	TBD	3430-LBS.	2990-LBS.	3341-LBS.
SHIP WEIGHT (LBS.)	TBD	3860-LBS	3416-LBS.	3778-LBS.
CARGO CARRYING CAPACITY (LBS.)	TBD	1120-LBS.	1564-LBS.	1201-LBS.
EXTERIOR LENGTH	TBD	23'-2"	22'-7"	23'-0''
EXTERIOR HEIGHT W/ AC	TBD	10'-6"	10'-6"	10'-6"
EXTERIOR WIDTH	TBD	85"	85"	85"
GREY CAPACITY (GAL)	TBD	23-GAL.	23-GAL.	23-GAL.
BLACK CAPACITY (GAL)	TBD	23-GAL.	23-GAL.	23-GAL.
FRESH CAPACITY (GAL)	TBD	32-GAL.	32-GAL.	32-GAL.

CUSTOMER SATISFACTION



www.Forest River Buy Local.com



PRE-DELIVERY INSPECTION FACILITY

20,000 square feet of quality assurance. The bare essentials for a premium product. This state-of-the-art facility gives immediate daily feedback to production for quality assurance in every unit built.



24/7 EMERGENCY ROADSIDE ASSISTANCE WITH VEHICLE PURCHASE

TOWING
JUMP-STARTS
TIRE CHANGES
FLUID DELIVERY
LOCKOUT
SERVICE

WINCH-OUT MOBILE MECHANIC TECHNICAL SUPPORT DEALER LOCATOR SERVICES



***VALID FOR 1 YEAR FROM DATE OF PURCHASE**





Learn More

Scan this barcode using a QR Reader on your smart phone to learn more about Forest River.



f

FREE MEMBERSHIP to Forest River Owners' Group

www.forestriverfrog.com

WWW.FORESTRIVERING.COM

YOUR GREY WOLF DEALER

All information contained in this brochure is believed to be accurate at the time of publication. However, during the model year, it may be necessary to make revisions and Forest River, Inc., reserves the right to make all such changes without notice, including prices, colors, materials, equipment and specifications as well as the addition of new models and the discontinuance of models shown in this brochure. Therefore, please consult with your Forest River, Inc., dealer and confirm the existence of any materials, design or specifications that are material to your purchase decision. Litho. U.S.A. FOB 1642 PVW: 2020.04.15

Specification Definitions

GVWR (Gross Vehicle Weight Rating) - is the maximum permissible weight of the unit when fully loaded. It includes all weights, inclusive of all fluids, cargo, optional equipment and accessories. For safety and product performance do NOT exceed the GVWR.

GAWR (Gross Axle Weight Rating) - is the maximum permissible weight, including cargo, fluids, optional equipment and accessories that can be safely supported by a combination of all axles.

UVW (Unloaded Vehicle Weight)* - is the typical weight of the unit as manufactured at the factory. It includes all weight at the unit's axle(s) and tongue or pin and LP Gas. The UVW does not include cargo, fresh potable water, additional optional equipment or dealer installed accessories.

*Estimated average based on standard build optional equipment.

CCC (Cargo Carrying Capacity)** - is the amount of weight available for fresh potable water, cargo, additional optional equipment and accessories. CCC is equal to GVWR minus UVW. Available CCC should accommodate fresh potable water (8.3 lbs per gallon). Before filling the fresh water tank, empty the black and gray tanks to provide for more cargo capacity.

** Estimated average based on standard build optional equipment

Each Forest River RV is weighed at the manufacturing facility prior to shipping.

A label identifying the unloaded vehicle weight of the actual unit and the cargo
carrying capacity is apolied to every Forest River RV prior to leaving our facilities.

The load capacity of your unit is designated by weight, not by volume, so you cannot necessarily use all available space when loading your unit.