

GLX

SETTING THE BAR ON VALUE WITHOUT COMPROMISE



TRAVEL TRAILERS AND FIFTH WHEELS







HEMISPHERE RECREATIONAL VEHICLES ARE ABOUT INTELLIGENT DESIGN, SUPERIOR CRAFTSMANSHIP, QUALITY COMPONENTS AND RESIDENTIAL FINISHES. BUT MOST IMPORTANTLY THEY ARE ABOUT FAMILY FUN.





372RD







282RK

HEMISPHERE TRAVEL TRAILERS





6




RESIDENTIAL COMFORT FOR YOUR RV

- HIGH DENSITY
 FOAM CORE
- LUXURIOUS EURO-TOP FOR ADDED COMFORT
- LUXURY STRETCH KNITTING • MADE IN THE U.S.A.



STELLA DECOR







282RK FLOORPLAN



15 FANTASTIC FEATURES



High rise faucet with pullout sprayer



Radius edge LG® solid surface kitchen countertops



Jumbo booth dinette with plywood core top (select models)



States and the second

Battery disconnect in pass thru storage



Modern roller shades with decorative valance



Load-N-Go collapsible storage bins (select models)



Tri-fold, E-Z set up sleeper sofa



Painted gel coat fiberglass front cap with higher resistance to fading, chalking and cracking



Standard exterior TV bracket on every Hemisphere



Convenient laundry chute directly to pass thru storage



Wide track suspension with aluminum rims (Travel trailers only)



Docking station with quick winterization feature (Fifth wheels only)



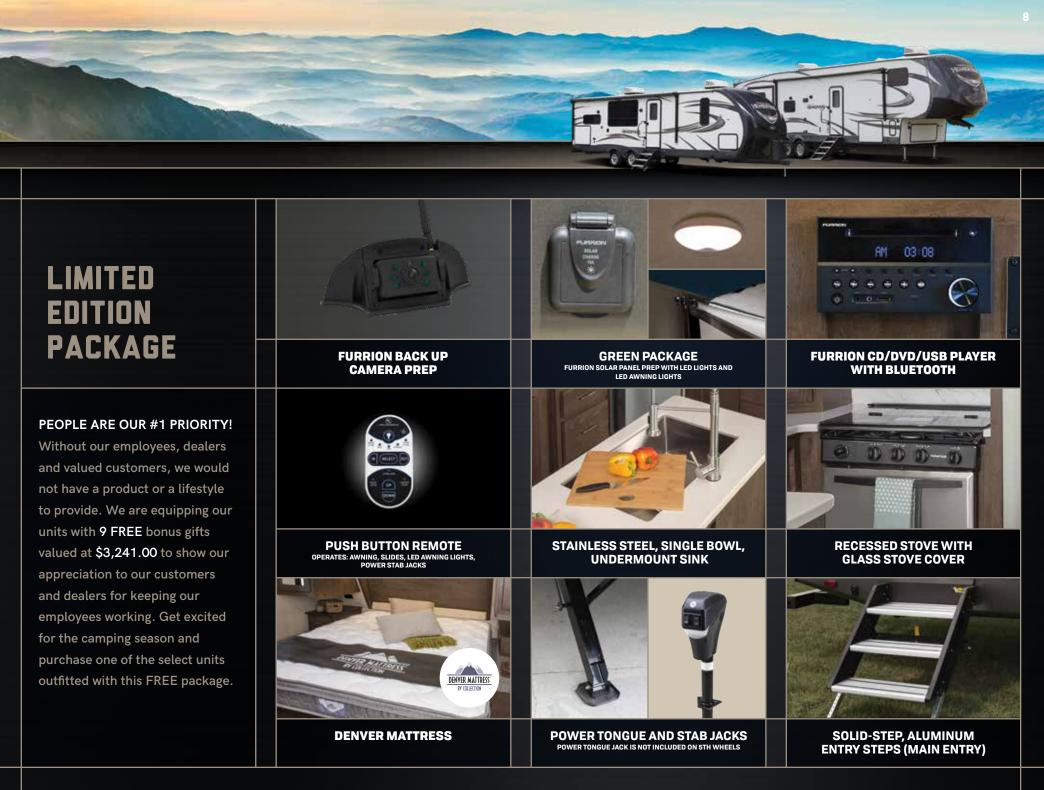
Blue LED lighted marine grade exterior speakers



One touch electric awning with "Quick Pitch"



Slam latch baggage doors with magnetic catches

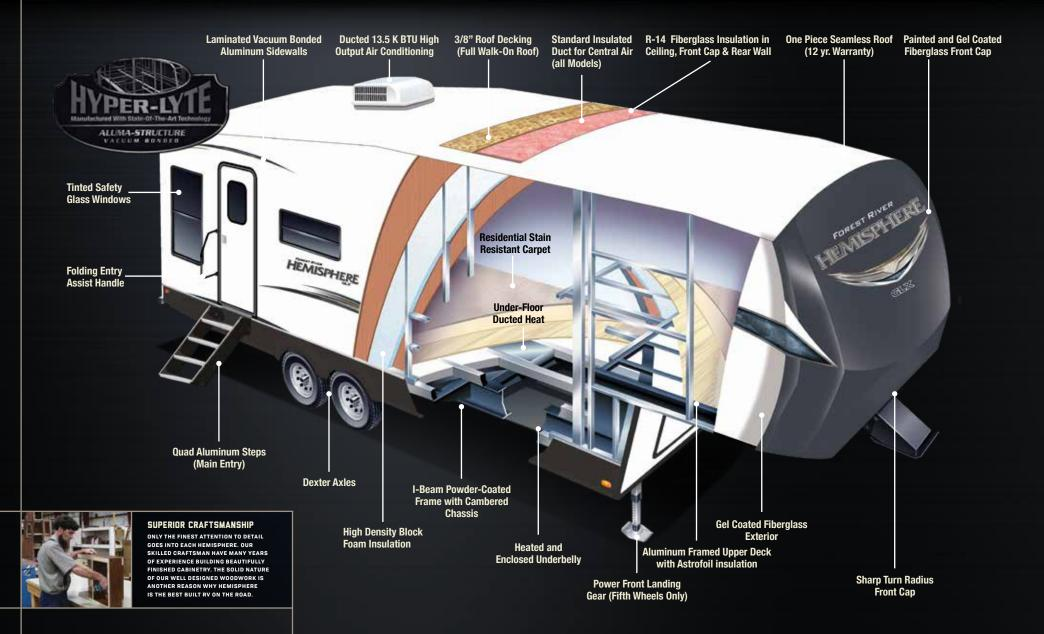


HYPER-LYTE C O N S T R U C T I O N

9



The Salem Hemisphere has a Welded Aluminum Superstructure that is regarded as the Industry's finest.



HEMISPHERE SERIES STANDARDS AND OPTIONS

HEMISPHERE CONSTRUCTION EXTERIOR FEATURES

- Aluminum Entry Steps at Main Entry (Quad FW's/Triple TT's)
- Dexter Axles (5 yr. warranty) w/ 15" Radial Tires (16" on Select Models) & Aluminum Wheels
- Painted Fiberglass Front Cap
- Aerodynamic Travel Trailer & Fifth Wheel Front Cap w/ LED Light Strip(s)
- \cdot $\,$ Wide Track Suspension (Travel Trailers)
- 3 Sided Aluminum-Framed Vacuum-Bonded Construction
- · Gel Coated Fiberglass Exterior
- · Laminated Sidewalls
- · Laminated Floor w/ In-Floor Heat
- 6'5" Full Walk-In 5th Wheel Slide-Outs (N/A bed slides)
- One Level, Full Stand-Up Height 5th Wheel Upper Decks
- 30" Smooth Fiberglass Radius Main Entry Door with Tinted Window and Shade prep (26" secondary)
- Swing Arm Entry Assist Handle
- Extra Large Full Pass-Thru Storage (per floorplan)
- One Touch Electric Awning w/ Adjustable Legs (1 year warranty)
- Marine Grade Exterior Speakers w/Blue LED Light
- Exterior TV Bracket w/Cable and Power Outlet
- Upgraded ABS Fender Skirts
- Grab Handle at 5th Wheel
- Interior Steps

 Interior Grab Handle at Entry Door
- · Powder Coated I-Beam Frame
- · Cambered Chassis
- Water Heater By-Pass
- · Fifth Wheel Docking Station
- · Power Flush Floor Slide-Out Systems
- 16 Gal. per hour G/E Quick Recovery DSI Water Heater (2 year warranty)
- Stabilizer Jacks

- Backer for Rear Ladder
 One Piece Seamless Roof
- (12 Year Warranty)
- · Full Walk-on Roof
- · Power Front Landing Gear (5th Wheels)
- Tinted Safety Glass Windows
- · Black Tank Flush
- KITCHEN
- · LG® Solid Surface Countertops
- Stainless Steel Dometic® Double Door Refrigerator (2 Year Warranty)
- · Residential, Under Mount Sink
- Decorative Marble Kitchen Backsplash
- Stainless Steel Microwave w/ Carousel (1 Year Warranty)
- High Rise, Pull-Out Sprayer Faucet
 Stainless Steel Vented Range Hood w/Light
- · Beau[®] Plank Wood Linoleum
- Solid Wood Drawer Fronts w/ Full Extension Ball Bearing Guides
- Solid Wood Raised Upper Panel Cabinet Doors
- · Large Overhead Cabinets
- · Wall-Mounted Systems Monitor Panel
- · Satin Nickel Hardware
- Large Residential Pantry (Select Models)

LIVING ROOM

- 13,500 BTU Ducted Roof Air Conditioner w/ Quick Cool (2 Year Warranty)
- Residential Stain Resistant Carpet
- Pushback Recliners (Per Floorplan)
- Theatre Seating w/ Built-In Recliners (Per Floorplan)
- · Deluxe Dinette Tabletop
- Solid Wood Drawer Fronts
- · Jumbo 74" Dinette (Per Floorplan)
- Large Dinette Picture Window

- Winegard Digital TV Antenna
- · Cable TV and Satellite Prep
- Extra Large Overhead Cabinets w/ Glass Inserts
- Decorative Dinette
- 30 or 35K BTU Suburban Forced Air DSI Furnace (2 Year Warranty) w/ Digital Thermostat
- Under Floor Heat Ducting
- Roller Shades w/Decorative Valances (All Living Areas, FW Bedrooms)
- E-Z Setup Sleeper Sofa w/ Storage and X-Large Throw Pillows
- Laundry Hamper (Most Travel Trailers)
- · 32" HD TV and CD/DVD/AM/FM w/
- MP3 Hookup and Surround Sound • Electric Fireplace (Most Floorplans)

BEDROOM

- Custom King Bed in All Bedroom Slide Travel Trailers and Fifth Wheels (66" X 80")
- Strut Lifted Storage Area Under Bed
- Load-N-Go Collapsible Storage Bins Under TT Bed Base (Most Models)
- Oversized Bunks w/Teddy Bear Bunk Mats (Per Floorplan)
- Solid Bedroom Privacy Doors
- Mirrored Wardrobes w/ Two Nightstands and Outlets (Most Travel Trailers)
- Full Length Wall Mirror (5th Wheel Bedrooms)
- Swing Arm TV Bracket (5th Wheel Bedrooms)
- Tall, 6 Drawer Dressers (Most 5th Wheels)
- Wrap Around Shelves on Fifth Wheel Bed Slides

BATHROOM

- 30" x 50" Walk-in Shower w/ Sliding Glass Door (5th Wheels)
- · 12-Volt Power Bath Roof Exhaust Vent

 Wooden Medicine Cabinet w/ Mirrored Door 10

DECOR OPTIONS

JAGGER

STELLA

PREPARED FOR

THE SEASONS

HEATED AND ENCLOSED

UNDER-FLOOR DUCTED

HIGH DENSITY, BLOCK FOAM

INSULATION (SIDEWALL AND

DOUBLE LAYERED FIBERGLASS

HIGH EFFICIENCY AIR CONDI-

INSULATED DUCTING

TIONING SYSTEM WITH THICK,

INSULATION (ROOF, FRONT AND

UNDERBELLY WITH

HEATING

FLOOR)

REAR WALL)

- Dometic[®] Foot Flush Toilet
- Vinyl Tub Surround

SECURITY AND SAFETY

- · LP Leak Detector
- · Smoke Detector
- Carbon Monoxide Detector
- · Fire Extinguisher
- · LED Hitch Light
- · Battery Disconnect
- Welded Heavy Duty Safety Chains (Travel Trailers)
- · Electric Brakes (all wheels)
- · GFI Receptacles

(5th wheels)

· Roof Ladder

(5th Wheels only)

· Exterior Kitchen/Bar

50 Amp Service

- · ANSI 119.2
- Certified to Meet National Highway Traffic Safety Administration Specifications

HEMISPHERE OPTIONS

Swivel Rocker Recliner (2)

w/Inverter (All Models)

· Free-Standing Dinette w/ 4 Chairs

10.7 cu. ft. Residential Refrigerator

• Extreme Weather Package (Calc. @

· 4 Point and 6 Point Electric Auto Level

· 15,000 BTU Ducted A/C w/ Quick Cool

CONTACT YOUR HEMISPHERE DEALER

FOR A COMPLETE LIST OF OPTIONS.

R38 Floor, Front Cap & Roof)

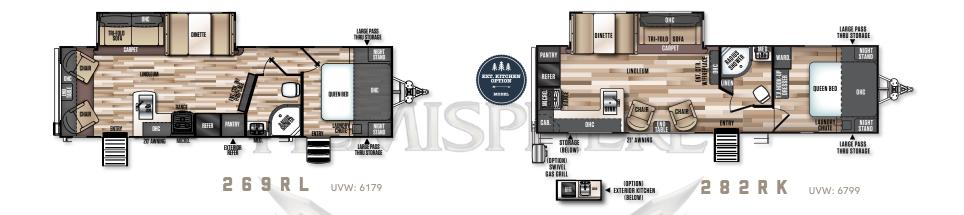
Outside Shower (Travel Trailers)

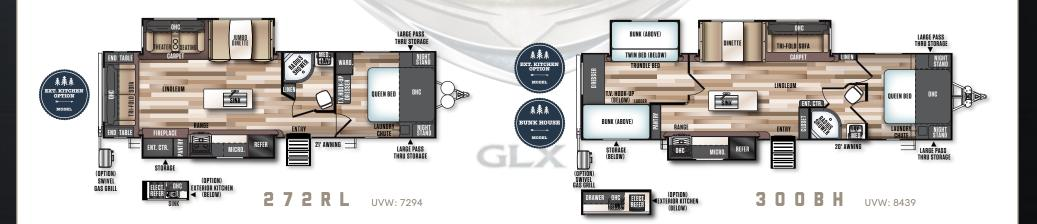
· Washer/Dryer Prep (5th Wheels)

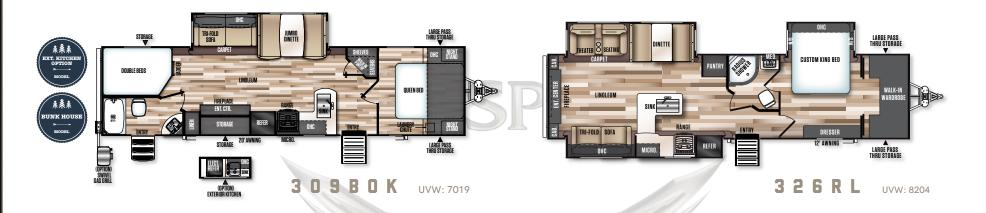
· Living Room Ceiling Paddle Fan

HEMISPHERE TRAVEL TRAILER SERIES FLOORPLANS

11







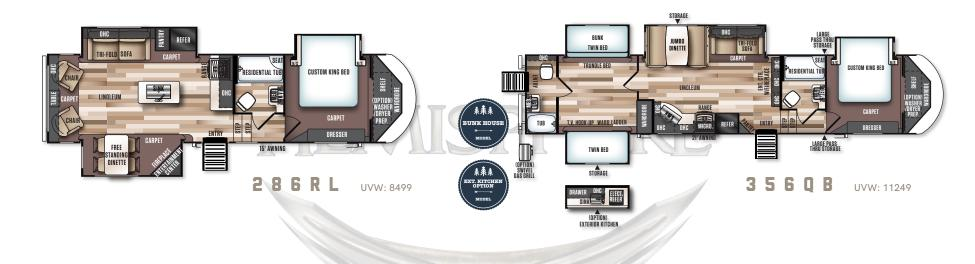




	MODEL	269RL	272RL	282RK	300BH	зоявок	312QBUD	326RL
SPECIFICATIONS	HITCH WEIGHT (lbs)	730	845	700	880	800	870	977
	AXLE WEIGHT	5390	6390	6040	7500	6160	6880	7168
	UVW	6179	7294	6799	8439	7019	7809	8204
	CCC (cargo cap)	3351	2351	2701	1401	2581	1861	1733
	EXT LENGTH	33' 3"	34' 4"	35' 0"	37' 5"	35'10"	35'10"	37'10"
	EXT HEIGHT	11' 1"	11' 1"	11' 4"	11' 2"	11' 2"	12' 2"	11' 2"
	FRESH WATER CAP (gal)*	48	48	48	48	48	48	48
	BLACK WATER CAP (gal)	30	30	27	32	32	32	27
	GREY WATER CAP (gal)	60	66	54	96	59	50	32
	TIRE SIZE (in)	15"	15"	15"	15"	15"	15"	15"
	AWNING SIZE (ft)	20'	20'	21'	20'	20'	18'	12'

See back cover for more information on weights. *Includes water heater.











	MODEL	286RL	337BAR	356QB	368RLBHK	370BL	372RD	378FL
S N O N	HITCH WEIGHT (lbs)	1625	1990	1790	2080	2275	2125	2140
	AXLE WEIGHT	6815	8020	9400	8785	9190	8965	9390
	UVW	8499	10069	11249	10924	11524	11149	11589
- -	CCC (cargo cap)	2086	2121	2541	3156	2751	2976	2551
S P E C I F I C /	EXT LENGTH	34'1"	39'7"	42' 3"	42' 0"	42' 6"	42' 9"	43'2"
	EXT HEIGHT	12' 7"	13' 2"	13' 2"	13'1"	13' 1"	13′3″	13'10"
	FRESH WATER CAP (gal)*	48	48	48	48	48	48	48
	BLACK WATER CAP (gal)	30	30	60	30	30	30	27
	GREY WATER CAP (gal)	62	62	87	80	80	62	57
	TIRE SIZE (in)	15"	16"	16"	16"	16"	16"	16"
	AWNING SIZE (ft)	16'	13'	21'	19'	20'	20'	20'

See back cover for more information on weights. *Includes water heater.

GVWR (Gross Vehicle Weight Rating) - is the maximum permissible weight of the unit when fully loaded. It includes all weights, inclusive of all fluids, cargo, optional equipment and accessories. For safety and product performance do NOT exceed the GVWR.

GAWR (Gross Axle Weight Rating) - is the maximum permissible weight, including cargo, fluids, optional equipment and accessories that can be safely supported by a combination of all axles.

UVW (Unloaded Vehicle Weight)* - is the typical weight of the unit as manufactured at the factory. It includes all weight at the unit's axle(s) and tongue or pin and LP Gas. The UVW does not include cargo, fresh potable water, additional optional equipment or dealer installed accessories.

*Estimated Average based on standard build optional equipment.

CCC (Cargo Carrying Capacity)** - is the amount of weight available for fresh potable water, cargo, additional optional equipment and accessories. CCC is equal to GVWR minus UVW. Available CCC should accommodate fresh potable water (8.3 lbs per gallon). Before filling the fresh water tank, empty the black and gray tanks to provide for more cargo capacity.

** Estimated average based on standard build optional equipment

Each Forest River RV is weighed at the manufacturing facility prior to shipping. A label identifying the unloaded vehicle weight of the actual unit and the cargo carrying capacity is applied to every Forest River RV prior to leaving our facilities.

The load capacity of your unit is designated by weight, not by volume, so you cannot necessarily use all available space when loading your unit.

All information contained in this brochure is believed to be accurate at the time of publication. However, during the model year, it may be necessary to make revisions and Forest River, Inc., reserves the right to make all such changes without notice, including prices, colors, materials, equipment and specifications as well as the addition of new models and the discontinuance of models shown in this brochure. Therefore, please consult with your Forest River dealer and confirm the existence of any materials, design or specifications that are material to your purchase decision.



PRE-DELIVERY INSPECTION FACILITY 20,000 square feet of quality assurance. The bare essentials for a premium product. This state-of-the-art facility gives immediate daily feedback to production for quality assurance in every unit built. 24/7 EMERGENCY ROADSIDE ASSISTANCE For a worry-free womership experience Forest River Includes on war of Coach-Het RY Technical & Roadside Assistance with each RY purchase. Whether new to the RY Histyle or an experience RY enthusiast, Forest River owners have 24/7 access to technical, operational and emergency road service coverage throughout the US & Canada. Coach-Het's fast, dependable service is just a phone call away.

FREE MEMBERSHIP to Forest River Owners' Group

CUSTOMER SATISFACTION



www.ForestRiverBuyLocal.com





Learn More Scan this barcode using a QR Reader on your smart phone to learn more about Forest River.



Forest River, Inc. 55470 C.R. 1, Elkhart, IN 46515 (574) 389-4600 www.forestriverinc.com/hemisphere www.forestriveraccessories.com

YOUR LOCAL HEMISPHERE DEALER

© 2018 - HEMISPHERE a Division of Forest River Inc. A Berkshire Hathaway company