# White Hawk 2018









# **Our Wings Get You There**

Family fun happens when you spread your wings. Thanks to Jayco's amenity-packed floorplans, rock-solid construction and two full camping seasons of warranty coverage, you can. Greater peace of mind and added comfort mean better memories and lasting bonds. So go ahead. Hit the road—and let the good times fly.

### **Generations of Family Fun**



Lengths: 28' 2" to 37' 10"\*; Weights: 5,560 to 7,775 lbs.

\*Estimated



#### 2018 WHITE HAWK SOARS TO NEW HEIGHTS

Building on the legendary foundation of engineering and craftsmanship that's made it so popular, the 2018 White Hawk lineup features more than ten brand-new floorplans, extra high-gloss exteriors with slick linear graphics and completely reimagined interior stylings. Experience it for yourself.

#### WHAT'S NEW WITH WHITE HAWK—INSIDE AND OUT





#### **EXTERIOR**

- Available gelcoated fiberglass front cap with automotive windshield and LED lighting\*
- American-made, nitro-filled Goodyear<sup>®</sup> Endurance<sup>®</sup> radial tires with automotive-style rims\*
- Two-toned sidewalls with a brilliant gloss and fresh take on classic Jayco linear-style graphics
- Self-adjusting electric brakes
- Full LED lighting



#### **INTERIOR**

- Stainless steel appliances and upgraded cooktops\*
- 39-inch LED TVs standard with optional fireplace (requires 50-amp service)\*
- Power roof vents standard in bathroom, master bedroom and optional Fan-Tastic Vent power fan in living area
- Updated materials, finishes and detailing throughout
- Additional LED lighting and larger windows
- Second A/C option in all models (requires 50-amp service)

\*Pictured above



























#### **FLOORPLANS**



 WHITE HAWK
 23MRB
 OPTION A

 Ext. Lgth:
 28' 2"
 Ext. Ht: 131"

 Unloaded Wt. (lbs):
 5,560
 Sleeps: 2-4



WHITE HAWK 26RK OPTIONS: A, B Ext. Lgth: 28' 9" Ext. Ht: 131" Unloaded Wt. (lbs): 6,055 Sleeps: 2-6



 WHITE HAWK
 24MBH
 OPTION A

 Ext. Lgth:
 29' 2"
 Ext. Ht: 131"

 Unloaded Wt. (lbs):
 5,680
 Sleeps: 6-8



 WHITE HAWK
 27RB
 OPTIONS: A, B

 Ext. Lgth:
 32' 8"
 Ext. Ht: 134"

 Unloaded Wt. (lbs):
 6,500
 Sleeps: 2-6



 WHITE HAWK
 29FLS
 OPTION A

 Ext. Lgth: 34' 5"
 Ext. Ht: 134"
 Unloaded Wt. (lbs): 6,635
 Sleeps: 4-6



 WHITE HAWK
 25FK
 OPTION A

 Ext. Lgth:
 30' 2"
 Ext. Ht: 132"

 Unloaded Wt. (lbs):
 5,750
 Sleeps: 2-4



WHITE HAWK | 28RL Ext. Lgth: 33' 4" Ext. Ht: 134" Unloaded Wt. (lbs): 6,425 Sleeps: 2-6



 WHITE HAWK
 29RE
 OPTION A

 Ext. Lgth:
 35' 0"
 Ext. Ht:
 136"

 Unloaded Wt. (lbs):
 7,195
 Sleeps:
 4-6



WHITE HAWK 29BH OPTIONS: A, B

Unloaded Wt. (lbs): 6,820 Sleeps: 2-6

Ext. Lgth: 34' 7" Ext. Ht: 134"

WHITE HAWK | 30RD Ext. Lgth: 35' 3" Ext. Ht: 135" Unloaded Wt. (lbs): 6,545 Sleeps: 5-6



 WHITE HAWK
 30RLS
 OPTIONS: A, C

 Ext. Lgth: 36' 2"
 Ext. Ht: 136"
 Unloaded Wt. (lbs): 6,880
 Sleeps: 2-6



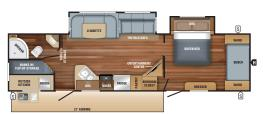
 WHITE HAWK
 31BH
 OPTIONS: A, B

 Ext. Lgth: 37' 6"
 Ext. Ht: 135"

 Unloaded Wt. (lbs): 7,775
 Sleeps: 4-8



WHITE HAWK | 31RL OPTION A Ext. Lgth: 36' 11" Ext. Ht: 136" Unloaded Wt. (lbs): 7,560 Sleeps: 4-6



 WHITE HAWK
 32BHS
 OPTIONS: A, B

 Ext. Lgth:
 37' 10"
 Ext. Ht: 136"

 Unloaded Wt. (lbs):
 7,325
 Sleeps: 4-8



Μ

OPTION A OPTION B OPTION C

#### FLOORPLAN LEGEND:

s	STORAGE	
Ð	TRAILER HITCH	
ICRO	MICROWAVE	

OHC OVERHEAD CABINETS FRIDGE REFRIGERATOR WARD WARDROBE

#### **SPECS**

MODELS	DIMENSIONS			WEIGHT (LBS.)				TANKS (GALS.)			
FLOORPLAN	EXTERIOR TRAVEL LENGTH	EXTERIOR WIDTH	EXTERIOR HEIGHT WITH A/C	INTERIOR HEIGHT	UNLOADED VEHICLE WEIGHT	DRY HITCH WEIGHT	GROSS VEHICLE WEIGHT RATING	CARGO Carrying Capacity	FRESH WATER CAPACITY (INCLUDES WATER HEATER)	GREY WASTE WATER CAPACITY	BLACK WASTE WATER CAPACITY
23MRB	28' 2"	96"	131"	81"	5,560	560	7,250	1,690	42	30.5	30.5
24MBH	29' 2"	96"	131"	81"	5,680	670	7,350	1,670	42	30.5	30.5
25FK	30' 2"	96"	132"	81"	5,750	730	7,500	1,750	42	61*	30.5
26RK	28' 9"	96"	131"	81"	6,055	685	7,750	1,695	42	61*	30.5
27RB	32' 8"	96"	134"	81"	6,500	610	8,200	1,700	42	61*	30.5
28RL	33' 4"	96"	134"	81"	6,425	650	8,150	1,725	42	61*	30.5
29BH	34' 7"	96"	134"	81"	6,820	730	8,500	1,680	42	61*	30.5
29FLS	34' 5"	96"	134"	81"	6,635	845	8,350	1,715	42	61*	30.5
29RE	35' 0"	96"	136"	81"	7,195	695	8,950	1,755	42	30.5	30.5
30RD	35' 3"	96"	135"	81"	6,545	815	8,500	1,955	42	61*	30.5
30RLS	36' 2"	96"	136"	81"	6,880	670	8,500	1,620	42	61*	30.5
31BH	37' 6"	96"	135"	81"	7,775	795	9,500	1,725	42	61*	30.5
31RL	36' 11"	96"	136"	81"	7,560	810	9,250	1,690	42	30.5	30.5
32BHS	37' 10"	96"	136"	81"	7,325	745	8,975	1,650	42	61*	30.5
Split tank											

Unloaded Vehicle Weight (UVW): Sometimes referred to as "Dry Weight," UVW means the typical weight of this trailer as built at the factory. The UVW, as used in product literature and other promotional materials, does not include cargo, fresh water, propane, options or dealer-installed accessories.

Gross Vehicle Weight Rating (GVWR): GVWR means the maximum permissible weight of the trailer, including the UWV plus personal items, all cargo, fluids, options and dealer-installed accessories. The GWRR is equal to or greater than the sum of the UVW and the CCC.

#### **STANDARDS AND OPTIONS**

#### CUSTOMER VALUE PACKAGE (mandatory)

13,500-BTU A/C	
Spare tire and cove	er
Microwave	
6-gallon gas/electr	ric auto-ignition water heater
ABS propane bottle	e cover
Bath skylight	
Outside shower	
Oven	
Tub surround	
Aluminum rims	
Power awning with	1 LED light
Electric tongue jac	k
American-made, n	itro-filled Goodyear® Endurance®
radial tires	-

#### STANDARD EXTERIOR EQUIPMENT

Aerodynamic, rounded front profile with front diamond plate
Self-adjusting electric brakes
Deluxe graphics package with two-toned sidewalls
Tuff-Shell <sup>™</sup> vacuum-bonded, laminated side, rear and front walls (including slideout room walls)
Magnum Truss <sup>™</sup> Roof System with seamless DiFlex II material
5/8-inch, tongue-in-groove plywood floor deck
Fully enclosed underbelly
Norco® NextGen frame with integrated A-frame
G20 dark-tinted safety-glass windows
30-inch, friction-hinged main entry doors (most models)
Swing-out grab handle
Exterior TV bracket with 110V and cable outlets
Outdoor camp kitchen (23MRB, 24MBH, 25FK, 26RK, 27RB, 29BH, 31BH, 32BHS)
Slam-latch™ on front pass-through storage doors (select models)
Marine-grade exterior speakers (2)
Tracker-Wide™ axles with Super Lube™

#### **INTERIOR DÉCOR**

#### SADDLE





Cargo Carrying Capacity (CCC): CCC means the maximum weight of personal items, food, fresh water, propane, tools, other cargo and dealer-installed accessories that can be carried by the trailer. CCC is equal to or less than GWRR minus UWR. The addition of options will decrease the CCC.

Hitch Weight (HW): The hitch weight, as used in product literature and other promotional materials, does not include cargo, fresh water, propane gas, options or dealer-installed accessories. The addition of these types of items will either add to or subtract from the stated hitch weight.

Galvanized steel, impact-resistant wheel wells Slideout rooms with double seals, barrier sponges and U-channel drip spouts Black tank flush system 30-amp service Dual 20-pound propane bottles with auto-regulator Solar prep Stabilizer jacks with sand pads (4) Furrion® mounted camera bracket for pre-wired rear backup prep Keyed-Alike™ lock system Detachable power cord Exterior LED lighting

#### STANDARD INTERIOR EQUIPMENT

Solid hardwood jointed cabinets with screwed-and-glued lumbercore cabinet stiles
Overhead cabinetry with smoked-glass inserts
Large residential countertops
Deep, split-bowl, acrylic sink with high-rise, pullout faucet and dry rack/sink cover combo
8-cubic-foot refrigerator with stainless front panels
3-burner, 9,000-BTU range
Decorative backsplash
Ball-bearing drawer glides with 75-pound capacity
Arched interior ceiling
LED lighting throughout
Directional and closeable central A/C vents
39-inch LED TVs
AM/FM/CD/DVD/Bluetooth® stereo with speakers
Booth dinettes with removable storage tote(s) underneath (select models)
Plywood dinette, bunk and bed bases
Wood-grain accent paneling on select interior walls
60-inch x 80-inch queen beds with built-in storage totes (60-inch x 75-inch in Murphy bed models and 25FK)
Jayco-exclusive Simmons <sup>®</sup> mattress with bedspread
Full-height hanging wardrobes with adjustable shelves
Solid wood door enclosures for master bedroom (n/a on Murphy bed models)

#### It is important for your safety and enjoyment that your tow vehicle be adequately sized and equipped to tow and handle the GWR of the RV you select. Review weights and rating of your tow vehicle and consult a competent advisor for questions or advice. Whether you are new to RVing or a veteran, get a feel for the performance of your tow vehicle before heading out on the roadways. When you tow an RV, you must drive differently than when you drive a single vehicle. Practice hooking up, driving, backing up and braking in a safe environment or seek out professional instruction. Jayoo affixes a weight label to each RV which lists weight information for that vehicle. See specifications chart above.

#### Fixed bunks with 110V outlet and corner shelf

Teddy bear soft-touch bunk mats (applicable models)
Bathroom medicine cabinets
Porcelain foot flush toilet
Residential vinyl flooring with cold-crack resistance
High-output auto-ignition furnace with wall thermostat
34-inch-radius shower with solid enclosure
Stainless steel appliances with upgraded burner cooktop
14-inch x 14-inch powered roof vents in bathroom and main bedroom
All-new full bedroom closet (27RB, 29BH, 32BHS)

#### **OPTIONS**

Customer Value Package with 15,000-BTU A/C
Fireplace (standard in 29RE) (requires 50-amp service)
Kitchen skylight with shade
Solid-surface kitchen countertops
Freestanding table with chairs (4) in lieu of booth dinette (select models)
Theater seating (select models)
Second 13,500-BTU A/C (requires 50-amp service)
50-amp service with second A/C prep (required with second A/C or fireplace options)
30-pound propane bottles
A-frame-mounted 2-bike carrier
Glacier Package: Astro-Foil™ insulation added to main floor and roof
Power stabilizer jacks
5-way power remote (select models)
8-way power remote (select models)
Front gelcoated and molded cap with LED lighting and windshield
2-foot x 4-foot exterior folding table in pass-through storage (select models)
Outside bumper-mount grill
Roof ladder
Fan-Tastic Vent power roof vent (location varies by model)
Sani-Con® Turbo waste management system
Electric auto-leveling system (select models)
Frameless, G20 dark-tinted windows

#### DESERT



MAIN ACCENT

SOFA/CHAIR MAIN ACCENT

BACKSPLASH FLOORING

SOFA/CHAIR MAIN ACCENT

COCOA

BACKSPLASH FLOORING

SOFA/CHAIR

7


# TAKE A RIDE ON THE **CAREFREE SIDE**

Designed for camping comfort and convenience, Jayco RVs provide an easy-going, family-fun experience that relieves your stress. With countless features and reliable construction, you'll breathe easy no matter where your adventures take you and yours.

# 6 (3 THE JAYCO DIFFERENCE

- 1. Main walls and slideout walls are vacuum-bonded for 15-18 minutes using 144 tons of pressure to ensure a strong bond
- 2. Seamless residential vinyl, laid over a <sup>5</sup>/<sub>8</sub>-inch, tongueand-groove plywood floor deck, stands up to family foot traffic and withstands cold, cracks and scratches
- 3. Lightweight materials and aerodynamic profile for easier towing
- 4. American-made, nitro-filled Goodyear® Endurance® radial tires with self-adjusting brakes
- 5. Magnum Truss Roof System withstands 4,500 pounds— 50 percent more than other roofs

## JAYCO'S ROOF **VS** OTHER ROOFS





4,500 POUNDS ON A JAYCO ROOF VS. OTHER ROOFS THE MAGNUM TRUSS™ ROOF SYSTEM 50 percent stronger

- 6. <sup>3</sup>/<sub>8</sub>-inch plywood roof decking secured at every seam
- 7. Galvanized steel wheel wells reinforced to protect while towing
- 8. Norco<sup>®</sup> NextGen frame with integrated A-frame prevents the hitch from buckling
- 9. Large Slam-latch<sup>™</sup> baggage doors
- 10. Tuff-Shell<sup>™</sup> vacuum-bonded sidewalls, front and rear walls (including slideout room walls)

#### **Travel with Confidence**

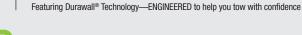


At Jayco, we build our RVs to handle every adventure, then back them with our industry-leading 2-year limited warranty. We, with support from our select partners, have you covered for 2 camping seasons. That's 730 days. You won't find a better warranty in the business, because the only strings we attach are those that deliver the ultimate in reliability. That's the Jayco difference. So go explore. For a copy of our 2-year limited warranty with complete terms and conditions, please contact your local Jayco dealer.





MADE IN USA



# advantage

#### Jayco's long-term commitment to generations of family fun

After six years of increased efforts to eliminate waste, conserve energy and increase recycling, we've come a long way in building RVs that are not only better for your family-but also better for the planet. Learn more at Jayco.com/EcoAdvantage

We work hard—so you can play hard. From finding the perfect Jayco for your family to providing flexible financing options and full-service support, we're here to help.

**Follow Jayco** 

VCO

Generations of family fun.

Meet your Jayco Dealer

Jayco, Inc. | P.O. Box 460 | Middlebury, IN 46540 🕃 🗠 See dealer for further information and prices. All information in this brochure and on www.jayco.com is the latest available at the time of publication approval. Jayco reserves the right to make changes and to discontinue models without notice or obligation. Photography may show optional equipment or props used for decoration purposes only. RVs built for sale in Canada may differ to conform to Canadian codes. JAYCO and the JAYCO BIRD IN FLIGHT are registered trademarks of Jayco, Inc. Printed in USA 4K 10/17 ©2017 Jayco, Inc. 274827