

# BUILT TO BE AMERICA'S FAVORITE



JAY FLIGHT TRAVEL TRAILERS



For 45 years, Jayco has helped create generations of family fun, and over the course of that time, fun still looks remarkably the same. From campfires to fishing, from relaxing to eating, fun has the same feel generations later—and all with a Jayco RV nearby. Today, we're the largest family-owned RV manufacturer in the world, and our promise is to continually strive to build family-friendly products that will outlast just about everything but your memories. Join us in our generations of family fun.

**On the cover:** The 1986 brochure artwork, illustrated by Tim MacDonald, was part of a successful ad campaign. These illustrations inspired the 2015 Jayco brochure covers, which are live re-creations of Tim's artwork.



Scan this QR code to watch how Jayco delivers Generations of Family Fun or visit www.GenerationsOfFamilyFun.com.

**Meet the Jay Flight family**, America's No. 1 selling travel trailer for nine years straight. Built by our family for your family, you'll find a perfect fit in this popular lineup.














#### DIAMONDFLOR VINYL FLOORING

When you're having on-the-go fun, there's bound to be loads of foot traffic, so we equip Jay Flight SLX with seamless, wall-to-wall Diamondflor vinyl flooring. SLX also features an Atwood 12-gallon/hour quick-recovery water heater.



#### **CONVENIENTLY COMFORTABLE**

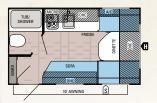
Jay Flight SLX features LED lighting, name-brand appliances, pleated window shades and solid-wood frame cabinetry.





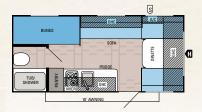
#### JAY FLIGHT SLX FLOORPLANS

#### 7-FOOT-WIDE MODELS



#### JAY FLIGHT SLX | 145RB

Ext. Length: **16' 6"** Ext. Height: **101"** Unloaded Weight (lbs.): **2,250** Sleeps: **2-3** 



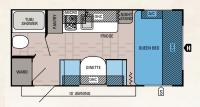
#### JAY FLIGHT SLX | 184BH

Ext. Length: 20' Ext. Height: 104"
Unloaded Weight (lbs.): 2,615 Sleeps: 4-5



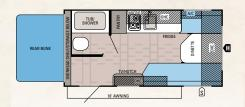
#### JAY FLIGHT SLX | 154BH

Ext. Length: 17' 10" Ext. Height: 101" Unloaded Weight (lbs.): 2,400 Sleeps: 3-4



#### JAY FLIGHT SLX | 185RB

Ext. Length: 20' Ext. Height: 104"
Unloaded Weight (lbs.): 2,610 Sleeps: 3



#### JAY FLIGHT SLX | 165RB

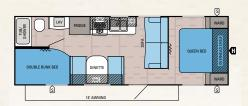
Ext. Length: **18' 10"** Ext. Height: **104"** Unloaded Weight (lbs.): **2,555** Sleeps: **3-4** 



#### JAY FLIGHT SLX | 195RB

Ext. Length: 21' 8 Ext. Height: 103"
Unloaded Weight (lbs.): 2,800 Sleeps: 3

#### 8-FOOT-WIDE MODELS



#### JAY FLIGHT SLX | 264BHW

Ext. Length: **29' 1"** Ext. Height: **127"** Unloaded Weight (lbs.): **4,425** Sleeps: **6-9** 



#### JAY FLIGHT SLX | 267BHSW

Ext. Length: **29' 11"** Ext. Height: **132"** Unloaded Weight (lbs.): **5,505** Sleeps: **6-10** 



#### JAY FLIGHT SLX | 287BHSW

Ext. Length: **33' 3"** Ext. Height: **134"**Unloaded Weight (lbs.): **6,065** Sleeps: **6-10** 

#### JAY FLIGHT SLX SPECIFICATIONS

MODELS	DIMENSIO	NS			WEIGHTS (LBS.	TANKS (GALS.)					
FLOORPLAN	EXTERIOR TRAVEL LENGTH	EXTERIOR WIDTH	EXT. HEIGHT (WITH A/C)	INTERIOR HEIGHT	UNLOADED VEHICLE WEIGHT *	DRY HITCH WEIGHT	GROSS VEHICLE WEIGHT RATING	CARGO CARRYING CAPACITY	FRESH (INCLUDES WATER HEATER)	GRAY	BLACK
145RB	16' 6"	85"	101"	73"	2,250	230	2,950	700	16	15	9
154BH	17' 10"	85"	101"	73"	2,400	280	3,200	800	16	15	9
165RB	18' 10"	85"	104"	73"	2,555	220	3,500	945	16	15	9
184BH	20'	85"	104"	73"	2,615	300	3,500	885	26	15	9
185RB	20'	85"	104"	73"	2,610	290	3,500	890	26	15	9
195RB	21' 8"	85"	103"	73"	2,800	280	3,500	700	26	15	9
264BHW	29' 1"	96"	127"	81"	4,425	510	6,500	2,075	48	39	39
267BHSW	29' 11"	96"	132"	81"	5,505	685	7,000	1,495	44	39	39
287BHSW	33' 3"	96"	134"	81"	6,065	641	7,500	1,435	44	39	39

<sup>\*</sup> The weights of certain options and/or option packages are not included in the UVW listed in the specification charts

Unloaded Vehicle Weight (UVW): Sometimes referred to as "Dry Weight." UVW means the typical weight of this trailer as built at the factory. The UVW, as used in product literature and other promotional materials, does not include cargo, fresh water, propane, options or dealer-installed accessories.

**Gross Vehicle Weight Rating (GWWR):** GVWR means the maximum permissible weight of the trailer, including the UVW plus passengers, personal items, all cargo, fluids, options, and dealer-installed accessories. The GWWR is equal to or greater than the sum of the UVW and the CCC.

Cargo Carrying Capacity (CCC): CCC means the maximum weight of all passengers, personal items, food, fresh water, propane, tools, other cargo and dealer-installed accessories that can be carried by the trailer. CCC is equal to or less than GVWR minus UVW. The addition of options will decrease the CCC.

Hitch Weight (HW): The hitch weight, as used in product literature and other promotional materials, does not include cargo, fresh water, propane gas, options or dealer-installed accessories. The addition of these types of items will either add to or subtract from the stated hitch weight.

It is important for your safety and enjoyment that your tow vehicle be adequately sized and equipped to tow and handle the GWWR of the RV you select. Review weights and rating of your tow vehicle and consult a competent advisor for questions or advice. Whether you are new to RVing or a veteran, get a feel for the performance of your tow vehicle before heading out on the roadways. When you tow an RV, you must drive differently than when you drive a single vehicle. Practice hooking up, driving, backing up and braking in a safe environment or seek out professional instruction. Jayco affixes a weight label to each RV which lists weight information for that vehicle. See specifications chart above.

#### JAY FLIGHT SLX STANDARDS AND OPTIONS

#### 7-FOOT-WIDE MODELS

#### STANDARD EXTERIOR EQUIPMENT

8 1/2' exterior height

.024 mesa crimp exterior aluminum

4" cambered steel box tube frame

Fully integrated A-frame

5/8" seamless floor decking

One-piece, seamless DiFlex II roof material

Amber patio light

Clamp ring, safety-glass windows with automotive gasket seals

Radial tires

Galvanized-steel, impact-resistant wheel wells

Radius-cornered entrance and baggage doors

Double-wide corner mold extrusions

Aerodynamic front profile

Front window with integrated rock guard

DuraTek water-repellent, scratch-resistant, vinyl tent material

with zipper windows (165RB)

Powder-coated shepherd's hook tent framing (165RB)

30-amp service

Single 20-lb. propane bottle

#### STANDARD INTERIOR EQUIPMENT

Screwed-and-glued cabinetry

Wardrobe/pantry storage

Ball bearing drawer guides throughout, 75-lb. capacity with full extension

Laminate countertops with T-mold edging

Acrylic sink

2-burner range

3 cu. ft. Norcold refrigerator with temperature controls

Microwave oven

High-efficiency Atwood furnace

Wall-mounted 8,000-BTU air conditioner

Multi-media premium sound system with MP3/iPod input jacks

Jayco-made dinette cushions and window treatments

Indoor/outdoor dinette table (select models)

Plywood bed platforms

Diamondflor vinyl flooring

Marine toilet with hand flush

Shower curtain with curved shower track (select models)

Wood trimmed mirror in bathroom

Queen bed with bedspread (195RB)

Under-bed storage on main beds

300-lb. rated bunk beds (select models)

4" Denver Mattress bunk mats (select models)

5" high density foam tent mat (165RB)

#### **CUSTOMER VALUE PACKAGE**

Patio awning

Front diamond plate

Rear stabilizer jacks (2)

6-gal. gas water heater

Water heater bypass

Range hood

Pleated window shades

Bathroom skylight

#### 8-FOOT-WIDE MODELS

#### STANDARD EXTERIOR EQUIPMENT

.024 mesa crimp exterior aluminum

4" cambered steel box tube frame

Fully integrated A-frame

5/8" plywood floor decking

One-piece, seamless DiFlex II roof material

13,500-BTU roof-mounted air conditioner

Amber patio light

Clamp-ringed, safety-glass windows with automotive gasket seals

Exterior cable hookup

Radial tires

Galvanized-steel, impact-resistant wheel wells

Radius-cornered entrance and baggage doors

Double-wide corner mold extrusions

Aerodynamic front profile

30-amp service

Dual 20-lb. propane bottles

#### STANDARD INTERIOR EQUIPMENT

81" ceiling height

Screwed-and-glued cabinetry

Wardrobe/pantry storage

Ball bearing drawer guides throughout, 75-lb. capacity with full

extension

Laminate countertops with T-mold edging

6 cu. ft. Norcold refrigerator with temperature controls

Microwave oven

Oven with 3-burner cooktop

Double-bowl kitchen sink with upgraded faucet

High-efficiency Atwood furnace

Multi-media premium sound system with MP3/iPod input jacks

Jayco-made window treatments

Plywood bed platforms

Diamondflor vinyl flooring

Marine toilet with hand flush

Tub surround

Shower curtain with curved shower track (select models)

Wood-trimmed mirror in bathroom

Queen bed with bedspread

Under-bed storage on queen beds

600-lb.-rated bunk beds

4" Denver Mattress bunk mats

Privacy curtains in bunk areas

#### CUSTOMER VALUE PACKAGE

Power awning

Front diamond plate

Stabilizer jacks (4)

6-gallon gas DSI water heater

Water heater bypass

Range hood

Pleated window shades


Bathroom skylight

#### **OPTIONS**

Customer Value Package

15,000-BTU roof-mounted air conditioner

Spare tire




# Jay Flight

America's top trailer

Jay Flight fulfills every family's camping wish list. With an impressive list of standard features, plus an all-new 2015 Elite Package, Jay Flight delivers comfort in every corner. With so many floorplans to choose from, there's certain to be a fit for your family, including kid-friendly bunk rooms, select model exterior kitchens and SuperSlide models. **LEARN MORE ABOUT THE ELITE PACKAGE ON PAGE 13**.







JAY FLIGHT 32RLDS | FAWN WITH THE ELITE PACKAGE

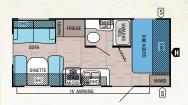




#### **FIBERGLASS OPTION**

New for 2015, Jay Flight features an optional fiberglass package with frameless windows. The front and rear walls are vacuum bonded for extra durability where it's needed most.





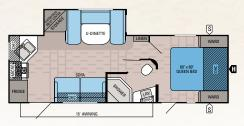
#### JAY FLIGHT | 19RD OPTION: H

Ext. Length: 23' 1" Ext. Height: 127" Unloaded Weight (lbs.): 3,715 Sleeps: 4-7



#### OPTION: I JAY FLIGHT | 23RB

Ext. Length: 26' 11" Ext. Height: 127" Unloaded Weight (lbs.): 4,015 Sleeps: 4-6



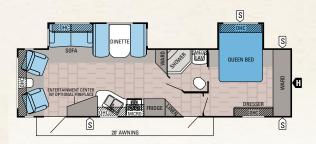
#### JAY FLIGHT | 26RKS

Ext. Length: 28' 8" Ext. Height: 135" Unloaded Weight (lbs.): 5,605 Sleeps: 4-6



#### JAY FLIGHT | 28RBDS OPTIONS: A, B

Ext. Length: 31' 5" Ext. Height: 134" Unloaded Weight (lbs.): 6,455 Sleeps: 4-6



#### JAY FLIGHT | 31RLDS OPTIONS: A, B

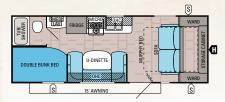
Ext. Length: 35' 9" Ext. Height: 133" Unloaded Weight (lbs.): 7,285 Sleeps: 4-6











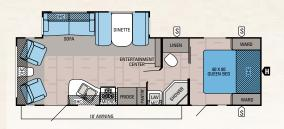
#### JAY FLIGHT | 23MB OPTION: D

Ext. Length: 26' 10" Ext. Height: 127" Unloaded Weight (lbs.): 4,200 Sleeps: 4-8



#### JAY FLIGHT | 24FBS OPTION: A

Ext. Length: 27' 5" Ext. Height: 133" Unloaded Weight (lbs.): 4,655 Sleeps: 3-6



#### JAY FLIGHT | 27RLS OPTIONS: A, B

Ext. Length: 30' Ext. Height: 135" Unloaded Weight (lbs.): 6,030 Sleeps: 4-6



#### JAY FLIGHT | 29QBS OPTION: B

Ext. Length: 34' 9" Ext. Height: 134" Unloaded Weight (lbs.): 6,500 Sleeps: 7-9



#### JAY FLIGHT | 32BHDS OPTION: B

Ext. Length: 35' 6" Ext. Height: 133" Unloaded Weight (lbs.): 7,285 Sleeps: 8-10



KING BED OPTION

OPTION F

OPTION E



OPTION G



OPTION H





#### JAY FLIGHT | 23MBH

Ext. Length: 26' 11" Ext. Height: 134" Unloaded Weight (lbs.): 5,045 Sleeps: 4-6



#### JAY FLIGHT | 26BH OPTION: D

Ext. Length: 29' 1" Ext. Height: 127" Unloaded Weight (lbs.): 4,365 Sleeps: 6-10



#### JAY FLIGHT | 28BHBE OPTION: B

Ext. Length: 33' 3" Ext. Height: 134" Unloaded Weight (lbs.): 6,135 Sleeps: 8-10



#### JAY FLIGHT | 29RKS OPTIONS: A, B, E

Ext. Length: 33' 6" Ext. Height: 134" Unloaded Weight (lbs.): 6,450 Sleeps: 3-6



#### JAY FLIGHT | 321BTS OPTIONS: A, B, G

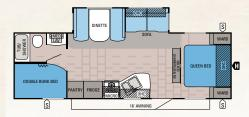


WARD WARDROBE



#### JAY FLIGHT | 23MDS OPTION: A

Ext. Length: 25' 9" Ext. Height: 133" Unloaded Weight (lbs.): 5,160 Sleeps: 3-4



#### JAY FLIGHT | 26BHS OPTIONS A, B, D

Ext. Length: 29' 11" Ext. Height: 133" Unloaded Weight (lbs.): 5,470 Sleeps: 5-10



#### JAY FLIGHT | 28BHS OPTION: D

Ext. Length: 30' 11" Ext. Height: 127" Unloaded Weight (lbs.): 4,890 Sleeps: 6-10



#### JAY FLIGHT | 31QBDS OPTIONS: B, C

Ext. Length: 35' 9" Ext. Height: 133" Unloaded Weight (lbs.): 7,140 Sleeps: 7-10



#### JAY FLIGHT | 32RLDS OPTIONS: A, B

Ext. Length: 35' 6" Ext. Height: 134" Unloaded Weight (lbs.): 7,360 Sleeps: 3-6



#### JAY FLIGHT | 32TSBH

OPTION: B

Ext. Length: 35' 6" Ext. Height: 133" Unloaded Weight (lbs.): 7,785 Sleeps: 11-12



#### JAY FLIGHT | 34FKDS OPTIONS: A, B, E, F

Ext. Length: 37' 10" Ext. Height: 134" Unloaded Weight (lbs.): 7,795 Sleeps: 3-6



#### JAY FLIGHT | 36BHDS

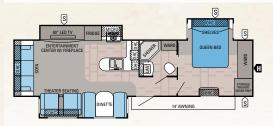
OPTION: B

Ext. Length: 37' 11" Ext. Height: 133" Unloaded Weight (lbs.): 7,566 Sleeps: 8-10



#### JAY FLIGHT | 33RLDS OPTIONS: A, B, E

Ext. Length: 35' 5" Ext. Height: 133" Unloaded Weight (lbs.): 7,630 Sleeps: 3-6



#### JAY FLIGHT | 34RSBS OPTIONS: A, B, E, F

Ext. Length: 37' 3" Ext. Height: 133" Unloaded Weight (lbs.): 8,100 Sleeps: 4-6



#### JAY FLIGHT | 38FDDS

OPTIONS: B, J, K

Ext. Length: 40' 1" Ext. Height: 134" Unloaded Weight (lbs.): 7,660 Sleeps: 5-8

#### JAY FLIGHT SPECIFICATIONS

MODELS	DIMENSI	ONS			WEIGHTS (LBS.)					TANKS (GALS.)			
FLOORPLAN	EXTERIOR TRAVEL LENGTH	EXTERIOR WIDTH	EXT. HEIGHT (WITH A/C)	INTERIOR HEIGHT	UNLOADED VEHICLE WEIGHT*	DRY HITCH WEIGHT	GROSS VEHICLE WEIGHT RATING	CARGO CARRYING CAPACITY	FRESH (INCLUDES WATER HEATER)	FRESH (INCLUDES WATER HEATER & OPT. FRESH- WATER TANK)	GRAY	BLACK	
19RD	23' 1"	96"	127"	81"	3,715	435	6,000	2,285	48	90	39	39	
23MB	26' 10"	96"	127"	81"	4,200	425	6,500	2,300	48	88	39	39	
23MBH	26' 11"	96"	134"	81"	5,045	590	7,250	2,205	44	82	39	39	
23MDS	25' 9"	96"	133"	81"	5,160	496	7,700	2,540	44	82	32.5	39	
23RB	26' 11"	96"	127"	81"	4,015	505	6,250	2,235	48	90	39	39	
24FBS	27' 5"	96"	133"	81"	4,655	505	7,000	2,345	48	90	39	39	
26BH	29' 1"	96"	127"	81"	4,365	485	7,000	2,635	48	90	39	39	
26BHS	29' 11"	96"	133"	81"	5,470	675	7,750	2,280	44	82	39	39	
26RKS	28' 8"	96"	135"	81"	5,605	705	8,400	2,795	44	82	39	39	
27RLS	30'	96"	135"	81"	6,030	695	8,600	2,570	44	82	39	39	
28BHBE	33' 3"	96"	134"	81"	6,135	610	9,250	3,115	44	82	39	39	
28BHS	30' 11"	96"	127"	81"	4,890	580	7,250	2,360	48	90	32.5	32.5	
28RBDS	31' 5"	96"	134"	81"	6,455	725	9,250	2,795	44	82	78	39	
29QBS	34' 9"	96"	134"	81"	6,500	685	9,500	3,000	46	86	39	39	
29RKS	33' 6"	96"	134"	81"	6,450	765	9,500	3,050	46	86	78	39	
31QBDS	35' 9"	96"	133"	81"	7,140	820	10,250	3,110	46	86	32.5	39	
31RLDS	35' 9"	96"	133"	81"	7,285	1,120	10,250	2,965	46	86	39	39	
32BHDS	35' 6"	96"	133"	81"	7,285	840	9,975	2,690	46	86	32.5	39	
32IBTS	35' 11"	96"	133"	81"	7,710	940	10,500	2,790	46	86	39	32.5	
32RLDS	35' 6"	96"	134"	81"	7,360	840	10,250	2,890	46	86	32.5	32.5	
32TSBH	35' 6"	96"	133"	81"	7,785	700	10,500	2,715	46	86	32.5	32.5	
33RLDS	35' 5"	96"	133"	81"	7,630	995	10,300	2,670	46	86	39	39	
34FKDS	37' 10"	96"	134"	81"	7,795	1,010	10,750	2,955	46	86	65	32.5	
34RSBS	37' 3"	96"	133"	81"	8,100	1,175	10,950	2,850	46	86	78	39	
36BHDS	37' 11"	96"	133"	81"	7,566	920	10,500	2,934	50	90	39	39	
38FDDS	40' 1"	96"	134"	81"	7,660	1,110	10,950	3,290	50	90	39	39	

<sup>\*</sup> The weights of certain options and/or option packages are not included in the UVW listed in the specification charts.

Unloaded Vehicle Weight (UVW): Sometimes referred to as "Dry Weight," UVW means the typical weight of this trailer as built at the factory. The UVW, as used in product literature and other promotional materials, does not include cargo, fresh water, propane, options or dealer-installed accessories

Gross Vehicle Weight Rating (GVWR): GVWR means the maximum permis sible weight of the trailer, including the UVW plus passengers, personal items, all cargo, fluids, options, and dealer-installed accessories. The GVWR is equal to or greater than the sum of the UVW and the CCC.

Cargo Carrying Capacity (CCC): CCC means the maximum weight of all passengers, personal items, food, fresh water, propane, tools, other cargo and dealer-installed accessories that can be carried by the trailer. CCC is equal to or less than GVWR minus UVW. The addition of options will decrease the CCC.

Hitch Weight (HW): The hitch weight, as used in product literature and other promotional materials, does not include cargo, fresh water, propane gas, options or dealer-installed accessories. The addition of these types of items will either add to or subtract from the stated hitch weight.

It is important for your safety and enjoyment that your tow vehicle be adequately sized and equipped to tow and handle the GVWR of the RV you select. Review weights and rating of your tow vehicle and consult a competent advisor for questions or advice. Whether you are new to RVing or a veteran, get a feel for the performance of your tow vehicle before heading out on the roadways. When you tow an RV, you must drive differently than when you drive a single vehicle. Practice hooking up, driving, backing up and braking in a safe environment or seek out professional instruction. Jayco affixes a weight label to each RV which lists weight information for that vehicle. See specifications chart above

#### JAY FLIGHT STANDARDS AND OPTIONS

#### STANDARD EXTERIOR EQUIPMENT

I-Class cambered structural-steel I-beams

Magnum Truss Roof System with one-piece,

seamless DiFlex II material

5/8" tongue-and-groove plywood floor decking

Two-sided reflective foil insulation in flush-floor slideout floors

Electric slideouts with enclosed gear system (slide models)

Large exterior downspouts

30" x 72" main entrance door

Power awning

Exterior marine-grade speakers (2)

Outside kitchen (select models)

G20 dark-tint windows

Radial tires with galvanized-steel, impact-resistant wheel wells

E-Z Lube axles

Aerodynamic, rounded front profile with front diamond plate

Utility lighting system

30-amp power service

Stabilizer jacks with sand pads (4)

#### STANDARD INTERIOR EQUIPMENT

Coat hook by entry door (select models)

Screwed-and-glued real-wood cabinetry

Ball bearing drawer guides, 75-lb. capacity and

full-drawer extension

Large 60/40 acrylic kitchen sink with high-rise,

brushed-nickel faucet

Vented kitchen window

3-burner range with 9,000-BTU SuperBurner and piezo igniter

Lighted dinette ceiling feature (SuperSlide models)

Decorative wall light (SuperSlide models)

Hidden switch command/charging center

Atwood auto ignition furnace with wall thermostat

Premium multi-media sound system with AM/FM/CD/DVD player

Plywood bed, dinette and bunk bases

J-Steel jackknife sofa

Diamondflor vinyl flooring

Residential-grade carpet

Vented windows in the slideroom end walls (SuperSlide models)

In-floor ducted heat in the bathroom (SuperSlide models)

Wooden bedroom doors (select models)

Denver Mattress pillowtop mattress

Main bed struts

300-lb. rated bunks with Denver Mattress bunk mats

(600-lb. rating on double bunks) (select models)

Bunk privacy curtains (select models)

Vented bunk windows (select models

#### **CUSTOMER VALUE PACKAGE (MANDATORY)**

Power tongue jack

30-lb. propane bottles with cover (2)

Outside shower

Under-mounted spare tire

13,500-BTU air conditioner

8 cu. ft. refrigerator (18 cu. ft. residential fridge in 36BHDS)

6-gal. gas/electric DSI water heater (10-gal. in 36BHDS)

Cable/satellite TV hookup

Digital TV antenna

Water heater bypass

Bathroom skylight

Bathroom power fan Tub surround

Bedspread

#### THERMAL PACKAGE

Insulated, heated and enclosed underbelly and 2-sided reflective foil insulation in main roof and slideout floors



#### THE ELITE PACKAGE

The all-new optional Elite Package features first-time Jay Flight upgrades, like the MOR/ryde CRE/3000 suspension, a SuperSlide model kitchen skylight and a premier kitchen faucet with pull-out sprayer. Raised-panel cabinet doors and hardwood drawer fronts in the kitchen complete the upgrade.

#### **ELITE PACKAGE**

MOR/ryde CRE/3000 suspension

Large entry door grab handle

LED light on power awning

Black tank flush

80-gal. capacity fresh water tanks

Rear ladder

Sink covers

Skylight in kitchen

Hardwood drawer fronts throughout

Raised-panel upper kitchen cabinet doors

Refrigerator insert (n/a 36BHDS)

Upgraded faucet with pull-out sprayer

Porcelain stool with foot flush

Elite Package with hide-a-bed and living room ceiling vent Customer Value Package with 15,000-BTU air conditioner

Fiberglass sidewalls with frameless windows

Cargo accessory receiver (select models)

Chil N' Stor outside baggage compartment

with 1.7 cu. ft. exterior refrigerator (select models)

Patio door (29RKS, 33RLDS, 34FKDS, 34RSBS)

Electric stabilizer jacks

Outside bumper-mount grill

Roof ladder

28" LED HDTV (select models)

32" LED HDTV (select models; mandatory on 31RLDS)

40" LED HDTV (mandatory on 32RLDS, 33RLDS,

34FKDS, 34RSBS; optional on 38FDDS)

Hide-a-bed sofa with Denver Sleep System (most models)

Free-standing table with 4 chairs (select models)

Dinette with folding bunk (32IBTS)

Linoleum in living area (select models)

50-amp service (select models)

2nd air conditioner in bedroom (select models)

King bed (34FKDS, 34RSBS)

Queen bed with bunk (19RD)

Outside kitchen (31QBDS)

#### JAY FLIGHT INTERIOR DÉCORS

#### **PLATINUM**



#### **FAWN**



#### COFFEE



#### **CASHEW**



### WE START WITH ONE OF THE INDUSTRY'S

Jayco builds on custom-sized frames, designed specifically for each floorplan. Other manufacturers use stock frames, stretching and welding the frame to fit.

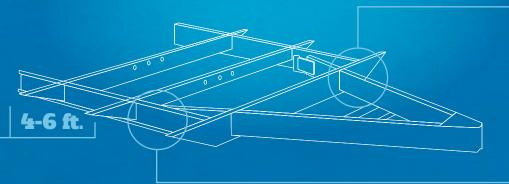
**Full-width outriggers:** We build on full-width outriggers that are spaced 4-6 feet apart (vs. 8 ft.) to better support the weight of the wall.



## WALL CONSTRUCTION hand-tucked insulation

- Jayco hand tucks and glues its fiberglass insulation to increase the insulation value near the 2" x 2" wooden studs. Competitors use a blanket-insulation technique.
- An optional fiberglass package combines smooth fiberglass with Jay Flight's 2" x 2" wooden studs, lauan and fiberglass insulation. The front and rear walls are vacuum bonded for added durability, while the sidewalls are pinch rolled, creating an affordable package.

# strongest foundations



Integrated A-frame: The A-frame runs through the main frame, preventing the hitch from buckling like competing tack-welded frames

I-Class cambered structural-steel I-beams: Jayco uses a unique molded, one-piece design to prevent the unit from twisting; competing three-piece I-beams can warp over time at the welded seams.

#### - so that we can build the industry's most reliable RV



# FLOOR CONSTRUCTION holds up to the elements

- Constructed on 5/8" tongue-and-groove plywood on 2" x 3" wooden floor joists and wrapped with a protective moisture barrier, Jay Flight is built to keep the elements out.
- Galvanized-steel wheel wells, not found on competing models, reduce heat loss and prevent damage in case of a blown tire.

#### JAYCO'S ROOF **VS** OTHER ROOFS





4,500 LBS. ON A JAYCO ROOF VS. OTHER ROOFS

# THE MAGNUM TRUSS ROOF SYSTEM **50 percent stronger**

In a side-by-side comparison test, Jayco's exclusive Magnum Truss Roof System withstood 4,500 lbs. — 50 percent more than other roofs. The difference?

- Jayco uses 4 1/2" crowned wood trusses, solid-wood studs and oversized nail plates to maximize the roof's load capacity.
- Then, we screw down 3/8" plywood decking at every seam, a process that is more durable than stapled construction.
- Finally, our one-piece, sidewall-wrapped DiFlex II material provides the ultimate in leak protection.

TO LEARN MORE ABOUT THE MAGNUM TRUSS ROOF SYSTEM AND TO SEE A SIDE-BY-SIDE ROOF COMPARISON VIDEO, SCAN HERE.



# FAMILY **FULL**starts with peace of mind

At Jayco, we build our RVs to handle every adventure, then we back our products with an industry-leading 2-year limited warranty. You won't find a better warranty in the business because the only strings we attach are those that deliver the ultimate in reliability. That's the Jayco difference. So go explore. We have the warranty that will follow you anywhere.

\*For a copy of our 2-year limited warranty with full terms and conditions, please contact your local Jayco deale

# FREE Roadside Assistance

Travel worry-free with Jayco's Customer First Roadside Assistance program, yours at no cost during the first year of ownership. This program is offered through Coach-Net, the country's largest RV emergency road service, and gives you immediate access to assistance.

# **CCO**advantage\*

## Jayco's long-term commitment to generations of family fun



Scan this QR code with your smartphone to watch a video about our efforts and the impact we're making on our planet.

ecoadvantage.jayco.com

#### The fun starts with your local Jayco dealer

Your local dealer

From giving advice to selling and servicing products, we consider our loyal dealers the glue in our family bond. Establishing a solid relationship with your local Jayco dealer is a key component in the enjoyment of your new Jayco. By purchasing from a local dealer, you will have a convenient location for sales, parts and service support. We hope you consider them a part of your camping family.

#### **Follow Jayco**







Jayco, Inc., P.O. Box 460, Middlebury, IN 46540, www.jayco.com © RULL See dealer for further information and prices. All information in this brochure is the latest available at the time of publication approval. Jayco reserves the right to make changes and to discontinue models without notice or obligation. Photos in this brochure may show optional equipment and props for photography purposes. RVs built for sale in Canada may differ to conform to Canadian codes. ©2015 Jayco, Inc. 15-JFLT-PL 0315-10K Printed in U.S.A.