





MORE ROOM. MORE HEIGHT. MORE WATER. STILL TOWABLE.

For 2012, we're packing some heavy-hitting upgrades into our lightweight legends. New arched interior ceiling rafters give our Eagle Super Lite travel trailers an 84-inch ceiling height. Meanwhile, our travel trailers and fifth wheels boast a new front cap design. On the fifth wheel, it increases the bedroom space to accommodate 80-inch beds, residential-style nightstands (n/a bed slide models) and roomy wardrobes. Plus, for the family on the go, we offer at least 76 gallons of fresh water capacity. Big on amenities, easy on weight, Eagle Super Lite delivers more.

EAGLE SUPER LITETRAVELTRAILER

With multiple slideouts, spacious living areas, a private bedroom and bunk rooms (select models), you get all the perks of home in an easily towable package.

EAGLE SUPER LITE HT FW

Designed for today's smaller trucks, the Eagle Super Lite HT is lighter than comparable fifth wheels, while boasting convenient features, like a 26" LCD HDTV and full-body gray fiberglass exterior.

EAGLE SUPER LITE FIFTH WHEEL

The Eagle Super Lite fifth wheel features raised-panel cabinetry, expansive pass-through storage, name-brand appliances and a modern kitchen—all in a lightweight package.

SLEEPING CAPACITY | UP TO 10

EXTERIOR LENGTH | 29' 10"- 35' 7"

UNLOADED WEIGHT | 6,560-7,785

FLOORPLANS | 10

SLEEPING CAPACITY | UP TO 8

EXTERIOR LENGTH | 25' 8"- 31' 5"

UNLOADED WEIGHT | 5,875-6,830

FLOORPLANS | 4

SLEEPING CAPACITY | UP TO 10

EXTERIOR LENGTH | 30' 9"- 34' 2"

UNLOADED WEIGHT | 7,800-9,280

FLOORPLANS | 8

EAGLE SUPER LITE

SUPER TOWABLE





ROOM TO LIVE

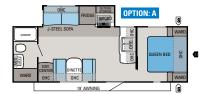
Not only is the Eagle Super Lite travel trailer considerably lighter than the competition, it also comes with more standard features and amenities, including a 32" LCD HDTV, J-Steel convertible sofa, magnet-friendly refrigerator and residential-style furniture. In fact, the living areas are so well-appointed, you'll forget you're camping.

FLOORPLANS



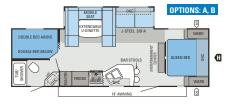
BATHROOM SINK

MICRO MICROWAVE OHC OVERHEAD CABINETS REFRIGERATOR FRIDGE WARD WARDROBE



SUPER LITETRAVELTRAILER | 257RBS

Ext. Length: TBD Ext. Height: TBD Unloaded Wt. (lbs.): TBD Sleeps: 4-6



SUPER LITETRAVELTRAILER | 284BHS

Ext. Length: TBD Ext. Height: TBD Unloaded Wt. (lbs.): TBD Sleeps: 6-9



SUPER LITETRAVELTRAILER | 304BHS

Ext. Length: 33' 5" Ext. Height: 138" Unloaded Wt. (lbs.): 7,785 Sleeps: 5-10



SUPER LITETRAVELTRAILER | 314BDS

Ext. Length: 35' 7" Ext. Height: 138" Unloaded Wt. (lbs.): 7,785 Sleeps: 7-10



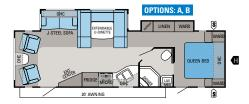
SUPER LITETRAVELTRAILER | 324BTS

Ext. Length: TBD Ext. Height: TBD Unloaded Wt. (lbs.): TBD Sleeps: 9-12



SUPER LITETRAVELTRAILER | 266RKS

Ext. Length: 29' 10" Ext. Height: 138" Unloaded Wt. (lbs.): 6,560 Sleeps: 4-6



SUPER LITETRAVELTRAILER | 298RLDS

Ext. Length: 34' Ext. Height: 138" Unloaded Wt. (lbs.): 7,430 Sleeps: 3-6



SUPER LITETRAVELTRAILER | 308RETS

Ext. Length: TBD Ext. Height: TBD Unloaded Wt. (lbs.): TBD Sleeps: 3-8



SUPER LITETRAVELTRAILER | 316RKDS

Ext. Length: TBD Ext. Height: TBD Unloaded Wt. (lbs.): TBD Sleeps: 3-6



SUPER LITETRAVELTRAILER | 328RLTS

Ext. Length: TBD Ext. Height: TBD Unloaded Wt. (lbs.): TBD Sleeps: 3-8





















AGLE SUPER LITE | FIFTH WHEELS



TOTAL PACKAGE

EAGLE SUPER LITE HT FIFTH WHEEL EAGLE SUPER LITE FIFTH WHEEL

The Eagle Super Lite fifth wheels feature everything you love about its larger counterpart, but in a much lighter package. Whether you choose the HT or our economical Super Lite, you'll find you won't have to sacrifice space or amenities for towability.

OPTIONS





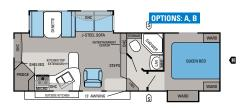
SUPER LITE HT FIFTH WHEEL | 23.5RBS

Ext. Length: 25' 8" Ext. Height: 144" Unloaded Wt. (lbs.): 5,875 Sleeps: 4-6



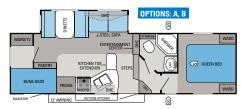
SUPER LITE HT FIFTH WHEEL | 26.5RLS

Ext. Length: 29' 7" Ext. Height: 147" Unloaded Wt. (lbs.): 6,695 Sleeps: 5



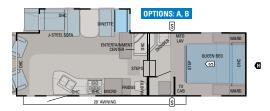
SUPER LITE HT FIFTH WHEEL | 26.5RKS

Ext. Length: 29' 11" Ext. Height: 145" Unloaded Wt. (lbs.): 6,705 Sleeps: 6



SUPER LITE HT FIFTH WHEEL | 27.5BHS

Ext. Length: 31' 5" Ext. Height: 145" Unloaded Wt. (lbs.): 6,830 Sleeps: 8



SUPER LITE FIFTH WHEEL | 28.5RLS

Ext. Length: **30' 9"** Ext. Height: **151"** Unloaded Wt. (lbs.): **7,650** Sleeps: **6**



SUPER LITE FIFTH WHEEL | 30.5BHLT

Ext. Length: 34' 9" Ext. Height: 153" Unloaded Wt. (lbs.): 9,135 Sleeps: 9



SUPER LITE FIFTH WHEEL | 31.5FBHS

Ext. Length: **34' 1"** Ext. Height: **152"** Unloaded Wt. (lbs.): **8,445** Sleeps: **10**



SUPER LITE FIFTH WHEEL | 31.5RLTS

Ext. Length: 33' 10" Ext. Height: 157" Unloaded Wt. (lbs.): 9,130 Sleeps: 4



SUPER LITE FIFTH WHEEL | 29.5RKS

Ext. Length: 31' 9" Ext. Height: 150" Unloaded Wt. (lbs.): 7,865 Sleeps: 6



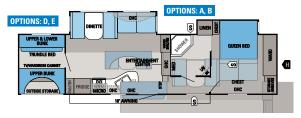
SUPER LITE FIFTH WHEEL | 30.5RLS

Ext. Length: 33' 2" Ext. Height: 152" Unloaded Wt. (lbs.): 8,170 Sleeps: 6



SUPER LITE FIFTH WHEEL | 31.5RLDS

Ext. Length: 34' 2" Ext. Height: 156" Unloaded Wt. (lbs.): 8,725 Sleeps: 6



SUPER LITE FIFTH WHEEL | 33.5QBDS

Ext. Length: TBD Ext. Height: TBD Unloaded Wt. (lbs.): TBD Sleeps: 5-10

EAGLE SUPER LITE STANDARDS AND OPTIONS

STANDARD INTERIOR EQUIPMENT

6 cu. ft. Norcold refrigerator

- 26" LCD HDTV (select models)
- 32" LCD HDTV (select models)
- 76-plus gallons of fresh water capacity (select models)
- 80" beds (select models)
 312-coil innerspring mattress
 A/C Chillgrille
- Arched interior ceiling rafters for 84" headroom (select models)
- Ball bearing drawer guides, 50-lb. capacity with full-drawer extension

 Cable and satellite TV prepped

Crank-up HDTV antenna with signal booster Diamondflor vinyl flooring

Deep storage drawers under booth dinette, accessible by doors/drawers

- Tream Dinette table mechanism (select models)
 - Fully accessible storage under main bed Glass shower door
- Magnet-friendly refrigerator front

 Oversized 21" oven (select models)
- Pleated night shades
 Porcelain toilet with foot flush
- Pre-drilled and screwed cabinet construction
 Raised-panel cabinet doors throughout
- Reflective (R-15) foil insulation in slideout floors under carpet

Residential soft goods designed and made by Jayco

Residential-sized kitchen sink with dual covers

Swivel rocker(s) (select models)

STANDARD EXTERIOR EQUIPMENT

30-amp power cord (select models)
30" x 72" radius-cornered main entry door
50-amp power cord (select models)

- Aerodynamic front cap
- Big Easy entrance step with 10" deep treads
 Battery disconnect (select models)
- Black tank sprayer
 - E-Z Lube axles
- Foldable, exterior grab handle
 Frame prepped for bike rack/cargo tray
 (select models)
- Heated and enclosed fresh water tank and holding tanks

High-output marine grade exterior speakers (2)

- I-Class cambered structural steel l-beam frame
- TI slideout seals
- MOR/ryde CRE 3000 axle equalizer (select models)

Outdoor media center (select models)
Prep for outside grill

- Radial tires
- Rain guttering, molded with extended drip spouts
- Reflective foil insulation in slideout floors and roof (R-15) (select models)
- Safety step light
 Seamless one-piece rubber roof
 Security light, door side
 Spare tire with carrier (select models)

Stabilizer jacks
Tinted safety-glass windows

TuffShell vacuum-bonded laminated sidewalls, slideouts and back wall Water system winterization kit

OPTIONS

2nd A/C (select models)

8 cu. ft. Norcold refrigerator (n/a with Deluxe Package)

Aluminum rims (select models)

Bedroom carpet (select models)

Bike rack/cargo tray system (select models)

Customer Value Package

Customer Value Package with 15.000-BTU A/C

Deluxe Package (select models)

Deluxe rackaye (select illoue)

Electric stabilizer jacks

Electric tongue jack (select models)

Fireplace (select models)

Free-standing table with 4 chairs

(select models)

Glacier Package (extra layer of R-7 insulation in roof, R-15 foil in main floor)

Hide-a-bed in lieu of 2 chairs (select models)

Hide-a-bed with air mattress

Keyless entry (select models)

Ledgestone fireplace (select models)

Linoleum in living area (select models)

MOR/ryde pin box (select models)

Outside kitchen (select models)

Portable, outside gas grill

Reese Revolution pin box (select models)

Roof ladder

Satellite kit

Solid-surface kitchen countertops

(select models)

Spare tire with carrier (HT)

Thermal pane tinted safety-glass windows

Trundle bed (select models)

Water purification system

CUSTOMER VALUE PACKAGE (MANDATORY)

6-gal. gas/electric DSI auto-ignition water heater (select models)

30-lb. propane gas bottles

13,500-BTU A/C with wall thermostat with

louvered directional ceiling vents
Bathroom power vent (select models)

Bath skylight (select models)

Carefree Travel'r 12V electric awning

Microwave oven with carousel

Multi-Media Premium Sound System

AM/FM/CD/DVD stereo with MP3 input jack

Outside shower (select models)

Oversized 21" oven (select models)

Quilted bedspread (select models)

Sink covers (2) (select models)
Tub surround

Water heater bypass (select models)

DELUXE PACKAGE (SELECT MODELS)

8 cu. ft. Norcold refrigerator

16" aluminum rims

Solid-surface kitchen countertops

Solid-surface knichen countertops
Solid-surface sink covers (2)

Stonecast double-bowl kitchen sink



FOR A COMPLETE LIST OF STANDARDS AND OPTIONS, SCAN HERE WITH YOUR SMARTPHONE OR VISIT JAYCO COM

SPECIFICATIONS FRESH WATER EXT. GROSS HEIGHT UNLOADED DRY VEHICLE CARGO CAPACITY GRAY TOILET/BLACK EXT. (WITH OPT **VEHICLE** HITCH WEIGHT CARRYING (GAL.) WASTEWATER WASTEWATER EXT. EXT. HEIGHT **BEDROOM** INT. WEIGHT WEIGHT RATING CAPACITY (WITH WATER CAPACITY CAPACITY FLOORPLAN LENGTH HEATER) (GAL.) WIDTH (WITH A/C) A/C) HEIGHT (LBS.) (LBS.) (LBS.) (LBS.) (GAL.) TBD SUPER LITE 257RBS TBD TRAVEL 266RKS 29' 10 84" 6.560 920 8,400 1,840 65 32.5 TRAILER 284BHS TRD TRD TBD TBD TRD TBD TBD TRD TBD TRD TBD 298RLDS 34' 0" 9,250 1,820 32.5 138" 84" 7.430 1.070 82 32.5 96" 304BHS 2.095 33' 5 96 138 84' 6.905 9.000 82 32.5 32.5 920 TBD TBD TBD 308RETS TBD TBD **TBD** TBD TBD TBD TBD TBD 314BDS 35' 7 96' 138 84" 7,785 1,005 9.750 2.050 82 32 5 325 316RKDS TBD **324BTS** TBD 328RLTS TBD **TBD TBD** TBD **TBD** TBD **TBD** TBD TBD TBD **TBD** SUPER LITE 23.5RBS 25' 8' 78' 4.075 96 144 5.875 1.055 9.950 48 65 32.5 HT FIFTH 26.5RKS 29' 11' 96" 145 78" 1,365 9.950 3,245 48 32.5 6,705 65 WHFFI 26.5RLS 29' 7" 96' 147 78' 6.695 1,375 9.950 3.255 48 65 32 5 27.5BHS 96' 145" 78" 6,830 1,330 9,950 3,120 48 65 32.5 SUPER LITE 28.5RLS 30' 9 96 151 77 7,800 1.755 10,200 2.550 92 65 32 5 FIFTH WHEEL 29.5RKS 31' 9" 72" 8,000 1,710 10,700 2,835 65 32.5 96' 150 92 30.5BHLT 34' 9' 96 153 153" 72' 9,205 1,820 11,700 2,565 92 65 32.5 30.5RLS 33' 2" 96' 152 72" 8,285 1,875 11,200 3,030 86 65 32.5 31.5FBHS 34' 1 96 152 67 8.605 1.700 11.200 2.755 86 65 32.5 34' 2" 156" 72" 96" 156" 2.975 31.5RLDS 8.905 2,185 11,700 82 65 32.5 157 9 280 11,900 31 5RLTS 33' 10 96 157 72' 2 170 2 770 82 65 32 5 33 50BDS TRD TRD TRD TRD TRD TBD TRD 32 5

INTERIOR DÉCOR CHOICES

AMBER BROWNSTONE









COCOA



WOOD

JAYCO CONSTRUCTION

At Jayco, we've built a reputation for superior construction and craftsmanship. We always use top-quality materials and innovative manufacturing techniques—down to the smallest detail. The result? Unmatched resale value and peace of mind in an RV that's built to handle whatever the road throws at it, while outlasting everything but your memories.



All Jayco products are green certified.
Eagle received a gold rating through use of sustainable materials, environmentally friendly production methods and reduction of waste.



OLD WORLD CRAFTSMANSHIP

Jayco's dedicated production team includes Amish craftsmen who build with well-honed woodworking techniques passed down for generations.



INDEPENDENT SUSPENSION

Replacing typical steel equalizers, Eagle's MOR/ryde suspension system uses rubber springs to reduce vibration and isolate road shock, helping reduce wear-and-tear (n/a HT).



WALL CONSTRUCTION

- 1 Vacuum-bonded sidewalls, slideouts and back wall: Involves 15-18 minutes of 144 tons of pressure to ensure a stronger bond
- 2 Smooth fiberglass exterior: Withstands use and travel—and Mother Nature, too
- 3 Welded aluminum frames: Lighter than wood, increases Eagle Super Lite's towability

FLOOR CONSTRUCTION

- 4 A solid foundation: Laminated with welded tubular aluminum frame and 3/8" Weyerhaeuser decking with a total R-value of 10 (HT)
- 5 Durable construction: 5/8" tongue and groove plywood with 2"x 3" floor joists on 16" centers with a total R-value of 10 (SL TT and SL FW)
- 6 Enclosed and heated underbelly: Increases unit's aerodynamics while protecting undercarriage

ROOF CONSTRUCTION

- 7 Seamless rubber roof: Features one-piece construction, ensuring better leak protection
- 8 Fully walkable with 3/8" decking: Provides full support against the elements
- 9 Standard reflective foil insulation: Maintains interior temperatures for a total R-value of 22 (n/a HT)

FEATURES

- 10 Dexter Nev-R-Adjust brakes: Adjusts continuously in forward motion, getting half the stopping distance compared to other brakes
- 11 WaterWorks system: Boasts at least 76 gallons of fresh water and Pex water lines, built to weather the elements (n/a HT)



YOU WANT YOUR RV TO LAST A LONG TIME.

That's why we offer our exclusive 2-year Co-Pilot Warranty, the most comprehensive warranty program in the industry. Every Jayco RV undergoes rigorous quality control testing before it leaves the factory, so you can be confident your new Jayco will continue to provide the ultimate in liveability and reliability for years to come.

For a copy of our 2-year limited warranty with full terms and conditions, ask your local Jayco dealer.

ROADSIDE ASSISTANCE

Travel worry-free with Jayco's Customer First Roadside Assistance program, yours at no cost during your first year of ownership. This program is offered through National Motor Club, the largest RV emergency road service in the country, and gives you immediate access to dependable roadside assistance and support services with a simple phone call.



TO LEARN MORE ABOUT
OUR QUALITY CONTROL
TESTING, SCAN HERE WITH
YOUR SMARTPHONE.





MORE STANDARD FEATURES

We pack more standard features into our RVs than anyone else. Even better, they're features we know you'll want, designed to make your RV more home-like, comfortable and convenient. Because at Jayco, it's always been about liveability.

BRAND-NAME COMPONENTS

We like living up to the name we've built for ourselves. That's why we only use dependable components in our RVs, made by companies that value their reputation as much as we do ours.

M LESS MAINTENANCE

Our top-quality materials and production techniques let you spend more time enjoying your new RV and less time maintaining it.

BETTER AVERAGE RESALE VALUE

In the last three years, Jayco owners have been banking on their investments. According to the NADA, Jayco's average resale value was 4.81% higher than the competition, giving Jayco the top resale value in the RV industry.

With Jayco, you get more amenities, more liveable, home-like features and superior construction for less maintenance and greater resale value. Simply put, you won't find another RV packed with more TRUE VALUE.







VALUABLE AMENITIES

With standard features, like **A** | a surplus of storage—inside and out—**B** | Amish-crafted hardwood cabinetry and **C** | the Eagle Super Lite HT's grey-colored fiberglass exterior, you'll load up on True Value with Jayco.

ENTERTAINMENT AND ESSENTIALS

Eagle Super Lite offers up top-notch features, like **A** | an indoor 26" or 32" LCD HDTV with 180-degree viewing angle, **B** | a magnet-friendly, residential-style Norcold refrigerator and **C** | an easy push-button Carefree awning.











PUTTING THE FOCUS ON CAMPING

At Jayco, we don't want you fretting over your RV—today or years from now. So first, we make sure your RV is easy to use with amenities, like the Eagle Super Lite's all-new **A** | black tank flush. Then, we make sure your Jayco will stay in top shape by using only the highest-quality materials, like **B** | durable pre-drilled and screwed cabinet construction.





HOLDING ITS VALUE

Years down the road, the Eagle will still be a RVer's dream. Complete with **A** | full-extension ball bearing drawer guides, **B** | an impressive 90-degree turning radius with our optional Reese Revolution pin box (select truck bed lengths) and **C** | an optional outside kitchen (select models), Eagle Super Lite is packed with amenities that make it appealing years from now.



A TRADITION OF LIVEABILITY

THE JAYCO STORY BEGAN IN 1968 when Jayco founder Lloyd Bontrager created an innovative, easy-to-use lifter system that led to a better fold-down camper. Loaded with more comforts and conveniences, Lloyd believed his camper would bring people closer together because it was more liveable. A devoted family man, Lloyd's passion extended to his business as well. In fact, our company's success stems from his insistence on treating everyone at Jayco as family — from our factory to our front office, our salespeople to our suppliers, and our customers to our community.

BLENDING OLD WORLD AMISH CRAFTSMANSHIP WITH INNOVATIVE TECHNOLOGY, Jayco is the nation's largest family-owned and operated RV manufacturer today. And while our product line has grown considerably over the years, every unit we build is still guided by Lloyd's vision and a humble desire to help make it easier for families to explore together and relax together. It's what separates us from other RV manufacturers. And it's what continues to make Jayco America's Most Liveable RVs.





AMERICA'S MOST LIVEABLE RVS.



Jayco proudly sponsors Tread Lightly!, a nonprofit organization whose mission is to empower generations to enjoy the outdoors responsibly through education and restoration.

Unloaded Vehicle Weight (UVW): Sometimes referred to as "Dry Weight," UVW means the typical weight of this trailer as built at the factory. The UVW, as used in product literature and other promotional materials, does not include cargo, fresh water, propane, options or dealer-installed accessories.

Gross Vehicle Weight Rating (GVWR): GVWR means the maximum permissible weight of the trailer, including the UVW plus passengers, personal items, all cargo, fluids, options, and dealer-installed accessories. The GVWR is equal to or greater than the sum of the UVW and the CCC.



From RV insurance to extended warranties, JayPlus has it covered. Ask your Jayco dealer about our exclusive JayPlus program today.

Cargo Carrying Capacity (CCC): CCC means the maximum weight of all passengers, personal items, food, fresh water, propane, tools, other cargo and dealer-installed accessories that can be carried by the trailer. CCC is equal to or less than GWR minus UW. The addition of options will decrease the CCC.

Hitch Weight (HW): The hitch weight, as used in product literature and other promotional materials, does not include cargo, fresh water, propane gas, options or dealer-installed accessories. The addition of these types of items will either add to or subtract from the stated hitch weight



As a Jayco owner, you can be part of the Jayco Jafari International Travel Club. Ask your dealer about the Jafari "flight" in your area, write Jayco or visit our website.

It is important for your safety and enjoyment that your tow vehicle be adequately sized and equipped to tow and handle the GWR of the RV you select. Review weights and rating of your tow vehicle and consult a competent advisor for questions or advice. Whether you are new to RVing or a veteran, get a feel for the performance of your tow vehicle before heading out on the roadways. When you tow an RV, you must trive differently than when you drive a single vehicle. Practice hooking up, driving, backing up and braking in a safe environment or seek out professional instruction. Jayoo affixes a weight label to each RV which lists weight information for that vehicle. See specifications chart inside.

Jayco, Inc., P.O. Box 460, Middlebury, IN 46540, www.jayco.com @ 💵