







The family-friendly, 300BHS is a spacious, dual slide model that features both a private bedroom and separate bunk house with accommodations for up to ten. It's the perfect lightweight trailer for vacation travelers who want more space.



and 300BHS models.



The **239RBS** is the perfect couples travel trailer, with a queen walk around bed, spacious kitchen, ample counter space, plenty of storage and a large stand up shower with glass door. **239RBS** offers the advantages of a larger model, without added size and weight. Shown in Cinnamon Stone décor.



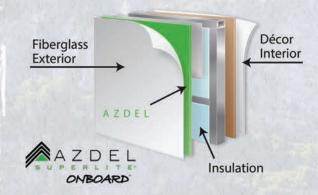






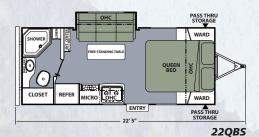


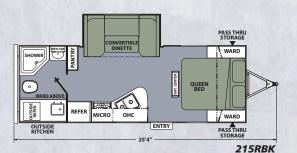
APEX is TRA gold level rated. As a certified green RV, APEX utilizes effective production techniques in combination with healthy materials, plus efficient usage of energy and water to produce a high quality RV with less environmental impact.

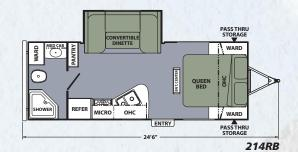


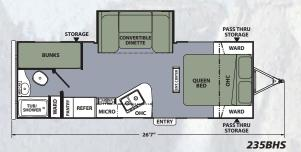
AZDEL vacuum bonded composite panels are 50% lighter than wood, increase insulation value, and won't rot mold or sustain water damage.

# 7-1/2 ft. Models

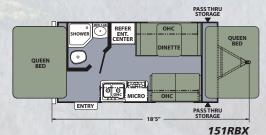


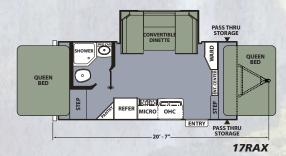






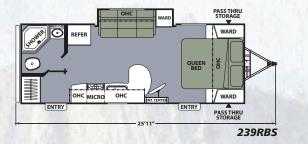
# **Apex Expandables**

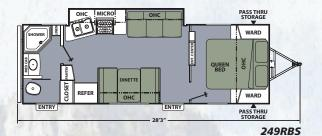


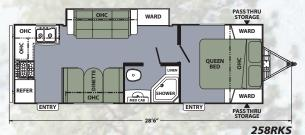


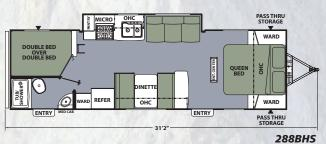
																	THE RESERVE OF
APEX	EXPANDABLES		7.5' WIDE MODELS				8' WIDE MODELS					8' WIDE DEEP SLIDES					
	151RBX	17RAX	22QBS	214RB	215RBK	235BHS	239RBS	249RBS	258RKS	288BHS	298BHS	300BHS	250RLS	259BHSS	269RBSS	<b>276BHSS</b>	279RLSS
Base Weight	2980	3830	3608	4111	4325	4277	4180	4730	4871	4842	5290	5980	5020	5180	5490	5660	5300
Hitch Weight	399	410	478	461	446	542	490	480	675	585	630	680	550	680	624	740	620
Carrying Capacity	831	2170	2392	1889	2175	2223	2320	2270	1629	2158	2190	1620	1788	2320	2110	1940	2300
GVWR	3890	6000	6000	6000	6500	6500	6500	7000	6500	7000	7500	7600	7500	7500	7600	7600	7600
Ext. Length	18'5"	20′7″	22′5″	24'6"	25'4"	26′7″	25′11″	28'3"	28'6"	31'2"	32'10"	34'3"	29'5"	28′	29'10"	30'11"	31′
Ext. Height w/14" AC	10'2"	10'2"	10'2"	10'2"	10'2"	10'2"	10'2"	10'2"	10'2"	10'2"	10'2"	10'4"	10'8"	10'8"	10'8"	10'8"	10'8"
Fresh Water	30 GAL	30 GAL	30 GAL	30 GAL	30 GAL	30 GAL	50 GAL	50 GAL	50 GAL	50 GAL	50 GAL	50 GAL	50 GAL	50 GAL	50 GAL	50 GAL	50 GAL
Gray Water	30 GAL	30 GAL	30 GAL	30 GAL	30 GAL	30 GAL	35 GAL	35 GAL	35 GAL	35 GAL	35 GAL	35 GAL	35 GAL	35 GAL	35 GAL	70 GAL	35 GAL
Waste Water	30 GAL	30 GAL	30 GAL	30 GAL	30 GAL	30 GAL	35 GAL	35 GAL	35 GAL	35 GAL	35 GAL	35 GAL	35 GAL	35 GAL	35 GAL	35 GAL	35 GAL

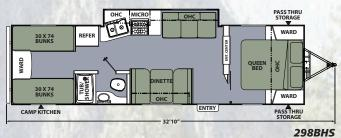
# 8 ft. Models

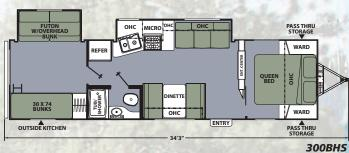


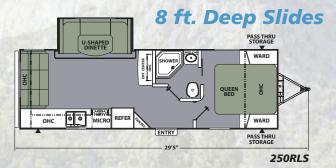


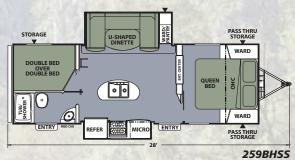


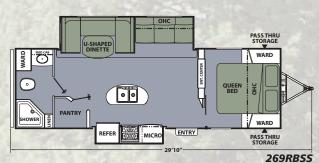


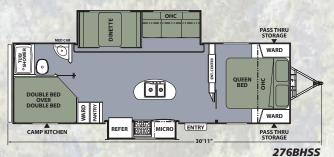


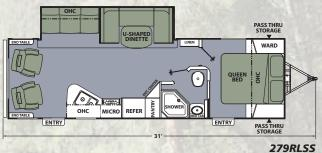
















# Standard Features

## INTERIOR AND DÉCOR

- ▲ Glazed Grace Cherry cabinetry
- ▲ Overhead bedroom cabinets
- ▲ Sealed edge countertops
- ▲ Congoleum Grand Canyon flooring
- ▲ Mini-blinds throughout
- ▲ Pedestal dinette table
- ▲ Large oversized booth -U-shaped dinette
- ▲ 68" Residential sofa (Most models)
- ▲ Energy efficient LED interior lighting
- ▲ Hardwood mortise & tenon cabinet door frames
- ▲ Stile & rail cabinet front construction
- ▲ LP leak alarm
- ▲ Fire extinguisher
- ▲ Smoke alarm
- Carbon monoxide detector

# **ELECTRICAL/HEATING/AC**

- ▲ Furnace forced air/ducts per floorplan
- ▲ 55 Amp power center (35 Amp on 151RBX)
- ▲ Outside receptacle GFI
- ▲ Patio light
- ▲ TV antenna with cable TV hookups
- ▲ AM/FM/CD player

- ▲ 2 Outside speakers
- ▲ Ducted air conditioner 239RBS & above ▲ Rubber roof
- ▲ Detachable power cord

### GALLEY

- ▲ Microwave
- ▲ 3-Burner cooktop with oven
- ▲ Double door refrigerator (N/A 151RBX)
- ▲ Power/lighted range hood
- ▲ Brushed nickel hardware
- ▲ Stonecast double bowl sink

### BATH AND WATER

- ▲ Power bath vent
- ▲ 6 Gal. Gas/Elec. DSI hot water heater
- ▲ Water heater bypass valve
- ▲ Demand water pump
- ▲ Medicine cabinet
- ▲ Below floor low point drains
- ▲ Foot flush toilet
- ▲ Tub surround
- ▲ Glass shower door 34" neo-angle showers

### SLEEPING

- ▲ Reversible plush comforter (Select models)
- ▲ Evergreen sleep mattress
- ▲ Bunk shelves double over double

### **EXTERIOR/CONSTRUCTION**

- ▲ 13.5 Roof A/C
- ▲ Power awning (N/A 151RBX)
- ▲ Spare tire kit with spare tire
- ▲ 4 Stabilizer jacks
- ▲ LP port

- ▲ Double 20# LP tanks
- ▲ Fully laminated aluminum framed radius rubber roof – R-11 (7-1/2' Wides)
- ▲ Fully laminated aluminum framed radius rubber roof – R-14 (8' Wides)
- ▲ Vacuum bond Azdel/fiberglass sidewalls (Additional R-2)
- ▲ Laminated aluminum framed fully insulated sidewalls - R-9
- ▲ Laminated aluminum framed floor - R-11
- ▲ Gutter rail
- ▲ Dead bolt lock
- ▲ Tinted safety glass radius windows
- ▲ Radius entrance door
- ▲ Radius thumb latch baggage doors
- ▲ I-beam chassis construction
- ▲ Corrosion resistant powder coated frame
- ▲ Dual battery tray
- ▲ Heated/enclosed holding tanks (8' Wide models only)
- ▲ Break away switch
- ▲ Schwintek slide room system (N/A Deep slides)
- ▲ Lighted pass-thru storage
- ▲ Double entry step
- ▲ EZ lube axles
- ▲ Nitro filled radial tires
- ▲ Gray exterior fiberglass
- ▲ Exterior door side cable hook-up
- ▲ Aluminum rims

# Optional Features

# **▲ APEX ELITE PACKAGE** (MANDATORY ON 8' WIDES)

- Hard valances with side curtains
- Night shades
- Dual sink cover
- AM/FM/CD/DVD stereo
- 24" LED TV (7-1/2' Wides)
- 32" LED TV (8' Wides with entertainment center)
- Access doors under dinette
- Ground effects (Metal skirting & ABS fender skirts - N/A 151RBX)
- Slam latch doors at pass thru (Most models)
- Black tank flush
- Magnetic door catches
- Stone guard
- Hot/cold outside shower
- Bottle covers
- Apex fleece blanket Sofa models

## **▲ SUMMIT PACKAGE\***

- Painted fiberglass front cap with LED lighting
- Blue awning LED rope lighting
- Power tonque iack with light
- Swing-away assist handle at main entry
- Black metal refrigerator panels
- Hi-rise kitchen faucet with pull-out sprayer
- \*\*The Apex Elite Package is required with the Summit Package.

# ADDITIONAL OPTIONS

- ▲ Frameless dark tint windows
- ▲ 15.000 BTU roof air conditioner
- ▲ Tri-fold Destination Hide-a-Bed sofa

# Standard Features

## INTERIOR AND DÉCOR

- ▲ Glazed Grace Cherry cabinetry
- Overhead bedroom cabinets
- ▲ One-piece sealed edge countertops
- ▲ Congoleum Grand Canyon flooring
- ▲ Mini-blinds throughout
- ▲ Pedestal dinette table
- ▲ Large oversized booth/U-shaped dinette
- ▲ Hardwood mortise & tenon cabinet door frames
- ▲ Reversible plush comforter (Select models)
- ▲ Stile & rail cabinet front construction
- ▲ 2" Thick insulated floor
- ▲ LP leak alarm
- ▲ Fire extinguisher
- ▲ Smoke alarm
- ▲ Carbon monoxide detector

## ELECTRICAL/HEATING/AC

- ▲ Outside receptacle GFI
- A Patio light
- ▲ Detachable power cord

# GALLEY

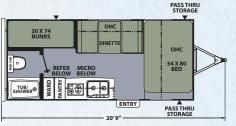
- ▲ Microwave
- ▲ Black appliances
- Brushed nickel hardware

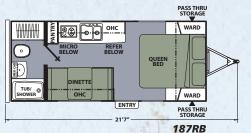
# BATH AND WATER

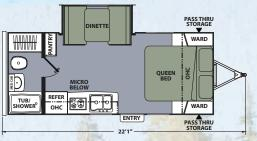
- A Power bath vent
- ▲ Water heater bypass valve
- ▲ Demand water pump
- ▲ Hand-crafted wood medicine cabinet A Below floor low point drains
- ▲ Foot flush toilet



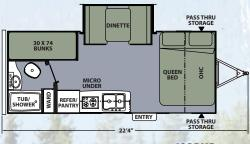
Apex Ultra-Light Travel Trailers are designed for towing by today's half-ton trucks and SUVs, with weights ranging between 3.000 and 6.000 lbs.







191RBS



185BH

193BHS

# EXTERIOR/CONSTRUCTION

- ▲ 20# LP tank
- Rubber roof
- ▲ Vacuum bond Azdel/fiberglass sidewalls (Additional R-2)
- ▲ Laminated aluminum framed fully insulated sidewalls R-9
- ▲ Gutter rail
- ▲ Dead bolt lock
- ▲ Tinted safety glass radius windows
- ▲ Radius entrance door with window
- ▲ Radius thumb latch baggage doors
- ▲ Corrosion resistant powder coated frame
- ▲ Dual battery tray
- ▲ Break away switch
- ▲ Stone guard
- ▲ Pass-thru storage
- ▲ Double entry step
- \_ Double citily
- ▲ EZ lube axles
- ▲ Nitro filled radial tires

# Optional Features

# ▲ NANO PACKAGE (MANDATORY)

- Vacuum bond Azdel fiberglass walls
- Vacuum bond laminated crowned roof/ceiling
- Aluma-cage construction
- Welded aluminum framed floor
- Schwintek slide room system
- Insulated floor with seamless decking
- High efficiency LED interior lighting
- 2 Outside speakers
- Stabilizer jacks (4)
- TV antenna with cable hookups
- DSI water heater
- Microwave
- -3.0 Cu. ft. 2-way refrigerator
- 2 burner cooktop
- AM/FM/CD Stereo
- Skylight in bath
- Evergreen sleep mattress
- Gray exterior fiberglass
- -LP port

### **▲ COMFORT PACKAGE**

- 13.5 BTU roof air conditioner
- 20,000 BTU direct vent furnace
- Manual awning

# ADDITIONAL OPTION

▲ Spare tire and carrier

2000 No. 100			
185BH	187RB	191RBS	193BHS
2604	2788	3089	3124
350	316	382	406
1175	875	1164	1229
3800	3800	4500	4600
20'9"	21′7″	22′1″	22'4"
90"	90"	90"	90"
9'6"	9'6"	9'6"	9'6"
30	30	30	30
30	30	30	30
30	30	30	30
	2604 350 1175 3800 20'9" 90" 9'6" 30	2604     2788       350     316       1175     875       3800     3800       20'9"     21'7"       90"     90"       9'6"     9'6"       30     30       30     30	2604     2788     3089       350     316     382       1175     875     1164       3800     3800     4500       20'9"     21'7"     22'1"       90"     90"     90"       9'6"     9'6"     9'6"       30     30     30       30     30     30

This storage friendly super-lightweight Nano **187RB** features a curved ceiling, abundant kitchen counter space, pantry, double bowl sink, walk-around bed, full length wardrobes, plus an additional bathroom wardrobe.









## **BIG BENEFITS FOR NEW OWNERS**

FREE One Year Membership – Coachmen Owners Association! Coachmen is proud to sponsor the largest manufacturer sponsored camping club in North America... Coachmen Owners' Association (COA). COA provides you a world of ways to enjoy your RV. This is FUN ON OVERDRIVE and provides: Free Trip

Routing, Exciting Tours & Rallies, Free Campground Directory, Local/State Club Activities, Easy RVing Magazine Free, Theme Park Discounts, Fuel Discounts, Free onebigplanet® Memberships with discounts at 180,000 merchants and Much More! Every new Coachmen RV buyer is eligible for a 1 Year FREE membership in the Coachmen Owners' Association. It all adds up to an easy ownership experience!



### TRAVEL EASY™ ROADSIDE ASSISTANCE

RVing is easier with Coachmen's Travel Easy™ Roadside Assistance provided FREE the first year of ownership to those who purchase a New Coachmen RV. Administered by Coach-Net, this service provides you with 24/7 operational, technical and emergency road service coverage. Also included is towing, fuel delivery, jump starts, lockout service, tire changes, mobile mechanic and unlimited technical assistance. Anywhere. Anytime. Travel Easy™ is the security of knowing that help is an easy phone call away.



423 N. Main Street ■ P.O. Box 30 Middlebury, IN 46540

To learn more about Coachmen RV and our products and see how Coachmen is making the easy life easier, visit www.coachmenrv.com



All information contained in this brochure is believed to be accurate at the time of publication. However, during the model year, it may be necessary to make revisions and Coachmen reserves the right to make all such changes without notice, including prices, colors, materials, equipment and specifications as well as the addition of new models and the discontinuance of models shown in this brochure. Therefore, please consult with your Coachmen dealer and confirm the existence of any materials, design or specifications that are material to your purchase decision.

©2014 Coachmen RV a Division of Forest River, Inc., A Berkshire Hathaway company. All Rights Reserved. 5/15



Forest River, Inc. encourages our customers to purchase their Forest River products from a local dealership whenever possible for the following reasons:

- Forest River, Inc. dealers are independently owned and operated businesses so priority service and scheduling is at their discretion and is often provided to customers that purchased their unit at that dealership.
- Purchasing locally allows customers to establish meaningful relationships with a dealer, enhancing the RV experience through assistance with product questions, user tips or RV regulations for your state or country, and much more!
- 3) Canadian customers must meet requirements to bring an RV purchased out of the country to their home. These requirements may involve additional inspections and certifications, taxes and fees. Your local Canadian Dealer is a professional at meeting these requirements.
- 4) Scheduling timely warranty repairs and adjustments through a local dealership provides far greater flexibility and convenience to you, the customer!

It is the goal of Forest River, Inc. that all of our RV owners fully enjoy the RV experience and that customer satisfaction meets or exceeds their expectations!



### Learn More

Scan this barcode using a QR Reader on your smart phone to learn more about Forest River.



A Berkshire Hathaway company.

Your Apex Dealer